



YZF-R1 (5VY7) EUROPE, SOUTH AFRICA



1D5VY-300E1

2D5VY-300E1



YZF-R1 PARTS CATALOGUE PARTS CATALOGUE ©2004 by Yamaha Motor Co., Ltd. 1st edition, October 2004 All rights reserved. Any reprinting or unauthorized use without the written permission of Yamaha Motor Co., Ltd. is expressly prohibited. Printed in Japan.





YZF-R1



FOREWORD

This Parts Catalogue is related to the parts for the model(s) on the cover page. When you are ordering replacement parts, please refer to this Parts Catalogue and quote both part numbers and part names correctly.

1. Modifications or additions which have been made after the issue of the Parts Catalogue will be announced in the Parts News.

It is advisable that you make the necessary corrections to the Parts Catalogue according to the Parts News.

2. Abbreviations

The following abbreviations are used in this Parts Catalogue.

"UR" Use specified parts number. "UN" Use as many as needed. "AP" Alternate Parts "LM" Locally Made (Parts need to be ordered locally) "F#" Frame No. (Applicable machine No.) "O/S" Over Size

3. The number of components for assembly

- Parts, which are to be supplied in an assembly, are listed with a dot (.) in front of the part name as shown below.
- The numeral appearing to the right of each component part indicates the quantity of parts for each assembly unit.

PART NO.	DESCRIPTION	Q'TY REMARKS
2F5-83310-60	FRONT FLASHER LIGHT ASSY	2
115-83311-60	.BULB (6V–18W)	1

4. Applicable colours of graphics are represented in the "REMARKS" as shown below.

PART NO.	DESCRIPTION	Q'TY	REMARKS
2N4-24110-00-X5	FUEL TANK COMP.	2	MXR
3J1–24240–10	.GRAPHIC, FUEL TANK	1	FOR MXR

5. Note that the illustrations for reference in finding parts numbers are not to be used for assembling. When assembling, please use the applicable service manual.

6. The asterisk (*) before a reference number indicates modified items after the first edition.

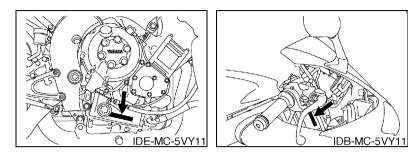


FOREWORD

7. Applicable Serial No.

Engine Serial No.

Frame Serial No.



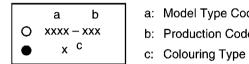
8. Applicable Colour Code (The (*) mark shows Model colour.)

Abbreviation	Colour Name	Colour Code
BS4(*)	BLUISH SILVER 4	0820
DPBMC(*)	DEEP PURPLISH BLUE METALLIC C	0564
DRMK(*)	DEEP RED METALLIC K	0918
LGB	LOW GLOSS BLACK	0098
MBL2	MAT BLACK 2	0582
MBM3	MAT BLUE METALLIC 3	0960
MT2	MAT TITAN 2	0826

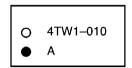


MODEL LABEL

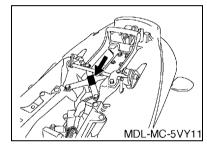
- (1) A label called "Model Label" is affixed in the location as indicated in (3) below. When using this parts catalogue, please be sure to cross-reference the "model code production code No." in the catalogue with the "model code - production code No." indicated on the Model Label affixed onto the product concerned.
- (2) "Model Label" Indication



a: Model Type Code b: Production Code No.



(3) Model Label Affixing Location



(4) Colouring Information

Model Code	Colouring Type Code	Colour Code	Colour Name	Abbrevia- tion
	A	0918	DEEP RED METALLIC K	DRMK
5VY7	В	0564	DEEP PURPLISH BLUE METALLIC C	DPBMC
	С	0820	BLUISH SILVER 4	BS4

(5) Model Code – Production Code Number of Model Listed in This Parts Catalogue

Model Code	Production Code No.	Country (destination)	Model Code	Production Code No.	Country (destination)
	010	EUROPE 1			
	020	BELGIUM			
	050	EUROPE 2			
	060	UNITED KINGDOM			
5VY7	070	GREECE			
	000	IRELAND			
	080	SOUTH AFRICA			
	110	PORTUGAL			



CONTENTS

ENGINE

CYLINDER HEAD	B2
CYLINDER	B4
CRANKSHAFT & PISTON	
VALVE	B6
CAMSHAFT & CHAIN	
WATER PUMP	B9
RADIATOR & HOSE	B11
OIL PUMP	B13
OIL CLEANER	
INTAKE	B15
INTAKE 2	C3
AIR INDUCTION SYSTEM	
EXHAUST	
CRANKCASE	C9
CRANKCASE COVER 1	C10
STARTER	C12
CLUTCH	C13
TRANSMISSION	C15
SHIFT CAM & FORK	
SHIFT SHAFT	D4

CHASSIS

FRAME	D5
FENDER	D7
SIDE COVER	D10
REAR ARM	
REAR SUSPENSION	
STEERING	
FRONT FORK	
FUEL TANK	
SEAT	
FRONT WHEEL	
FRONT BRAKE CALIPER	
REAR WHEEL	E10
REAR BRAKE CALIPER	
STEERING HANDLE & CABLE	
FRONT MASTER CYLINDER	E14
STAND & FOOTREST	F2
REAR MASTER CYLINDER	F4
COWLING 1	F5
COWLING 2	F7

GENERATOR	F10
STARTING MOTOR	F11
FLASHER LIGHT	F12
METER	F13
HEADLIGHT	F14
TAILLIGHT	F15
HANDLE SWITCH & LEVER	G2
ELECTRICAL 1	G3
ELECTRICAL 2	G5

INDEX

NUMERICAL INDEX M1

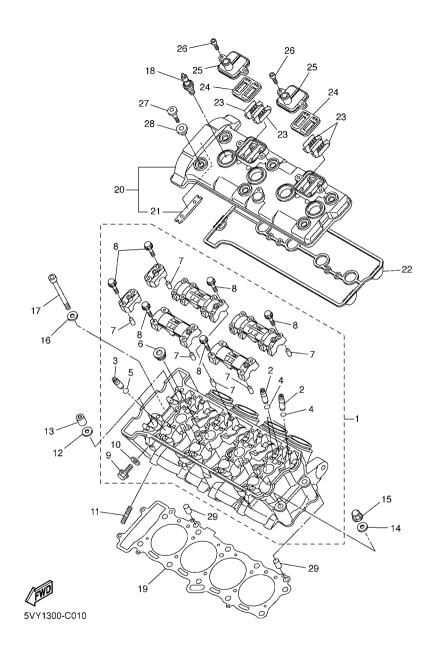


FIG. 1 CYLINDER HEAD

ref. No.	PART NO.	DESCRIPTION	5VY7		REMARKS
1	5VY-11101-01	CYLINDER HEAD ASSY	1		
2	5VY-11133-10	.GUIDE, VALVE 1	12		
3	5VY-11134-10	.GUIDE, VALVE 2	8		
4	93440–07149	.CIRCLIP	12		
5	93440–10153	CIRCLIP	8		
6	90340–18150	.PLUG, STRAIGHT SCREW	3	· + ·	
7	91808–16023	.PIN, DOWEL	6		
8	90105–06026	.BOLT, FLANGE	28		
9	95024–06012	.BOLT, FLANGE	1		
10	90430–06014	.GASKET	1		
11	95617–08625	BOLT, STUD	8	· + ·	
12	90201–10013	WASHER, PLATE	8		
13	90179–10006	NUT	8		
14	90201–10013	WASHER, PLATE	2		
15	90176–10075	NUT, CROWN	2		
16	90201–06016	WASHER, PLATE	2	_ _ + .	
17	91314–06105	BOLT	2		
18	94701–00403	PLUG, SPARK (NGK CR9EK)	4		
19	5VY-11181-00	GASKET, CYLINDER HEAD 1	1		
20	5VY-11191-00	COVER, CYLINDER HEAD 1	1		
21	5BE-12241-00		1	· _ - + ·	
22	5VY-11193-10	GASKET, HEAD COVER 1	1		
23	5VY-1482K-00	PLATE	4		
24	5SL-14890-00	REED VALVE ASSY	2		
25	5VY-14899-00	CAP, CASE	2		
26	90110-06118	BOLT, HEXAGON SOCKET HEAD	4	\	
	90109-066F0	BOLT	6		

B2

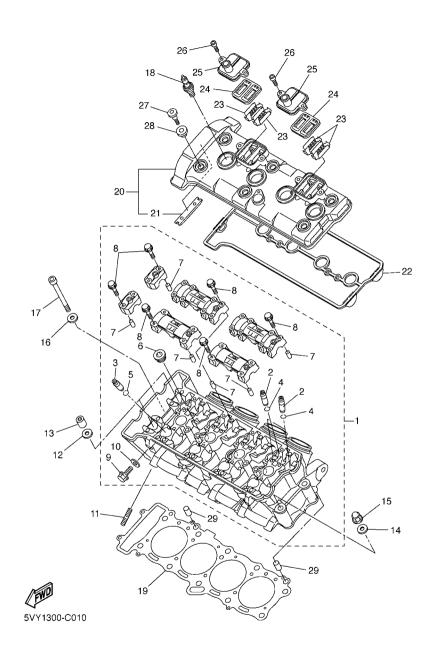


FIG. 1 CYLINDER HEAD

ref. Part No. Part	NO. DESCRIPTION	5/Y7			REMARKS
28 5VY-1111G-	00 RUBBER, MOUNT 1	(6		
29 99530-10114	PIN, DOWEL	2	2		
				- +	

3	
	2

5VY1300-C020

FIG. 2 CYLINDER

ref. No.	PART NO.	DESCRIPTION	5047	REMARK
	/Y-11311-00	CYLINDER 1	1	
2 5\	/Y–11351–00	GASKET, CYLINDER	1	
3 99	530–10114	PIN, DOWEL	2	
				+ -
			_ _ _	
			_ _ _	
7				

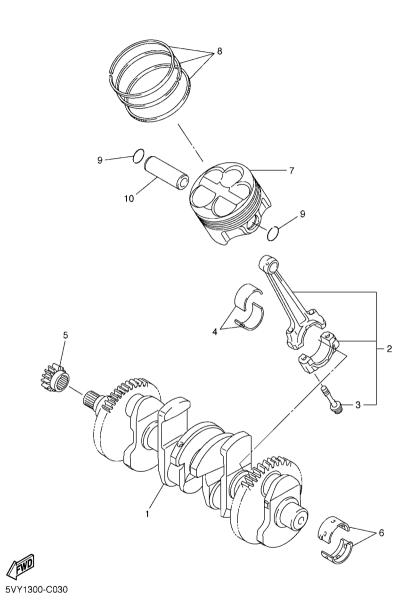


FIG. 3 CRANKSHAFT & PISTON

EF. D. PART NO.	DESCRIPTION	5/Y7	REMARKS
1 5VY-11411-01	CRANKSHAFT	1	
2 5VY-11650-01	CONNECTING ROD ASSY	4	
3 5VY–11654–01	.BOLT, CONNECTING ROD	2	
4 5VY-11656-00	PLANE BEARING, CONNECTING ROD	8	UR BLUE
5VY-11656-10	PLANE BEARING, CONNECTING ROD	8	UR BLACK
5VY-11656-20	PLANE BEARING, CONNECTING ROD		
5VY-11656-30	PLANE BEARING, CONNECTING ROD	8	UR GREEN
5 5VY–11549–00	SPROCKET, CAM CHAIN	1	
6 5VY–11416–A0	PLANE BEARING, CRANKSHAFT 1	10	UR WHITE
5VY-11416-00	PLANE BEARING, CRANKSHAFT 1	10	UR BLUE
5VY-11416-10	PLANE BEARING, CRANKSHAFT 1	10	UR BLACK
5VY-11416-20	PLANE BEARING, CRANKSHAFT 1	10	UR BROWN
5VY-11416-30	PLANE BEARING, CRANKSHAFT 1	10	UR GREEN
7 5VY-11631-10	PISTON (STD)	4	
8 5VY-11603-01	PISTON RING SET (STD)	4	
9 90468–12069	CLIP		-+-
0 5VY-11633-00	PIN, PISTON	4	
			-+-
		-	-+-

B5

|--|

5VY1300-C040

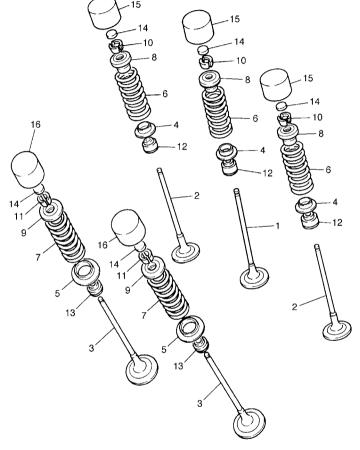
ref No.	PART NO.	DESCRIPTION	5VY7			REMARKS
1	5VY-12111-00	VALVE, INTAKE	4			
2	5VY-12112-00	VALVE, INTAKE 2	8			
3	5VY-12121-00	VALVE, EXHAUST	8			
4	5NL-12116-00	SEAT, VALVE SPRING	12			
5	3GM-12126-00	SEAT, VALVE SPRING 2	8			
6	5VY-12113-00	SPRING, VALVE INNER	12		- + -	
7	5VY-12114-00	SPRING, VALVE OUTER	8			
8	5VY-12117-00	RETAINER, VALVE SPRING	12			
9	5VY-12127-00	RETAINER, VALVE SPRING	8			
10	1HX-12118-00	COTTER, VALVE	24			
11	1WG-12118-00	COTTER, VALVE	16		- + -	
12	4TV-12119-00	SEAL, VALVE STEM	12			
13	4SV-12119-00	SEAL, VALVE STEM	8			
14	1HX-12168-00	PAD, ADJUSTING 2 (1.20)	20			UR
	1HX-12168-20	PAD, ADJUSTING 2 (1.25)	20			UR
-	1HX-12168-40	PAD, ADJUSTING 2 (1.30)	20	- ·	- + -	 UR
	1HX-12168-60	PAD, ADJUSTING 2 (1.35)	20			UR
	1HX-12168-80	PAD, ADJUSTING 2 (1.40)	20			UR
	1HX-12168-A0	PAD, ADJUSTING 2 (1.45)	20			UR
	1HX-12168-F0	PAD, ADJUSTING 2 (1.50)	20			UR
-	1HX-12168-H1	PAD, ADJUSTING 2 (1.55)	20	- ·	- + -	 UR
	1HX-12168-K1	PAD, ADJUSTING 2 (1.60)	20			UR
	1HX-12168-M1	PAD, ADJUSTING 2 (1.65)	20			UR
	1HX-12168-R1	PAD, ADJUSTING 2 (1.70)	20			UR
	1HX-12168-U1	PAD, ADJUSTING 2 (1.75)	20			UR
-	1HX-12168-W1	PAD, ADJUSTING 2 (1.80)	20	- ·	- + -	 UR
	1HX-12168-Y1	PAD, ADJUSTING 2 (1.85)	20			UR

FIG. 4 VALVE

B6

ref. No.	PART NO.	DESCRIPTION	5777		REMARKS
	HX-12169-11	PAD, ADJUSTING 2 (1.90)	20		UR
1	HX–12169–31	PAD, ADJUSTING 2 (1.95)	20		UR
1	HX–12169–50	PAD, ADJUSTING 2 (2.00)	20		UR
1	HX-12169-70	PAD, ADJUSTING 2 (2.05)	20		UR
1	HX-12169-90	PAD, ADJUSTING 2 (2.10)	20		UR
	HX-12169-E0	PAD, ADJUSTING 2 (2.15)	20	- -+-	UR
1	HX–12169–G0	PAD, ADJUSTING 2 (2.20)	20		UR
1	HX–12169–J0	PAD, ADJUSTING 2 (2.25)	20		UR
1	HX–12169–L0	PAD, ADJUSTING 2 (2.30)	20		UR
1	HX-12169-N0	PAD, ADJUSTING 2 (2.35)	20		UR
	HX-12169-T0	PAD, ADJUSTING 2 (2.40)	20	- -+-	 UR
15 3	BLN-12153-20	LIFTER, VALVE	12		UR BLUE
3	BLN-12153-30	LIFTER, VALVE	12		UR RED
З	BLN-12153-09	LIFTER, VALVE (O/S)	12		UR GREEN
16 3	BFV-12153-20	LIFTER, VALVE	8		UR BLUE
3	FV-12153-30				UR RED
3	3FV-12153-09	LIFTER, VALVE (O/S)	8		UR GREEN
				- - + -	
				_ _	
1					

FIG. 4 VALVE





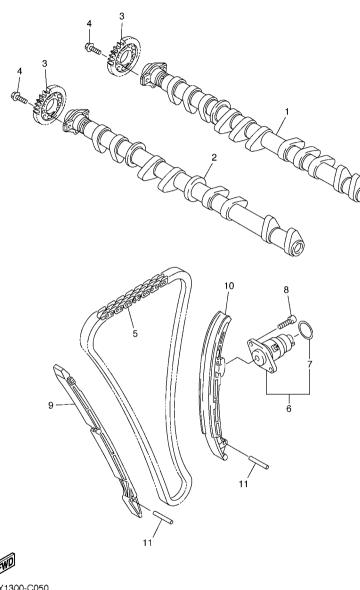


FIG. 5 CAMSHAFT & CHAIN

ref. No.	PART NO.	DESCRIPTION		1776		REMARKS
1	5VY-12170-00	CAMSHAFT ASSY 1		1		
2	5VY-12180-00	CAMSHAFT ASSY 2		1		
3	5VY-12176-00	SPROCKET, CAM CHAIN		2		
4	90105–07003	BOLT, FLANGE		4		
5	94591–60122	CHAIN		1		
6	5VY-12210-00	TENSIONER ASSY, CAM CHAIN	-	1	 	
7	93210–26741	.O-RING		1		
8	91314–06020	BOLT		2		
9	5VY-12251-00	DAMPER, CHAIN 1		1		
10	5VY-12252-00	DAMPER, CHAIN 2		1		
11	93607–44190	PIN, DOWEL	-	2	 	
· - ·			-	-	 -	



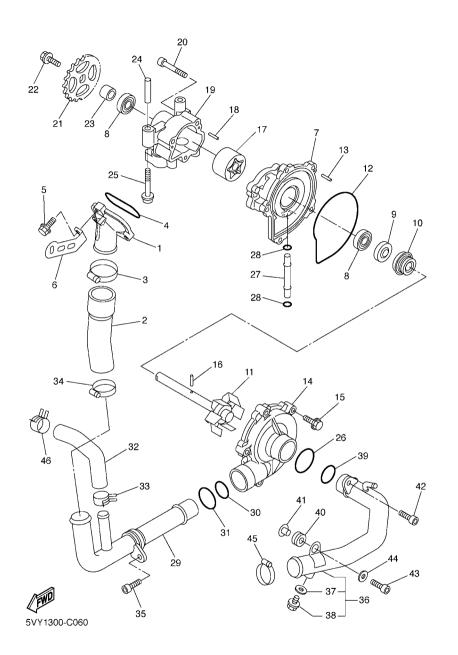


FIG. 6 WATER PUMP

ref No.	PART NO.	DESCRIPTION	5VY7				REMARKS
1	5VY-12469-00	JOINT 1	1				
2	5VY-12576-00	HOSE 1	1				
3	90450–38040	HOSE CLAMP ASSY	1				
4	93210–47675	O-RING	1				
5	95024–06025	BOLT, FLANGE	3				
6	5VY-12637-00	STAY 1	1		-		
7	5VY-12421-00	HOUSING, WATER PUMP	1				
8	93306-00106	BEARING	2				
9	93102–12372	OIL SEAL	1				
10	11H-12438-10	SEAL, MECHANICAL	1				
11	5VY-12450-00	IMPELLER SHAFT ASSY	1		-		
12	4XV-12439-00	O-RING	1				
13	93603–12007	PIN, DOWEL	2				
14	5VY-12422-00	COVER, HOUSING	1				
15	90105-066A5	BOLT, FLANGE	5				
16	93603–17070	PIN, DOWEL	1		-		
17	5VY-13310-00	ROTOR ASSY 1	1				
18	93603–12007	PIN, DOWEL	2				
19	5VY-13336-00	HOUSING, ROTOR	1				
20	91317–06040	BOLT	3				
21	5VY-13355-00	SPROCKET, DRIVEN	1				
22	90105–06154	BOLT, FLANGE	1				
23	5VY-12456-00	WASHER	1				
24	91808–30031	PIN, DOWEL	1				
25	90110-06026	BOLT, HEXAGON SOCKET HEAD	2				
26	93210-357A2	O-RING	1	_	-		
	4XV-12485-00	PIPE 5	1				

B9

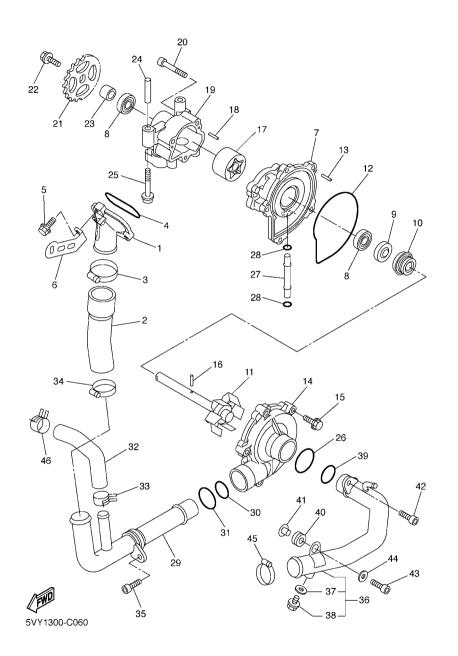


FIG. 6 WATER PUMP

ref. No.	PART NO.	DESCRIPTION	5VY7	REMARI
28 9	93210-06667	O-RING	2	
29 5	5VY-12481-00	PIPE 1	1	
30 9	93210-235A1	O-RING	1	
31 9	93210–27370	O-RING	1	
32 5	5VY-12588-00	HOSE 5	1	
33 9	90467–200A0	CLIP		+
34 9	90450–32001	HOSE CLAMP ASSY	1	
35 9	90110-06041	BOLT, HEXAGON SOCKET HEAD	1	
36 5	5VY-12484-00	PIPE 4	1	
37 9	90430-06014	.GASKET	1	
38 9	90153-06029	.SCREW, HEXAGON		+
39 9	93210-235A1	O-RING	1	
40 9	90480–12010	GROMMET	1	
41 9	90387–06087	COLLAR	1	
42 9	90110-06041	BOLT, HEXAGON SOCKET HEAD	1	
43 9	90110-06019	BOLT, HEXAGON SOCKET HEAD		+
44 9	90201–06055	WASHER, PLATE	1	
45 9	90450–32001	HOSE CLAMP ASSY	1	
46 9	90467–200A0	CLIP	1	
				+
				+-
				1 1

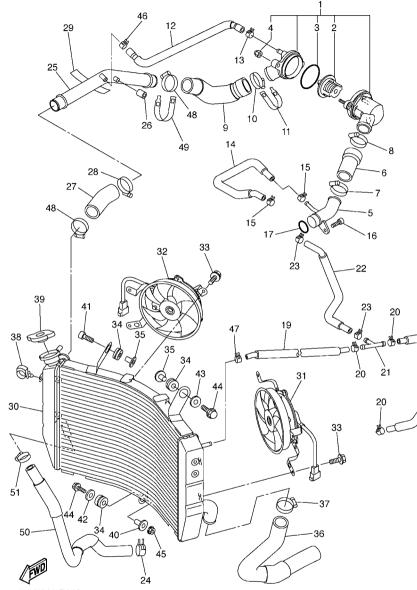




FIG. 7 RADIATOR & HOSE

REF. NO. PART NO.	DESCRIPTION	5047	REMARKS
1 5VY-12410-00	THERMOSTAT ASSY	1	
2 5LP-12411-00	.THERMOSTAT	1	
3 93210-49046	.O-RING	1	
4 90176–06065	.NUT, CROWN	2	
5 5VY-12485-00	PIPE 5	1	
6 5VY-12579-00	HOSE 4		+-
7 90450–35001	HOSE CLAMP ASSY	1	
8 90450–38040	HOSE CLAMP ASSY	1	
9 5VY-12577-00	HOSE 2	1	
10 90450–38040	HOSE CLAMP ASSY	1	
11 5GV-1246A-00	COVER 1		+-
12 5VY-12552-00	HOSE 8	1	
13 90467–11044	CLIP	1	
14 5VY-1243F-00	HOSE,3	1	
15 90467–11090	CLIP	2	
16 90110-06004	BOLT, HEXAGON SOCKET HEAD		+-
17 93210–235A1	O-RING	1	
18 5VY-1243A-00	HOSE 1	1	
19 5VY-1244G-00	HOSE, 4	1	
20 90467–11090	CLIP	3	
21 90413–07023	WAY 3		+-
22 5VY-1243E-00	HOSE 2	1	
23 90467–11090	CLIP	2	
24 90467–200A0	CLIP	1	
25 5VY-12483-01	PIPE 3	1	
26 90445-11418	HOSE (L18)		+-
27 5VY-12578-00	HOSE 3	1	

B11

18

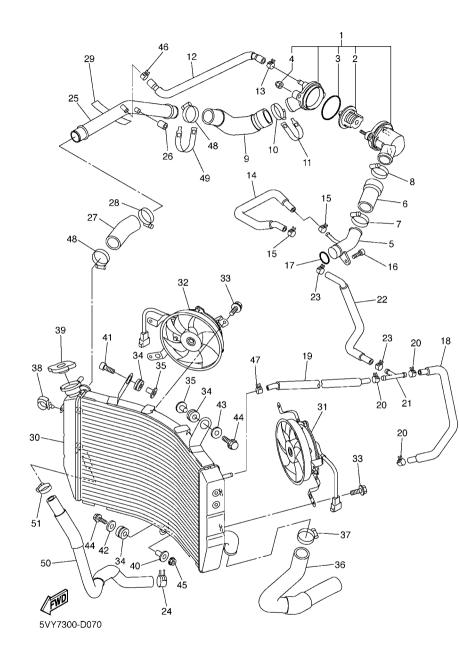
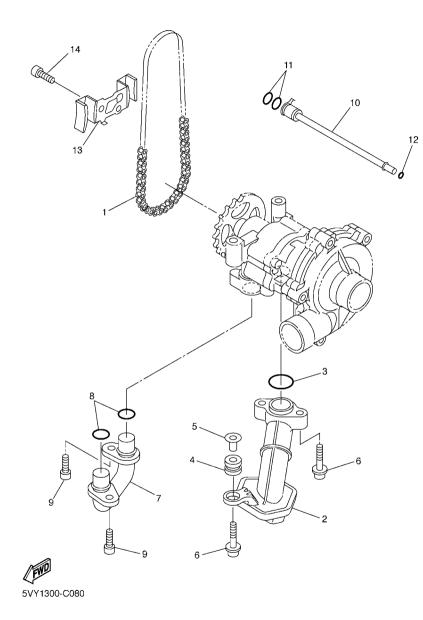
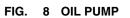


FIG. 7 RADIATOR & HOSE

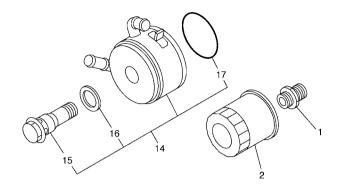
REF. PART NO.	DESCRIPTION	5//7	REMARKS
28 90450–35001	HOSE CLAMP ASSY	1	
29 5VY-12494-00	SEAL, PIPE 1	1	
30 5VY-12461-00	RADIATOR ASSY	1	
31 5VY-12405-00	BLOWER ASSY	1	
32 5VY-12405-10	BLOWER ASSY	1	
33 5GJ–12675–00	BOLT, BLOWER HOLDING		
34 90480–15363	GROMMET	3	
35 90387–0614M	COLLAR	2	
36 5VY-12551-00	HOSE 7	1	
37 90450–35001	HOSE CLAMP ASSY	1	
38 90464–13249	CLAMP		
39 5SL-12462-00	CAP, RADIATOR	1	
40 90387–0614M	COLLAR	1	
41 91317–06030	BOLT	1	
42 90201–06071	WASHER, PLATE	1	
43 90201–06074	WASHER, PLATE		
44 95827–06030	BOLT, FLANGE	2	
45 95607–06200	NUT, SELF U-FLANGE	1	
46 90467–12191	CLIP	1	
47 90467–11090	CLIP	1	
48 90450–35001	HOSE CLAMP ASSY		
49 5GV-1246E-00	COVER 2	1	
50 5VY-12589-01	HOSE 6	1	
51 90450–22017	HOSE CLAMP ASSY	1	
			+ -

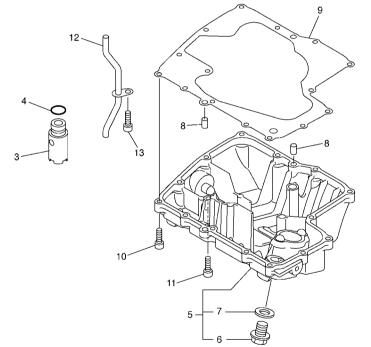
B12





F. PART NO.	DESCRIPTION	5//7	REMARKS
1 94580–25078	CHAIN (DID25 78LE)	1	
2 5VY-13410-00	STRAINER HOUSING ASSY	1	
3 93210–22298	O-RING	1	
4 90480–13010	GROMMET	1	
5 5VY–13117–00	COLLAR, DISTANCE	1	
3 90110-06060	BOLT, HEXAGON SOCKET HEAD		- + -
7 5VY-13416-00	PIPE, OIL 1	1	
3 93210–14003	O-RING	2	
9 90110-06041	BOLT, HEXAGON SOCKET HEAD	2	
0 5VY-1316E-00	PIPE, DELIVERY 5	1	
1 93210–09165	O-RING		- + -
2 93210–06667	O-RING	1	
3 5VY–13898–00	HOLDER	1	
4 90110–06018	BOLT, HEXAGON SOCKET HEAD	2	
		-	- + -
			- + -
		_ _ _	





REF. NO.	PART NO.	DESCRIPTION	5VY7			REMARKS
1	90401–20145	BOLT, UNION	1			
2	5GH-13440-00	ELEMENT ASSY, OIL CLEANER	1			
3	5VY-13490-00	RELIEF VALVE ASSY	1			
4	93210-15566	O-RING	1			
5	5VY-13417-00	COVER, STRAINER	1			
6	90340–14132	.PLUG, STRAIGHT SCREW	1	 	+ -	
7	214–11198–01	.GASKET	1			
8	99530-08012	PIN, DOWEL	2			
9	5VY-13414-01	GASKET, STRAINER COVER	1			
10	91317–06025	BOLT	14			
11	90110-06020	BOLT, HEXAGON SOCKET HEAD	1	 	+ -	
12	5VY-13161-00	PIPE, DELIVERY 1	1			
13	90110-06018	BOLT, HEXAGON SOCKET HEAD	1			
14	5VY-13470-00	OIL COOLER ASSY	1			
15	5EB-12822-00	.BOLT, UNION	1			
16	5EB-13475-00	.GASKET		 - -		
17	5JW-13473-00	.O-RING	1			



B14

FIG. 9 OIL CLEANER

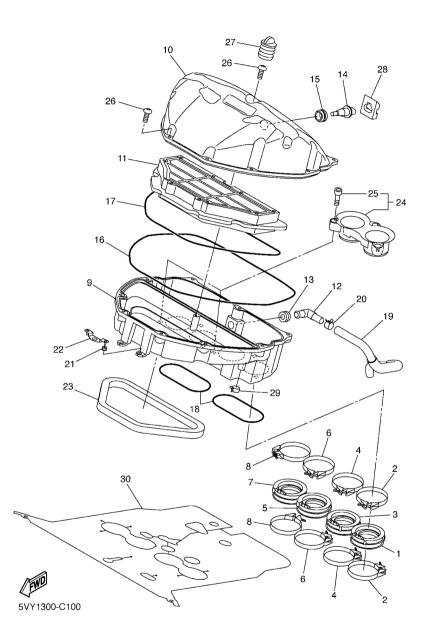
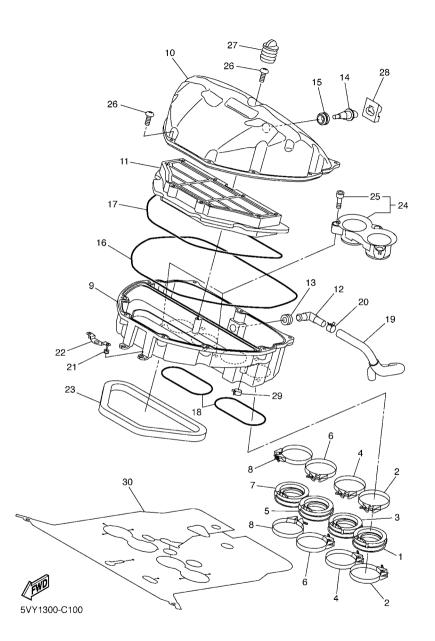


FIG. 10 INTAKE

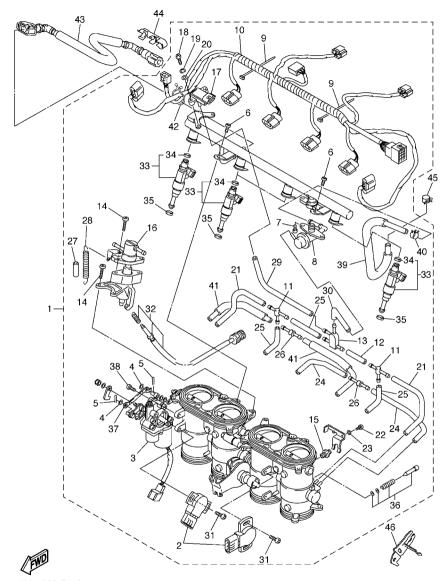
REF NO.	PART NO	DESCRIPTION	5747		REMARKS
	5VY-13595-00	JOINT	1		
2	90450-62001	HOSE CLAMP ASSY	2		
3	5VY-13596-00	JOINT, CARBURETOR 2	1		
4	90450-62001	HOSE CLAMP ASSY	2		
5	5VY-13597-00	JOINT, CARBURETOR 3	1		
6	90450-62001	HOSE CLAMP ASSY	2	- - + -	-
7	5VY-13598-00	JOINT, CARBURETOR 4	1		
8	90450-62001	HOSE CLAMP ASSY	2		
9	5VY-14411-00	CASE, AIR CLEANER 1	1		
10	5VY-14421-00	CASE, AIR CLEANER 2	1		
11	5VY-14451-00	ELEMENT, AIR CLEANER	1	+ -	-
12	5VY-14419-00	PIPE	1		
13	31A-14435-00	GROMMET	1		
14	5CA-85886-00	SENSOR, AIR TEMPRATURE	1		
15	5VY-14435-00	GROMMET	1		
16	5VY-14452-00		1	- + -	-
17	5VY-14462-00	SEAL	1		
18	5VY-14457-00	SEAL	2		
19	5VY-15393-00	PIPE, BREATHER 2	1		
20	90467-160A1	CLIP	1		
21	90480-08264	GROMMET	2	_ - - - + -	-
22	5VY-14498-00	STAY 1	1		
23	5VY-14467-00	SEAL	1		
24	5VY-1440B-00	JOINT ASSY	2		
25	90109–05005	.BOLT	3		
26	90154-05004	SCREW, BINDING	10	┥╼┝╼╢╾┾╶	-
27	5VY-14862-00	PLUG	1		

B15



REF. 5747 PART NO. REMARKS DESCRIPTION NO. 28 5VY-14425-00 DAMPER 1 1 CLIP 29 90467-14015 1 30 5VY-12682-00 PROTECTOR, HEAT 1

FIG. 10 INTAKE

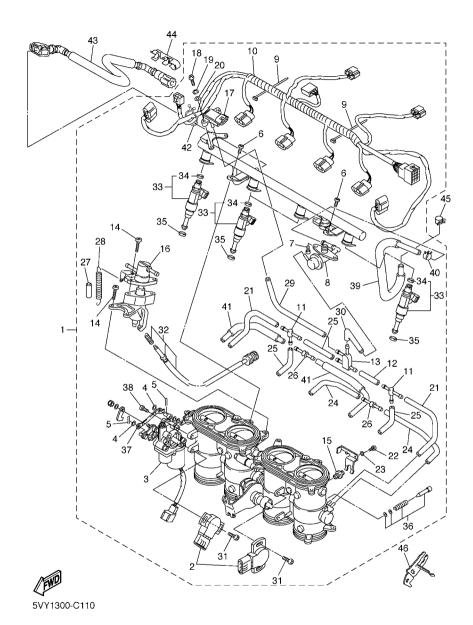


5VY1300-C110

FIG. 11 INTAKE 2

REF NO.	PART NO	DESCRIPTION	5/Y7	REMARKS
1	5VY-13750-00	THROTTLE BODY ASSY	1	
2	5FL-85885-01	.THROTTLE SENSOR ASSY	2	
3	5VY-85850-00	.GEARED MOTOR COMP.	1	
4	22U-14952-00	WASHER	2	
5	91492–12010	.PIN, COTTER	2	
6	98507–06012	.SCREW, PAN HEAD	2	- + -
7	98507–05008	.SCREW, PAN HEAD	2	
8	5VY-13906-00	.REGULATOR, PRESSURE	1	
9	4KM-14137-00	.CLIP	5	
10	5VY-82386-00	.EXTENSION, WIRE HARNESS	1	
11	68V-24376-00	.PIPE, JOINT 1		- + -
12	5JW-14396-00	.PIPE	1	
13	5PW-1410F-00	.CONNECTOR	1	
14	98507–05014	.SCREW, PAN HEAD	4	
15	5VY-14171-00	.PLUNGER, STARTER	2	
16	5VY-14204-00	.CASE, STARTER		- + -
17	5VX-82380-00	.SENSOR, PRESSURE	1	
18	98507–05016	.SCREW, PAN HEAD	2	
19	92907–05100	.WASHER, SPRING	2	
20	92907–05600	.WASHER, PLATE	2	
21	5FL-14349-10			- + -
22	98507–03016	.SCREW, PAN HEAD	4	
23	92990-03100	.WASHER, SPRING	4	
24	5PW-14349-00	.PIPE	2	
25	5PS-14987-00	.HOSE	3	
26	5PW-14251-00	.NIPPLE		- + -
27	5DM-14936-00	.SEAT, SPRING	1	

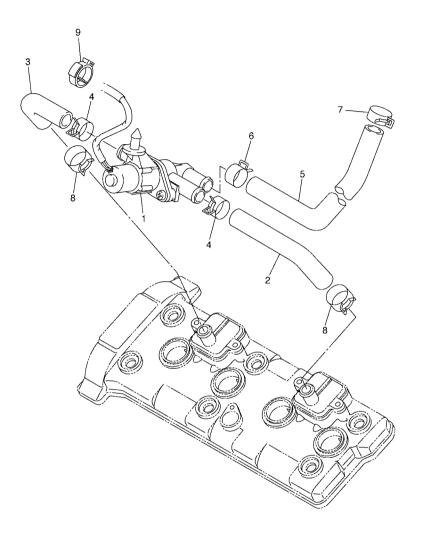




REF.	PART NO.	DESCRIPTION		5747		REMARKS
28	5JW-14589-00	.SPRING		1		
29	5SL-14349-00	.PIPE		1		
30	5VY-14348-00	.PIPE 1		1		
31	8CC-14216-10	.SCREW		4		
32	5PW-14103-00	.THROTTLE SCREW SET		1		
33	5VY-13761-00	.INJECTOR ASSY		4	 	
34	5PS-14147-00	O-RING		1		
35	90430-09002	.GASKET		4		
36	5JW-14104-00	AIR SCREW SET		2		
37	5VY-14905-00	.LEVER, STARTER		1		
38	98507–06020	.SCREW, PAN HEAD		2	 	
39	5VY-13972-00	.PIPE, FUEL 2		1		
40	90467-120A1	.CLIP		1		
41	5VY-13543-00	.HOSE, AIR		2		
42	90464–30040	.CLAMP		1		
43	5VY-13971-00	PIPE, FUEL 1		1	 	
44	90464-16005	CLAMP		1		
45	90467-12003	CLIP		1		
46	5VY-14413-00	STAY		1		
			-		 	

C4

FIG. 11 INTAKE 2

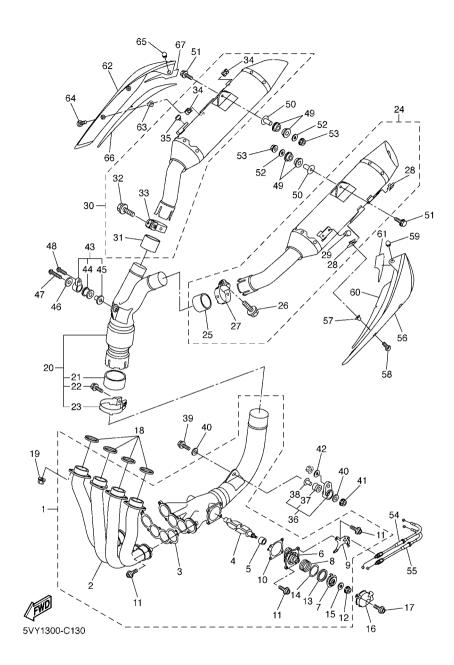


ef O.		DESCRIPTION	5VY7			REMARKS
	5VY-14840-00	AIR CUT VALVE ASS'Y	ي 1			
2	5VY-14881-00	HOSE, BEND 1	1			
3	5VY-14882-00	HOSE, BEND 2	1			
4	90467–18172	CLIP	2			
5	5VY-14883-00	HOSE, BEND 3	1			
6	90467–18172	CLIP	 1	 		
7	90467–17128	CLIP	1			
8	90467-180A0	CLIP	2			
9	90464–30003	CLAMP	1			
-			 	 		
_			 	 _ ·		
_				 		
_			 	 - •	+ -	
				1		

FIG. 12 AIR INDUCTION SYSTEM

5VY1300-C120





ref. No.	PART NO.	DESCRIPTION	5VY7		REMARKS
1	5VY-14610-00	EXHAUST PIPE ASSY 1	1		
2	5VY-14602-00	.EXHAUST PIPE COMP.	1		
3	5VY-14623-00	.GASKET, EXHAUST PIPE	1		
4	5VY-14821-00	.ARM, SHAFT (VALVE)	1		
5	5VY-14638-00	.COLLAR	1		
6	5VY-14811-00	HOUSING	1	- + -	
7	5VY-14865-00	.PULLEY	1		
8	5VY-14856-00	SPRING	1		
9	5VY-14867-00	.BRACKET	1		
10	5VY-14643-00	.GASKET 3	1		
11	90110-06110	.BOLT, HEXAGON SOCKET HEAD		- + -	
12	90179-06M28	.NUT	1		
13	5VY-14648-00	.COLLAR 2	1		
14	5VY-14674-00	.VALVE, PLATE	1		
15	92990-06200	.WASHER, PLAIN	1		
16	5VY-14826-00	PROTECTOR, EXHAUST		- + -	
17	90110-06110	BOLT, HEXAGON SOCKET HEAD	2		
18	4FM-14613-00	GASKET, EXHAUST PIPE	4		
19	90179–08410	NUT	8		
20	5VY-14740-00	CATALYST ASSY.	1		
21	5VY-14755-00	.GASKET, SILENCER		- + -	
22	95814–08030	.BOLT, FLANGE	1		
23	5JJ-14715-00	.BAND, MUFFLER	1		
24	5VY-14710-00	MUFFLER ASSY 1	1		
25	5VY-14714-00	.GASKET, MUFFLER	1		
26	90105-08063	.BOLT, FLANGE		- + -	
27	5VY-14715-00	.BAND, MUFFLER	1		

FIG. 13 EXHAUST

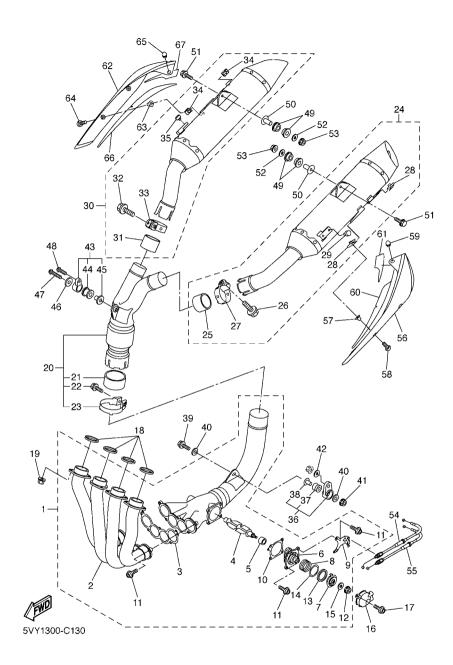


FIG. 13 EXHAUST	FIG.	13	EXHAUST
-----------------	------	----	---------

nef No.	PART NO.	DESCRIPTION	5VY7			REMARKS
28	90183-060A2	.NUT, SPRING	2			
29	90338–06007	.PLUG	1			
30	5VY-14720-00	MUFFLER ASSY 2	1			
31	5VY-14714-00	.GASKET, MUFFLER	1			
32	90105–08063	.BOLT, FLANGE	1			
33	5VY-14715-00	.BAND, MUFFLER	 1	 	-	
34	90183-060A2	.NUT, SPRING	2			
35	90338–06007	.PLUG	1			
36	5VY-21890-00	STAY ASSY. ,2	1			
37	5VY-14747-00	.DAMPER, MUFFLER	1			
38	90387–08021	.COLLAR	 1	 		
39	95817–08040	BOLT, FLANGE	1			
40	90201–087G2	WASHER, PLATE	2			
41	95604–08200	NUT, U FLANGE	1			
42	90201-10054	WASHER, PLATE	1			
43	5VY-21880-00	STAY ASSY. ,1	 1	 - ·		
44	4XV-27424-00	.DAMPER, MUFFLER	1			
45	90387–08005	.COLLAR	1			
46	90201–08034	WASHER, PLATE	1			
47	92014–08040	BOLT, BUTTON HEAD	1			
48	90111-08016	BOLT	 1	 		
49	5VY-27424-00	DAMPER, FOOTREST 2	4			
50	90387–08020	COLLAR	2			
51	95814–08045	BOLT, FLANGE	2			
52	90201–08034	WASHER, PLATE	2			
53	95604–08200	NUT, U FLANGE	 2	 	+ - -	
54	5VY-1133E-00	CABLE, PULLEY 1	1			

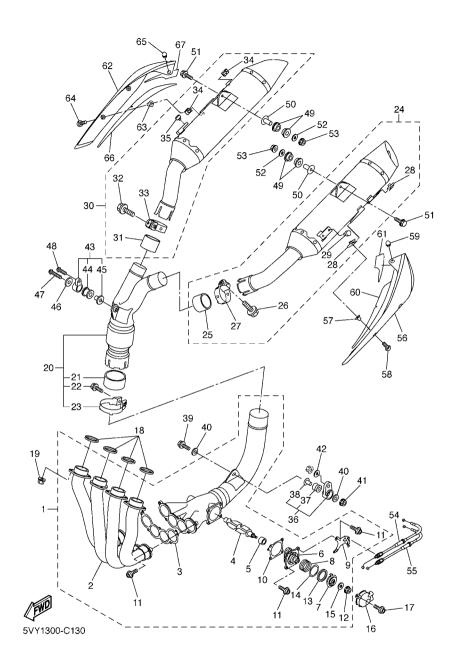
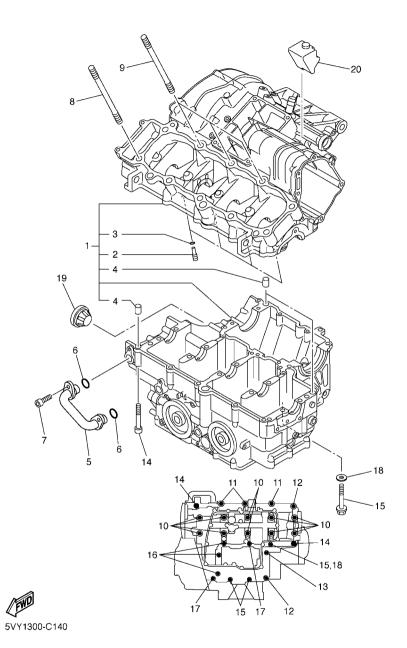


FIG. 13	EXHAUST
---------	---------

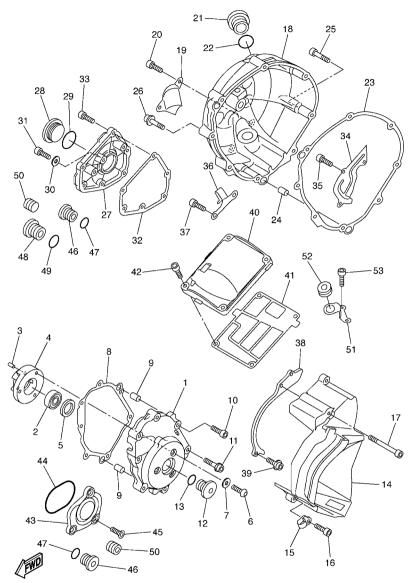
ref. No.	PART NO.	DESCRIPTION	5//7	REMARKS
	5VY-1133F-00	CABLE, PULLEY 2	1	
56	5VY-14718-01-P0	PROTECTOR, MUFFLER 1	1	MT2
57	90387-062L2	COLLAR	2	
58	90111–06038	BOLT	2	
59	5VY-14757-00	DAMPER, MUFFLER 2	1	
60	5VY-1475P-00	SEAT,1		- + -
61	5VY-1477P-00	SEAT,3	1	
62	5VY-14728-01-P0	PROTECTOR, MUFFLER 2	1	MT2
63	90387-062L2	COLLAR	2	
64	90111–06038	BOLT	2	
65	5VY-14757-00	DAMPER, MUFFLER 2		- + -
66	5VY-1476P-00	SEAT,2	1	
67	5VY-1478P-00	SEAT,4	1	
			_ _ _ _	
				- + -
			· - - - - -	- + -
_				





EF. O. PART NO.	DESCRIPTION	5VY7		REMARKS
1 5VY-15100-00	CRANKCASE ASSY	1		
2 5EB-15155-00	.NOZZLE 3	4		
3 93210-04092	.O-RING	4		
4 99530–10014	.PIN, DOWEL	3		
5 5VY-13418-00	PIPE, OIL 2	1		
6 93210–14003	O-RING	2	+	
7 90110-06041	BOLT, HEXAGON SOCKET HEAD	2		
8 90116–10020	BOLT, STUD	7		
9 90116–10023	BOLT, STUD	3		
0 90119–09003	BOLT, WITH WASHER	10		
1 95817–08050	BOLT, FLANGE	3	+	
2 95817–08060	BOLT, FLANGE	2		
3 90105–08015	BOLT, FLANGE	1		
4 90109–06063	BOLT	2		
5 95817–06060	BOLT, FLANGE	3		
6 95817–06070	BOLT, FLANGE		+	
7 95817–06050	BOLT, FLANGE	2		
8 90430–06166	GASKET	1		
9 5PW-15361-00	GAUGE, LEVEL	1		
0 5VY-15316-00	DAMPER, ENGINE MOUNT 1	1		





5VY1300-C150

FIG. 15 CRANKCASE COVER 1

NO.	PART NO.	DESCRIPTION	5VY7				REMARKS
1	5VY-15411-00	COVER, CRANKCASE 1	1				
2	93306–20124	BEARING	1				
3	93605-10108	PIN, DOWEL	2				
4	5VY-15164-00	HOUSING, BEARING 2	1				
5	5VY-15542-00	COLLAR 2	1				
6	90149-06020	SCREW	3		- -	+ -	
7	90201–06431	WASHER, PLATE	3				
8	5VY-15451-00	GASKET, CRANKCASE COVER 1	1				
9	99480-10018	PIN	2				
10	90109–06031	BOLT	4				
11	90110-08068	BOLT, HEXAGON SOCKET HEAD	3			+ -	
12	5PX-15189-00	PLUG	1				
13	93210-22382	O-RING	1				
14	5VY-15418-00	COVER, CHAIN CASE	1				
15	90462–08225	CLAMP	1				
16	90110-06020	BOLT, HEXAGON SOCKET HEAD	2		- -	+ -	
17	90110-06047	BOLT, HEXAGON SOCKET HEAD	1				
18	5VY-15421-00	COVER, CRANKCASE 2	1				
19	5VY-15499-00	PROTECTOR, COVER	1				
20	92014–06014	BOLT, BUTTON HEAD	2				
21	5VY-15362-00	PLUG, OIL LEVEL	1		- -	+ -	
22	93210–27370	O-RING	1				
23	5VY-15461-00	GASKET, CRANKCASE COVER 2	1				
24	93610–20189	PIN, DOWEL	2				
25	90109–06016	BOLT	7				
26	90110-06112	BOLT, HEXAGON SOCKET HEAD	1	- - ·	- -	+ -	
	5VY-15416-00	COVER, OIL PUMP	1				

C10

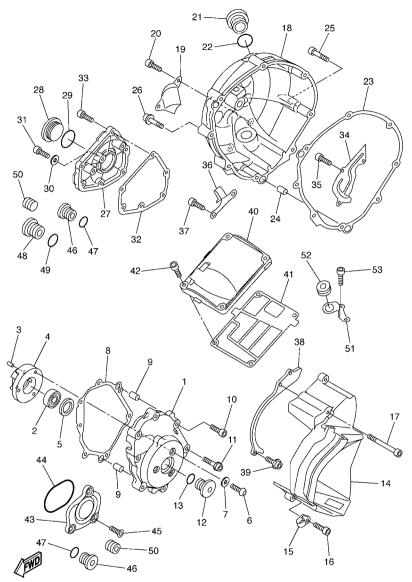
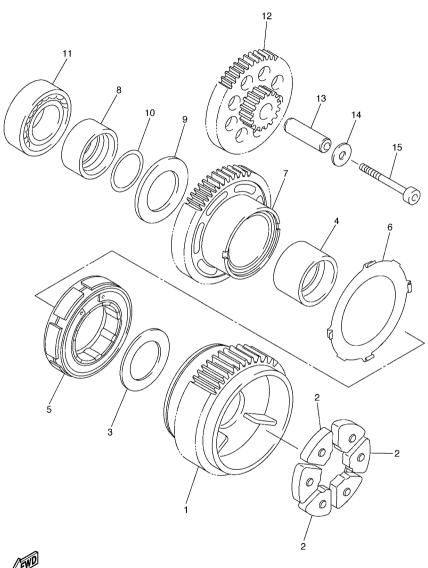




FIG. 15 CRANKCASE COVER 1

REF	PART NO.	DESCRIPTION	5/Y7			REMARKS
28	90340-32004	PLUG, STRAIGHT SCREW	1			
29	93210-32172	O-RING	1			
30	90430-08143	GASKET	1			
31	92014–08016	BOLT, BUTTON HEAD	1			
32	5VY-15456-00	GASKET, OIL PUMP COVER 1	1			
33	90109-06014	BOLT	- 6		-	
34	5VY-11165-00	PLATE, BREATHER	1			
35	90110-06018	BOLT, HEXAGON SOCKET HEAD	3			
36	5VY-15441-00	HOLDER, CLUTCH CABLE	1			
37	91314–06014	BOLT	1			
38	5VY-15113-00	PLATE	1		-	
39	90110-06004	BOLT, HEXAGON SOCKET HEAD	2			
40	5VY-15413-00	COVER	1			
41	5VY-15462-00	GASKET, CRANKCASE COVER 3	1			
42	90109–06015	BOLT	4			
43	5VY-15431-00	COVER, CRANKCASE 3	- 1			
44	93210-57003	O-RING	1			
45	90151-06022	SCREW, COUNTERSUNK	3			
46	36Y-15189-00	PLUG	3			
47	93210–16325	O-RING	3			
48	4H7–15189–00	PLUG	1			
49	93210–22382	O-RING	1			
50	90340-12112	PLUG, STRAIGHT SCREW	2			
51	5VY-12443-00	STAY	1			
52	90480-13398	GROMMET	1			
53	91380-06014	BOLT	2	-	-	+ -

C11



ref No.	PART NO.	DESCRIPTION	5/Y7		REMARKS
1	5VY-11537-00	GEAR, DRIVEN	1		
2	5VY-16155-00	ABSORBER 1	3		
3	90201–20016	WASHER, PLATE	1		
4	5VY-11478-00	COLLAR	1		
5	5VY-15570-00	STARTER CLUTCH ASSY	1		
6	5VY-15586-00	PLATE, STARTER CLUTCH ASSY		- -+-	-
7	5VY-15515-00	GEAR 3	1		
8	5VY-11445-00	SPACER	1		
9	90201–20017	WASHER, PLATE	1		
10	93210–18397	O-RING	1		
11	93306–20230	BEARING		- -+-	
12	5VY-15517-00	GEAR, IDLER 2	1		
13	5VY-15521-00	SHAFT 1	1		
14	90201–06589	WASHER, PLATE	1		
15	90110-06063	BOLT, HEXAGON SOCKET HEAD	1		



C12

FIG. 16 STARTER

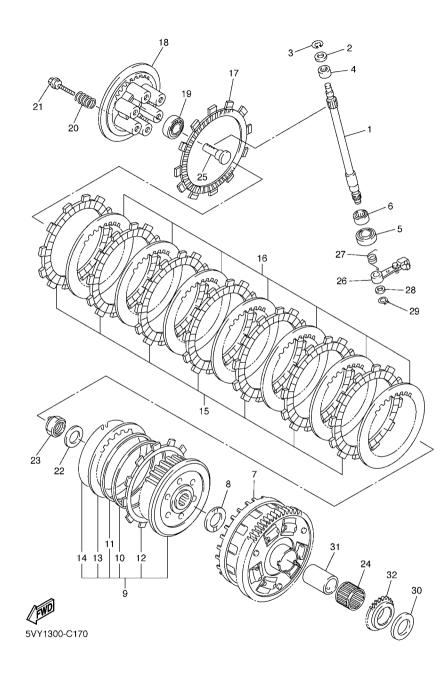
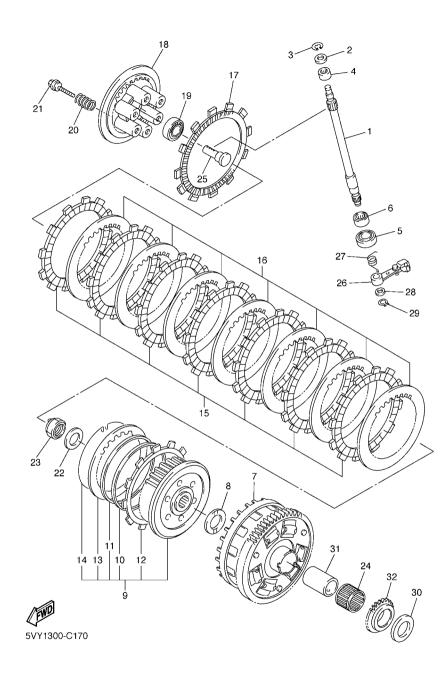


	FIG.	17	CLUTCH
--	------	----	--------

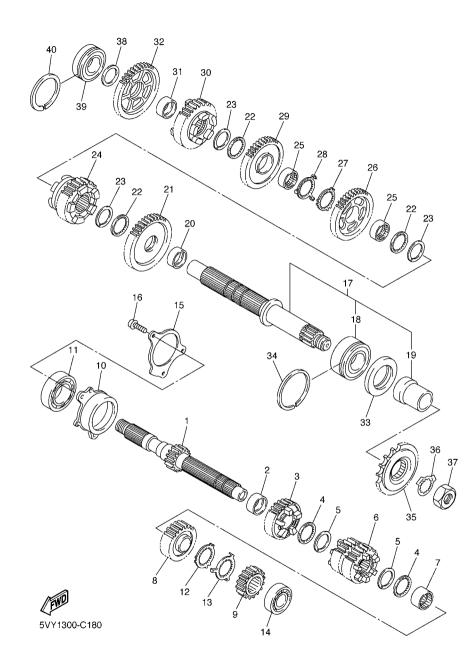
ref No.	PART NO.	DESCRIPTION	5047				REMARKS
1	5VY-16382-00	AXLE, PUSH LEVER					
2	92907–08600	WASHER, PLATE					
3	99001–07600	CIRCLIP					
4	93317–11020	BEARING					
5	93102-15212	OIL SEAL	-				
6	93315–31502	BEARING				+ -	
7	5VY-16150-00	PRIMARY DRIVEN GEAR COMP.					
8	5VY-16154-00	PLATE, THRUST 1					
9	5VY-16370-00	CLUTCH BOSS ASSY	-				
10	5VY-16384-00	.PLATE, SEAT	-				
11	5VY-16383-00	.SPRING, CLUTCH BOSS		+		+ -	
12	5VY-16331-00	.PLATE, FRICTION 2					
13	5VY-16325-00	.PLATE, CLUTCH 2					
14	4X7-16385-00	.RING, CLUTCH BOSS	-				
15	5VY-16321-00	PLATE, FRICTION	-				
16	5VY-16325-00	PLATE, CLUTCH 2				+ -	
17	5VY-16330-00	PLATE, FRICTION 2					
18	5VY-16351-00	PLATE, PRESSURE 1					
19	93306–00304	BEARING					
20	90501-230A0	SPRING, COMPRESSION	6				
21	90159–06009	SCREW, WITH WASHER				+ -	
22	90208-20001	WASHER, CONICAL SPRING					
23	90179–20007	NUT					
24	93310-232R9	BEARING					
25	4XV-16356-01	ROD, PUSH 1					
26	5VY-16340-00	PUSH LEVER ASSY		<u> </u> – -	- -	+ -	
27	90508–164B2	SPRING, TORSION					

C13



EF. PART NO.	DESCRIPTION	5/17	REMARKS
8 90201–10029	WASHER, PLATE	1	
9 99009–10400	CIRCLIP	1	
0 5VY–16164–00	PLATE, THRUST 2	1	
1 5VY–16181–00	SPACER 1	1	
2 5VY-13354-00	SPROCKET, DRIVE	1	
			- + -
			- + -
			- + -
			- + -

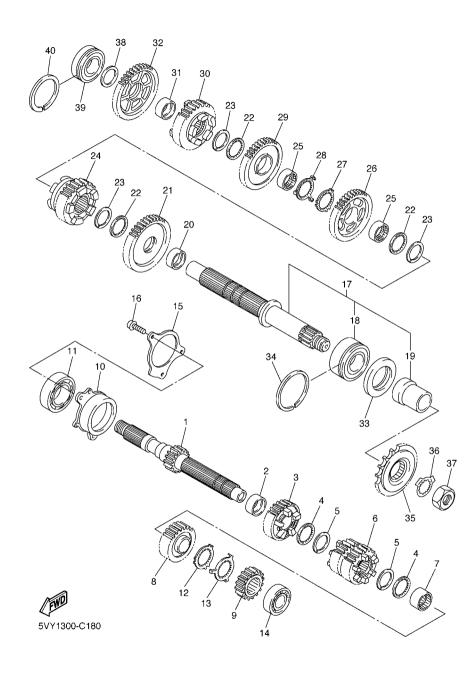
FIG. 17 CLUTCH



ref. No.	PART NO.	DESCRIPTION	5747	REMARKS
1	5VY-17411-00	AXLE, MAIN (15T)	1	
2	90387–28003	COLLAR	1	
3	5VY-17151-00	GEAR, 5TH PINION (22T)	1	
4	90209-25011	WASHER	2	
5	93440–28184	CIRCLIP	2	
6	5VY-17131-00	GEAR, 3RD PINION (21/23T)	1	
7	90387–25007	COLLAR	1	
8	5VY-17161-00	GEAR, 6TH PINION (26T)	1	
9	5VY-17121-00	GEAR, 2ND PINION (16T)	1	
10	5VY-15163-00	HOUSING, BEARING 1	1	
11	93306–20652	BEARING	1	
12	90214–25004	WASHER, CLAW	1	
13	90214–25003	WASHER, CLAW	1	
14	93306–27208	BEARING	1	
15	5VY-17446-00	PLATE	1	
16	90110-06027	BOLT, HEXAGON SOCKET HEAD	3	
17	5VY-17402-00	DRIVE AXLE ASSY	1	
18	93305–20605	.BEARING	1	
19	5VY-17442-00	.COLLAR, DISTANCE	1	
20	90387–31003	COLLAR	1	
21	5VY-17221-10	GEAR, 2ND WHEEL (33T)		
22	90209–28008	WASHER	3	
23	93440–31187	CIRCLIP	3	
24	5VY-17261-10	GEAR, 6TH WHEEL (33T)	1	
25	90387–28004	COLLAR	2	
26	5VY-17241-00	GEAR, 4TH WHEEL (35T)	1	 -
27	90214–29002	WASHER, CLAW	1	

FIG. 18 TRANSMISSION

C15



REF. 5VY7 PART NO. REMARKS DESCRIPTION NO. WASHER, CLAW 28 90214-28002 1 GEAR, 3RD WHEEL (37T) 29 5VY-17231-00 1 30 5VY-17251-00 GEAR, 5TH WHEEL (30T) 1 31 90387-25008 COLLAR 1 32 5VY-17211-00 GEAR,1ST WHEEL (38T) 1 33 93102-40330 OIL SEAL 1 34 93440-62032 CIRCLIP 1 35 3CV-17460-00 SPROCKET, DRIVE (17T) 1 36 90215-30233 WASHER, LOCK 1 37 90179-22003 NUT 1 38 90201–257H0 WASHER, PLATE 1 BEARING 39 93306-205A2 1 40 93440-52009 CIRCLIP 1

D2

FIG. 18 TRANSMISSION

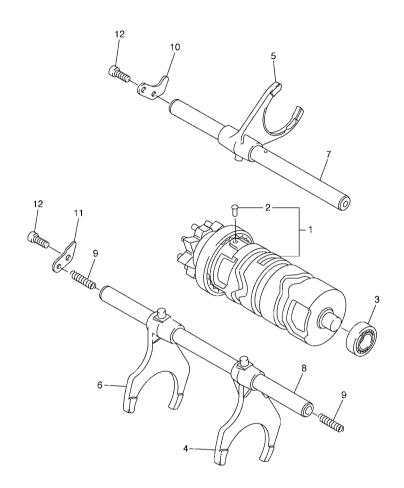
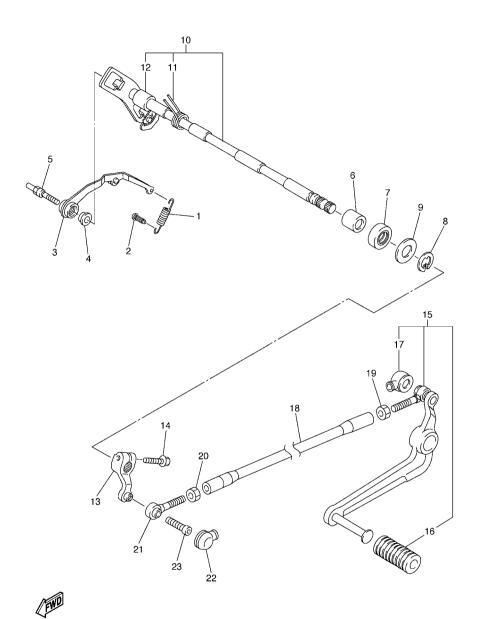


FIG. 19 SHIFT CAM & FORK

ref. No.	PART NO.	DESCRIPTION	5VY7			REMARKS
	5VY-18540-00	SHIFT CAM ASSY	_د			
2	136–18542–00	.POINT, NEUTRAL	1			
3	93306–00106	BEARING	1			
4	5VY-18511-01	FORK, SHIFT 1	1			
5	5VY-18512-01	FORK, SHIFT 2	1			
6	5VY-18513-01	FORK, SHIFT 3	 1	 -	- + -	
7	5VY-18531-00	BAR, SHIFT FORK GUIDE 1	1			
8	5VY-18535-00	BAR, SHIFT FORK GUIDE 2	1			
9	90501–064L1	SPRING, COMPRESSION	2			
10	5VY-18536-00	STOPPER, SHIFT BAR	1			
11	5VY-18562-00	PLATE, STOPPER 2	 1	 -	• + -	
12	90110-06018	BOLT, HEXAGON SOCKET HEAD	2			



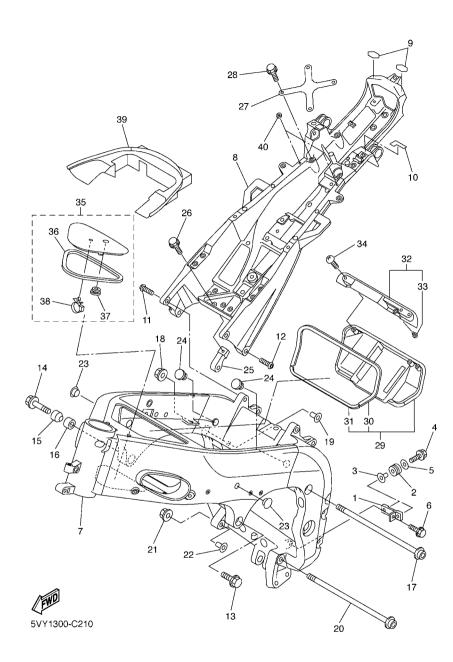


5VY1300-C200

1 5VY-18144-00 HANGER, SPRING 1 2 132-16346-00 HOOK, SPRING 1 3 5VY-18140-00 STOPPER LEVER ASSY 1 4 90387-0804S COLLAR 1 5 5VY-18127-00 STOPPER, SCREW 1 6 93317-11287 BEARING 2 7 93101-12004 OIL SEAL 1 8 99001-10600 CIRCLIP 1 9 90201-12575 WASHER, PLATE 2 10 5VY-18101-00 SHIFT SHAFT ASSY 1 11 90508-32020 .SPRING, TORSION 1 12 90387-1211D .COLLAR 1 13 5VY-18110-00 SHIFT PEDAL 1 14 95027-06020 BOLT, FLANGE 1 15 5VY-18110-00 SHIFT PEDAL 1 16 5EB-18173-00 .COVER, DUST 1 17 4XV-18154-00 .COVER, DUST 1 18 5VY-18110-00 NUT(COUNTER CLOCKWISE) 1 19 90170-06228 NUT(C	ref. No.	PART NO.	DESCRIPTION	5777		REMARKS
3 5VY-18140-00 STOPPER LEVER ASSY 1 4 90387-0804S COLLAR 1 5 5VY-18127-00 STOPPER, SCREW 1 6 93317-11287 BEARING 2 7 93101-12004 OIL SEAL 1 8 99001-10600 CIRCLIP 1 9 90201-12575 WASHER, PLATE 2 10 5VY-18101-00 SHIFT SHAFT ASSY 1 11 90508-32020 .SPRING, TORSION 1 12 90387-1211D .COLLAR 1 13 5VY-18112-00 ARM, SHIFT 1 14 95027-06020 BOLT, FLANGE 1 15 5VY-18110-00 SHIFT PEDAL ASSY 1 16 5EB-18113-00 .COVER, DUST 1 17 4XV-18154-00 .COVER, DUST 1 18 5VY-18116-00 NUT(COUNTER CLOCKWISE) 1 19 90170-06228 NUT(COUNTER CLOCKWISE) 1 12 5LV-18116-00 JOINT, ROD 1 1 12 5LV-18116-00	-	5VY-18144-00	HANGER, SPRING			
4 90387-0804S COLLAR 1 1 1 1 1 5 5VY-18127-00 STOPPER, SCREW 1 1 1 1 1 6 93317-11287 BEARING 2 1 1 1 1 1 7 93101-12004 OIL SEAL 1 1 1 1 1 1 1 8 99001-10600 CIRCLIP 1 <t< td=""><td>2 1</td><td>132–16346–00</td><td>HOOK, SPRING</td><td>1</td><td></td><td></td></t<>	2 1	132–16346–00	HOOK, SPRING	1		
5 5VY-18127-00 STOPPER, SCREW 1 6 93317-11287 BEARING 2 7 93101-12004 OIL SEAL 1 8 99001-10600 CIRCLIP 1 9 90201-12575 WASHER, PLATE 2 10 5VY-18101-00 SHIFT SHAFT ASSY 1 11 90508-32020 .SPRING, TORSION 1 12 90387-1211D .COLLAR 1 13 5VY-18112-00 ARM, SHIFT 1 14 95027-06020 BOLT, FLANGE 1 15 5VY-18110-00 SHIFT PEDAL ASSY 1 16 5EB-18113-00 .COVER, SHIFT PEDAL 1 17 4XV-18154-00 .COVER, DUST 1 18 5VY-18115-00 ROD, SHIFT 1 19 90170-06228 NUT(COUNTER CLOCKWISE) 1 20 95304-06700 NUT 1 21 5LV-18116-00 JOINT, ROD 1 1 22 4XV-18154-00 COVER, DUST 1	3 5	5VY-18140-00	STOPPER LEVER ASSY	1		
6 93317-11287 BEARING 2 7 93101-12004 OIL SEAL 1 8 99001-10600 CIRCLIP 1 9 90201-12575 WASHER, PLATE 2 10 5VY-18101-00 SHIFT SHAFT ASSY 1 11 90508-32020 .SPRING, TORSION 1 12 90387-1211D .COLLAR 1 13 5VY-18112-00 ARM, SHIFT 1 14 95027-06020 BOLT, FLANGE 1 15 5VY-18110-00 SHIFT PEDAL ASSY 1 16 5EB-18113-00 .COVER, SHIFT PEDAL 1 17 4XV-18154-00 .COVER, DUST 1 18 5VY-18115-00 ROD, SHIFT 1 19 90170-06228 NUT(COUNTER CLOCKWISE) 1 20 95304-06700 NUT 1 21 5LV-18116-00 JOINT, ROD 1 1 22 4XV-18154-00 COVER, DUST 1	4 9	90387–0804S	COLLAR	1		
7 93101-12004 OIL SEAL 1 8 99001-10600 CIRCLIP 1 9 90201-12575 WASHER, PLATE 2 10 5VY-18101-00 SHIFT SHAFT ASSY 1 11 90508-32020 .SPRING, TORSION 1 12 90387-1211D .COLLAR 1 13 5VY-18112-00 ARM, SHIFT 1 14 95027-06020 BOLT, FLANGE 1 15 5VY-18110-00 SHIFT PEDAL ASSY 1 16 5EB-18113-00 .COVER, SHIFT PEDAL 1 17 4XV-18154-00 .COVER, DUST 1 18 5VY-18115-00 ROD, SHIFT 1 19 90170-06228 NUT(COUNTER CLOCKWISE) 1 20 95304-06700 NUT 1 21 5LV-18116-00 JOINT, ROD 1 1 22 4XV-18154-00 COVER, DUST 1	55	5VY-18127-00	STOPPER, SCREW	1		
8 99001-10600 CIRCLIP 1 9 90201-12575 WASHER, PLATE 2 10 5VY-18101-00 SHIFT SHAFT ASSY 1 11 90508-32020 .SPRING, TORSION 1 12 90387-1211D .COLLAR 1 13 5VY-18112-00 ARM, SHIFT 1 14 95027-06020 BOLT, FLANGE 1 15 5VY-18110-00 SHIFT PEDAL ASSY 1 16 5EB-18113-00 .COVER, SHIFT PEDAL 1 17 4XV-18154-00 .COVER, DUST 1 18 5VY-18115-00 ROD, SHIFT 1 19 90170-06228 NUT(COUNTER CLOCKWISE) 1 20 95304-06700 NUT 1 21 5LV-18116-00 JOINT, ROD 1 1 22 4XV-18154-00 COVER, DUST 1	6 9	93317–11287	BEARING	2	· - - + -	
9 90201-12575 WASHER, PLATE 2 1 1 10 5VY-18101-00 SHIFT SHAFT ASSY 1 1 1 11 90508-32020 .SPRING, TORSION 1 1 1 12 90387-1211D .COLLAR 1 1 1 13 5VY-18112-00 ARM, SHIFT 1 1 1 14 95027-06020 BOLT, FLANGE 1 1 1 15 5VY-18110-00 SHIFT PEDAL ASSY 1 1 1 16 5EB-18113-00 .COVER, SHIFT PEDAL 1 1 1 17 4XV-18154-00 .COVER, DUST 1 1 1 18 5VY-18115-00 ROD, SHIFT 1 1 1 19 90170-06228 NUT(COUNTER CLOCKWISE) 1 1 1 20 95304-06700 NUT 1 1 1 1 21 5LV-18116-00 JOINT, ROD 1 1 1 1 1 22 4XV-18154-00 COVER, DUST 1 1 <	7 9	93101–12004	OIL SEAL	1		
10 5VY-18101-00 SHIFT SHAFT ASSY 1 1 1 11 90508-32020 .SPRING, TORSION 1 1 1 12 90387-1211D .COLLAR 1 1 1 13 5VY-18112-00 ARM, SHIFT 1 1 1 14 95027-06020 BOLT, FLANGE 1 1 1 15 5VY-18110-00 SHIFT PEDAL ASSY 1 1 1 16 5EB-18113-00 .COVER, SHIFT PEDAL 1 1 1 17 4XV-18154-00 .COVER, DUST 1 1 1 18 5VY-18115-00 ROD, SHIFT 1 1 1 19 90170-06228 NUT(COUNTER CLOCKWISE) 1 1 1 20 95304-06700 NUT 1 1 1 1 21 5LV-18116-00 JOINT, ROD 1 1 1 1 1 22 4XV-18154-00 COVER, DUST 1 1 1 1	8 9	99001–10600	CIRCLIP	1		
11 90508-32020 .SPRING, TORSION 1 12 90387-1211D .COLLAR 1 13 5VY-18112-00 ARM, SHIFT 1 14 95027-06020 BOLT, FLANGE 1 15 5VY-18110-00 SHIFT PEDAL ASSY 1 16 5EB-18113-00 .COVER, SHIFT PEDAL 1 17 4XV-18154-00 .COVER, DUST 1 18 5VY-18115-00 ROD, SHIFT 1 19 90170-06228 NUT(COUNTER CLOCKWISE) 1 20 95304-06700 NUT 1 21 5LV-18116-00 JOINT, ROD 1 1 22 4XV-18154-00 COVER, DUST 1	9 9	90201–12575	WASHER, PLATE	2		
12 90387-1211D .COLLAR 1 1 1 13 5VY-18112-00 ARM, SHIFT 1 1 1 14 95027-06020 BOLT, FLANGE 1 1 1 15 5VY-18110-00 SHIFT PEDAL ASSY 1 1 1 16 5EB-18113-00 .COVER, SHIFT PEDAL 1 1 1 1 17 4XV-18154-00 .COVER, DUST 1 1 1 1 1 18 5VY-18115-00 ROD, SHIFT 1 1 1 1 1 19 90170-06228 NUT(COUNTER CLOCKWISE) 1 1 1 1 20 95304-06700 NUT 1 1 1 1 1 21 5LV-18116-00 JOINT, ROD 1 1 1 1 1 1 22 4XV-18154-00 COVER, DUST 1 1 1 1 1	10 5	5VY-18101-00	SHIFT SHAFT ASSY	1		
13 5VY-18112-00 ARM, SHIFT 1 1 1 1 1 14 95027-06020 BOLT, FLANGE 1 <t< td=""><td>11 9</td><td>90508–32020</td><td>.SPRING, TORSION</td><td></td><td>· - - + -</td><td></td></t<>	11 9	90508–32020	.SPRING, TORSION		· - - + -	
14 95027-06020 BOLT, FLANGE 1 1 1 1 15 5VY-18110-00 SHIFT PEDAL ASSY 1 1 1 1 1 16 5EB-18113-00 .COVER, SHIFT PEDAL 1 1 1 1 1 1 1 17 4XV-18154-00 .COVER, DUST 1 </td <td>12 9</td> <td>90387–1211D</td> <td>.COLLAR</td> <td>1</td> <td></td> <td></td>	12 9	90387–1211D	.COLLAR	1		
15 5VY-18110-00 SHIFT PEDAL ASSY 1 <td< td=""><td>13 5</td><td>5VY-18112-00</td><td>ARM, SHIFT</td><td>1</td><td></td><td></td></td<>	13 5	5VY-18112-00	ARM, SHIFT	1		
16 5EB-18113-00 .COVER, SHIFT PEDAL 1	14 9	95027–06020	BOLT, FLANGE	1		
17 4XV-18154-00 .COVER, DUST 1 </td <td>15 5</td> <td>5VY-18110-00</td> <td>SHIFT PEDAL ASSY</td> <td>1</td> <td></td> <td></td>	15 5	5VY-18110-00	SHIFT PEDAL ASSY	1		
18 5VY-18115-00 ROD, SHIFT 1 1 19 90170-06228 NUT(COUNTER CLOCKWISE) 1 1 20 95304-06700 NUT 1 1 21 5LV-18116-00 JOINT, ROD 1 1 1 22 4XV-18154-00 COVER, DUST 1 1	16 5	5EB-18113-00	.COVER, SHIFT PEDAL		· - - + -	
19 90170-06228 NUT(COUNTER CLOCKWISE) 1 20 95304-06700 NUT 1 21 5LV-18116-00 JOINT, ROD 1 1 22 4XV-18154-00 COVER, DUST 1	17 4	4XV-18154-00	.COVER, DUST	1		
20 95304-06700 NUT 1 21 5LV-18116-00 JOINT, ROD 1 1 22 4XV-18154-00 COVER, DUST 1	18 5	5VY-18115-00	ROD, SHIFT	1		
21 5LV-18116-00 JOINT, ROD 1 22 4XV-18154-00 COVER, DUST	19 9	90170–06228	NUT(COUNTER CLOCKWISE)	1		
22 4XV-18154-00 COVER, DUST 1	20 9	95304–06700	NUT	1		
	21 5	5LV-18116-00	JOINT, ROD 1		· - - + -	
23 90111-06019 BOLT 1	22 4	4XV-18154-00	COVER, DUST	1		
	23 9	90111-06019	BOLT	1		
				_ _	_	

D4

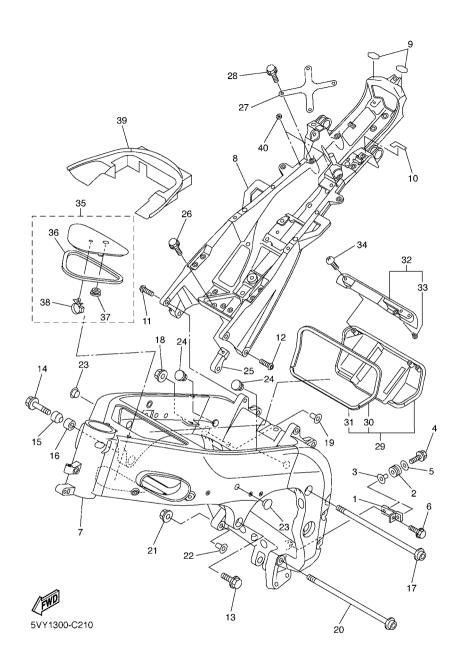
FIG. 20 SHIFT SHAFT



ref No.	PART NO.	DESCRIPTION	5047	REMARKS
1	5VY-2116J-00	BRACKET 7	1	
2	90480-14005	GROMMET	2	
3	90387-063E6	COLLAR	2	
4	95027–06020	BOLT, FLANGE	2	
5	90201-06M31	WASHER, PLATE	2	
6	95024-06012	BOLT, FLANGE	1	-+-
7	5VY-21110-01	FRAME COMP.	1	
8	5VY-21190-00	REAR FRAME COMP.	1	
9	5VY-21268-00	SEAL	2	
10	5VY-21269-00	SEAL	1	
11	90149–10015	SCREW	2 2	-+-
12	90149–10017	SCREW	2	
13	95024–10040	BOLT, FLANGE	1	
14	95024–10045	BOLT, FLANGE	1	
15	5VY-21414-00	BOSS, ENGINE MOUNT	1	
16	5VY-21424-00	BOSS, ENGINE MOUNT	1	-+-
17	90110-10005	BOLT, HEXAGON SOCKET HEAD	1	
18	90179–10696	NUT	1	
19	5EB-21495-00	BOLT, ENGINE ADJUSTING	1	
20	90110-10005	BOLT, HEXAGON SOCKET HEAD	1	
21	90179–10696	NUT		-+-
22	5EB-21495-00	BOLT, ENGINE ADJUSTING	1	
23	90338–15004	PLUG	2	
24	90338–23004	PLUG	2	
25	5VY-21435-00	BRACKET, MUFFLER 1	1	
26	90109–06056	BOLT	1	-+-
27	5VY-21131-00	BRACKET	1	

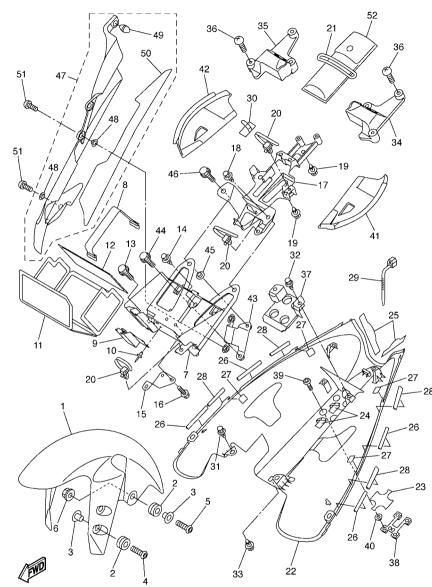
D5

FIG. 21 FRAME



ref No.		DESCRIPTION	5VY7	REMARKS
-	95827-06016	BOLT, FLANGE	4	
29	5VY-2110M-00	COVER ASSY	1	
30	5VY-2174X-00	.DAMPER	1	
31	5VY-21746-00	.DAMPER	1	
32	5VY-2131P-00	COVER PLATE COMP.	1	
33	90338–06018	.PLUG		- + -
34	90167–05080	SCREW, TAPPING	3	
35	5VY-2110M-10	COVER ASSY	1	
36	5VY-2174Y-00	.DAMPER	1	
37	90480-01333	.GROMMET	1	
38	90464–16006	.CLAMP		-+-
39	5VY-2117R-00	COVER 4	1	
40	5SL-84753-00	DAMPER	2	
				- + -
				_ + _

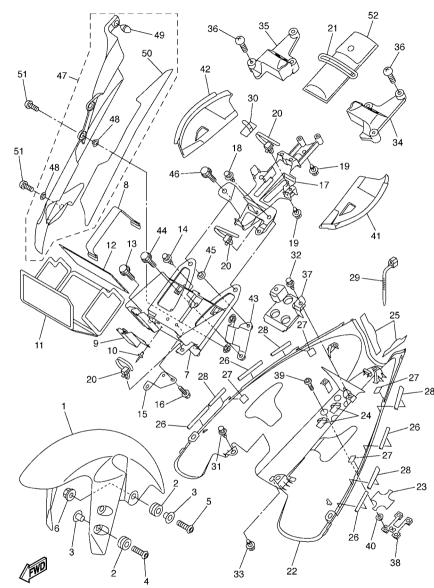
FIG. 21 FRAME



5VY1300-C220

FIG. 22 FENDER

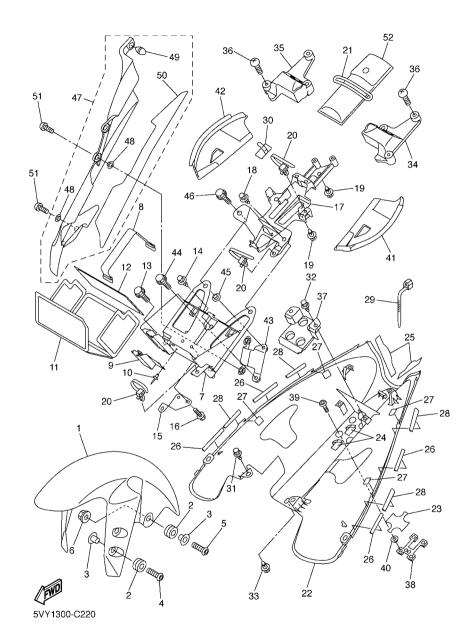
ref No.	PART NO	DESCRIPTION	5/Y7	REMARKS
	5PW-21511-00-P3	FENDER, FRONT	1	UR DRMK
	5PW-21511-00-P1	FENDER, FRONT	1	UR DPBMC
	5PW-21511-00-P5	FENDER, FRONT	1	UR BS4
2	90480-12072	GROMMET	6	
3	90387–065J6	COLLAR	6	
4	90111-06043	BOLT		- + -
5	90111-06030	BOLT	2	
6	95707–06500	NUT, FLANGE	2	
7	5VY-8212B-00	BOX, BATTERY 1	1	
8	133-82131-00	BAND, BATTERY	1	
9	5VY-21617-00	BRACKET, FENDER		- + -
10	90267–32161	RIVET, BLIND	4	
11	5VY-82122-00	SEAT, BATTERY	1	
12	5VY-82123-00	SEAT, BATTERY	1	
13	90109–06043	BOLT	2	
14	90269-07076	RIVET		- + -
15	5VY-2164G-00	STAY 2	1	
16	95827-06016	BOLT, FLANGE	2	
17	5VY-8212C-00	BOX, BATTERY 2	1	
18	90269–07076	RIVET	1	
19	90269–07077	RIVET		- + -
20	90464–12036	CLAMP	3	
21	4XV-21376-00	BAND, TOOL	1	
22	5VY-21611-00-P0	FENDER, REAR	1	UR DRMK
	5VY-21611-00-P1	FENDER, REAR	1	UR DPBMC
	5VY-21611-00-P3	FENDER, REAR		- + - - <u>-</u>
23	5VY-21669-00	SEAL	1	



5VY1300-C220

FIG. 22 FENDER

ref No.	PART NO.	DESCRIPTION	5VY7		REMARKS
24	90465-04020	CLAMP	2		
25	5VY-21639-00	DAMPER 2	2		
26	5PW-21732-00	SEAL 1	4		
27	1UF-15379-00	SEAL, CRANKCASE	4		
28	5VY-21732-00	SEAL 1	4		
29	90464–13073		2	- - -	
30	90465–04020	CLAMP	1		
31	90269–06081	RIVET	2		
32	90269–06081	RIVET	2		
33	90269–07077	RIVET	1		
34	5VY-2163A-00	COVER, REAR FENDER 1	1	+	
35	5VY-2163E-00	COVER, REAR FENDER 2	1		
36	97707–50014	SCREW, TAPPING	6		
37	5VY-21652-00	PROTECTOR	1		
38	5VY-2161G-00	BRACKET 6	1		
39	90111-06052	BOLT	4	+	
40	90387–06071	COLLAR	4		
41	5VY-2164K-00	PATCH 5	1		
42	5VY-2164L-00	PATCH 6	1		
43	5VY-2164F-00	STAY 1	1		
44	90119-05011	BOLT, WITH WASHER		+	
45	90387–05017	COLLAR	1		
46	90119–05193	BOLT, WITH WASHER	1		
47	5VY-27490-00	PROTECTOR ASSY	1		
48	90387–0603J	.COLLAR	4		
49	5VY-14757-00	.DAMPER, MUFFLER 2	1	- - - +	
50	5VY-2838G-00	.SEAT 1	1		



REF. PART NO.	DESCRIPTION	5VY7	REMARKS
51 90149-06298	SCREW	4	
52 5VY-28100-00	TOOL KIT	1	

FIG. 22 FENDER

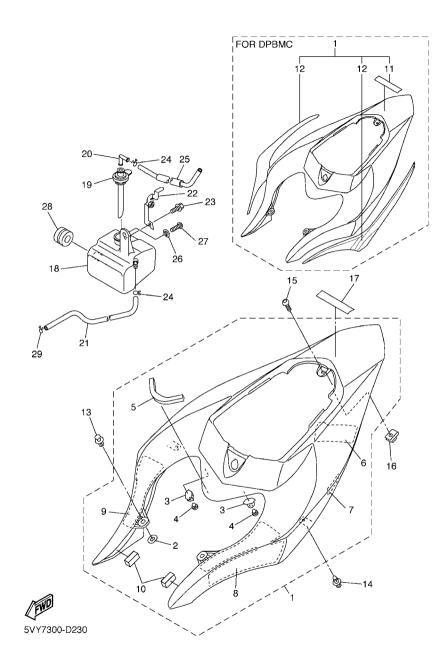
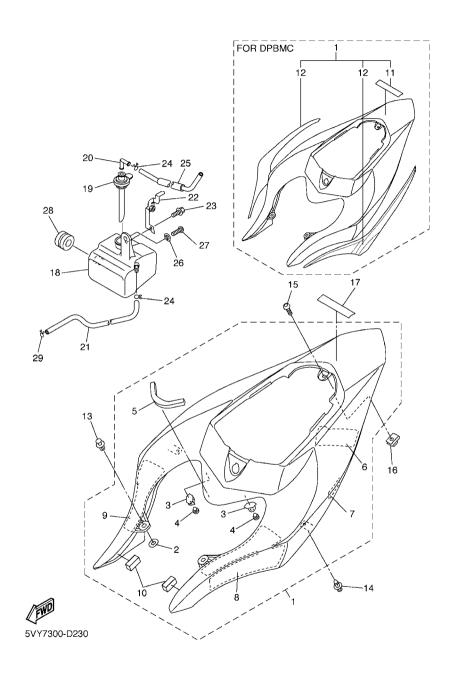


FIG. 23 SIDE COVER

REF. NO.	PART NO.	DESCRIPTION	5VY7	REMARK
1	5VY-21710-01-P0	SIDE COVER ASSY 1	1	UR DRMK
	5VY-Y2171-11-P1	COVER, SIDE 1	1	UR DPBMC
	5VY-21710-01-P3	SIDE COVER ASSY 1	1	UR BS4
2	5PW-2174X-00	.DAMPER	2	
3	5VY-2172E-00	.STAY, SIDE COVER 1	2	
4	90338-06018	.PLUG		• + -
5	5VY-21747-00	.DAMPER	1	
6	1JK-21735-00	.SEAL 2	1	
7	5PW-21732-00	.SEAL 1	1	
8	5VY-2172P-00	.SEAT, 1	1	
9	5VY-2173P-00	.SEAT, 2		• + -
10	1UJ–21717–00	.DAMPER	2	
11	99241-00080	.EMBLEM, YAMAHA	1	FOR DPBMC
12	5VY-2173L-00	.GRAPHIC SET 1	1	FOR DPBMC
13	90269–07076	RIVET	2	
14	90269-06011	RIVET		• + -
15	90111–05007	BOLT	1	
16	90183–05076	NUT, SPRING	1	
17	99244–00080	EMBLEM, YAMAHA	1	UR FOR DR
	99246-00080	EMBLEM, YAMAHA	1	UR FOR BS
18	5VY-21871-00	TANK, RECOVERY		• + -
19	5VY-21875-00	CAP	1	
20	26H-21828-00	ELBOW	1	
21	90445–08022	HOSE	1	
22	5VY-21843-00	STAY, 4	1	
23	90105-06052	BOLT, FLANGE		· + -
24	90467–08075	CLIP	2	



ref. No.	PART NO.	DESCRIPTION	SVY7	REMARKS
	90445–087K6	HOSE (L700)	1	
26	90387-062M9	COLLAR	1	
27	92017–06012	BOLT, BUTTON HEAD	1	
28	90480–20001	GROMMET	1	
29	90467–08075	CLIP	1	
				· -
-				
<u> </u>				1

FIG. 23 SIDE COVER

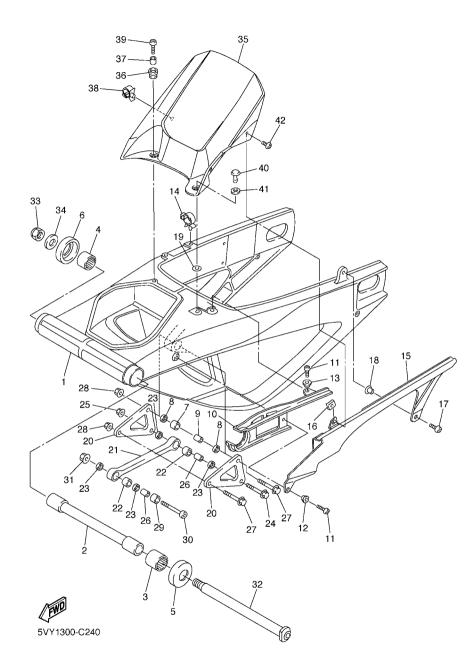


FIG. 24 REAR ARM

ref. No.	PART NO.	DESCRIPTION		5VY7			REMARKS
1	5VY-22110-00	REAR ARM COMP.		1			
2	5VY-22184-00	BUSH		1			
3	93317–52865	BEARING		1			
4	93317–428U8	BEARING		1			
5	5VY-22128-00	COVER, THRUST 1		1			
6	5VY-22128-10	COVER, THRUST 1		1	 		
7	93315–31758	BEARING		1			
8	93109–17071	OIL SEAL		2			
9	90387-1012A	COLLAR		1			
10	5VY-22151-00	SEAL, GUARD		1			
11	92017–06016	BOLT, BUTTON HEAD		2	 	-	
12	90387–062X0	COLLAR		1			
13	90387–06066	COLLAR		1			
14	90464–16011	CLAMP		1			
15	5VY-22311-00	CASE, CHAIN		1			
16	90183-05076	NUT, SPRING	-	1	 		
17	90149–06298	SCREW		1			
18	90387–07717	COLLAR		1			
19	5VY-22873-00	SEAL 1		1			
20	5VY-2217A-00	ARM, RELAY		2			
21	5VY-2217M-00	ARM 1		1	 	-	
22	93315–31758	BEARING		2			
23	93109–17071	OIL SEAL		4			
24	90105–10017	BOLT, FLANGE		1			
25	95607–10200	NUT, U FLANGE		1			
26	90387–1012A	COLLAR		2	 	-	
27	90105-10017	BOLT, FLANGE		2			

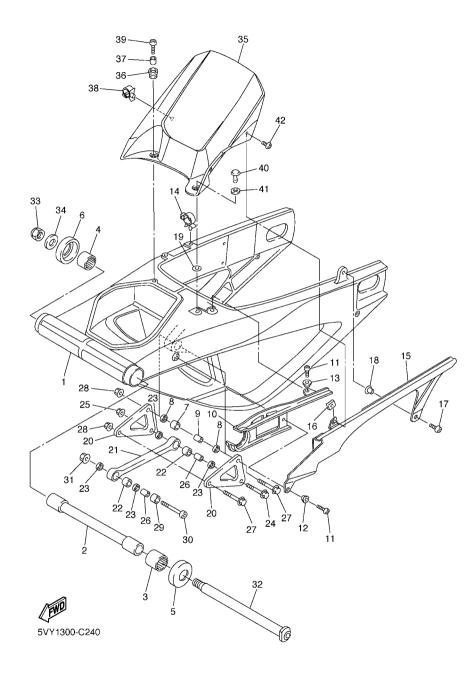
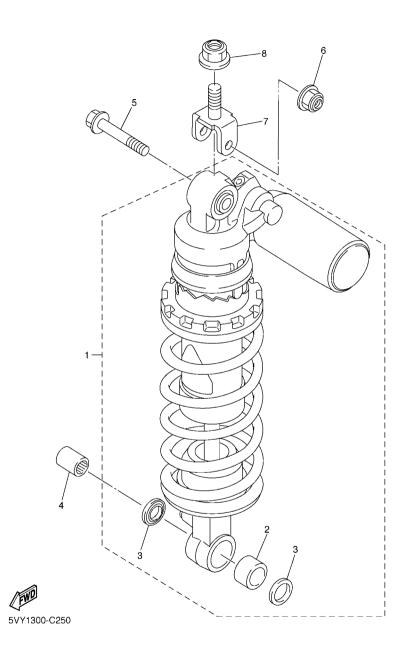


FIG. 24 REAR ARM

ref No.	PART NO.	DESCRIPTION	5//7				REMARKS
	95607-10200	NUT, U FLANGE	1				
29	90387-1013U	COLLAR					
30	90110-10011	BOLT, HEXAGON SOCKET HEAD		I			
31	95607-10200	NUT, U FLANGE		I			
32	5VY-22141-00	SHAFT, PIVOT		I			
33	90185–18167	NUT, SELF-LOCKING		-	 	· - -	
34	90201-18013	WASHER, PLATE		I			
35	5VY-21650-00	REAR FENDER COMP.		I			
36	90480-12005	GROMMET	:	2			
37	90387–06057	COLLAR	:	2			
38	90464–16012	CLAMP			 	· - -	
39	90149–06302	SCREW	:	2			
40	90269–08002	RIVET		I			
41	5PW-28372-00	DAMPER		I			
42	90111-05003	BOLT					
			-		 	· _ _	



ref. No.	PART NO.	DESCRIPTION	5/Y7	REMARKS
1	5VY-22210-00	SHOCK ABSORBER ASSY, REAR	1	
2	93315–31758	.BEARING	1	
3	93109–17071	.OIL SEAL	2	
4	90387-1012A	COLLAR	1	
5	90105-10017	BOLT, FLANGE	1	
6	95607–10200	NUT, U FLANGE		- + -
7	5SL-22219-00	BRACKET, UPPER	1	
8	95607–14200	NUT, SELF-LOCKING	1	
				- + -
				- + -

FIG. 25 REAR SUSPENSION

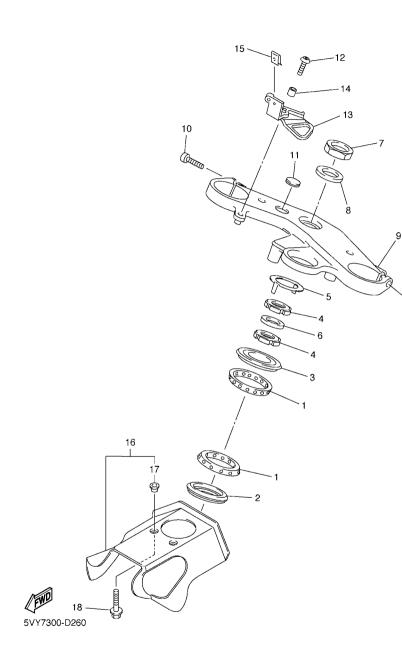


FIG. 26 STEERING

10

ref. No.	PART NO.	DESCRIPTION	5//7	REMARK
	93399–99932	BEARING	2	
2	3FV-23462-00	SEAL, STEERING	1	
3	4XV–23415–01	COVER, BALL RACE 1	1	
4	90179–30691	NUT	2	
5	4XV-23418-00	WASHER, SPECIAL	1	
6	90202–30235	WASHER, PLATE		+ -
7	90170–28419	NUT	1	
8	90201–281U8	WASHER, PLATE	1	
9	5VY-23435-00	CROWN, HANDLE	1	
10	91314–08030	BOLT	2	
11	4XV–2341B–00	EMBLEM		+ -
12	90111–06041	BOLT	1	
13	5VY-26292-10	STAY	1	
14	90387–06057	COLLAR	1	
15	90183–050A0	NUT, SPRING	1	
16	5VY-23808-00	STRG, COVER. ASSY		+ -
17	90387–0611K	.COLLAR	2	
18	90109–065G4	BOLT	2	
				+ -
				+ -
_				

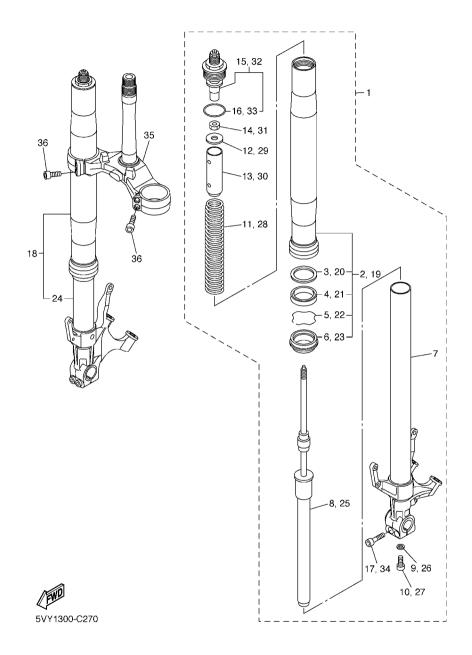
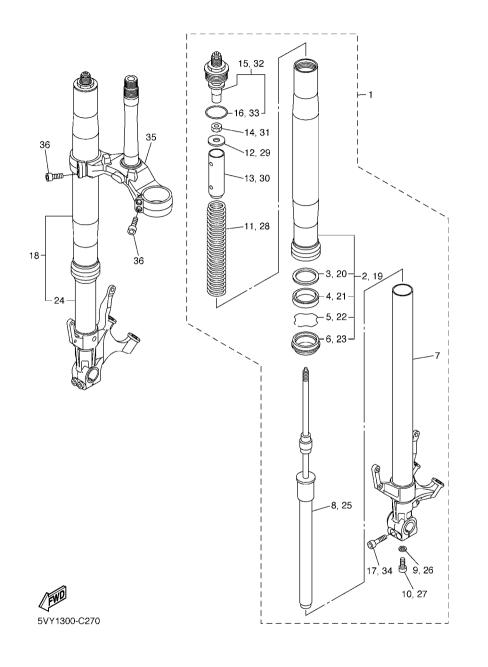


FIG. 27 FRONT FORK

REF. NO.	PART NO.	DESCRIPTION	100	11 10				REMARKS
1	5VY-23102-00	FRONT FORK ASSY (L.H)		1				
2	5VY-23136-00	.TUBE, OUTER		1				
3	5PW-23146-00	WASHER, OIL SEAL		1				
4	4PU-23145-01	OIL SEAL		1				
5	4V4–23153–L0	RING, SNAP		1				
6	4PU-23144-00	SEAL, DUST	-	1	-	-	+ -	
7	5VY-23110-00	.INNER TUBE COMP.1		1				
8	5VY-23170-00	.CYLINDER COMP., FRONT FORK		1				
9	509–23158–L0	.GASKET		1				
10	5UX-23181-00	.BOLT, HEXAGON SOCKET HEAD		1				
11	5VY-23141-00	.SPRING, FRONT FORK	-	1	-	-	+ -	
12	5VY-12277-00	WASHER		1				
13	5VY-23118-00	.SPACER		1				
14	3LC-23357-00	.NUT		1				
15	5VY-23111-00	.BOLT, CAP		1				
16	3XJ–23147–L0	O-RING	-	1	-	-		
17	91314–08040	.BOLT		2				
18	5VY-23103-00	FRONT FORK ASSY (R.H)		1				
19	5VY-23136-00	.TUBE, OUTER		1				
20	5PW-23146-00	WASHER, OIL SEAL		1				
21	4PU-23145-01	OIL SEAL	-	1	-	-	+ -	
22	4V4–23153–L0	RING, SNAP		1				
23	4PU-23144-00	SEAL, DUST		1				
24	5VY-23120-00	.INNER TUBE COMP.2		1				
25	5VY-23170-00	.CYLINDER COMP., FRONT FORK		1				
26	509–23158–L0	.GASKET	-	1	-	-	+ -	
27	5UX-23181-00	.BOLT, HEXAGON SOCKET HEAD		1				



ref No.	PART NO.	DESCRIPTION		5747			REMARKS
	5VY-23141-00	.SPRING, FRONT FORK		1			
29	5VY-12277-00	.WASHER		1			
30	5VY-23118-00	.SPACER		1			
31	3LC-23357-00	.NUT		1			
32	5VY-23111-00	.BOLT, CAP		1			
33	3XJ–23147–L0	O-RING	-	1		- + -	
34	91314–08040	.BOLT		2			
35	5VY-23340-00	UNDER BRACKET COMP.		1			
36	91314–08030	BOLT		4			
			-	• - -		- + -	
			-	•		- + -	
						_	
			-	• + -	-	- † -	

FIG. 27 FRONT FORK

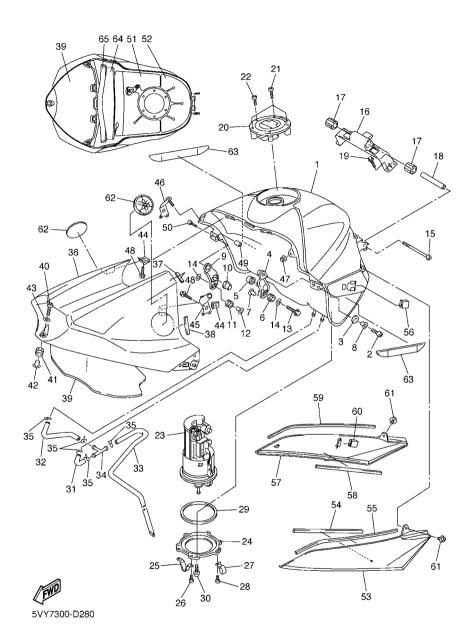


FIG. 28 FUEL TANK

ref No.	PART NO.	DESCRIPTION	5VY7				REMARKS
1	5VY-YK241-30-P0	FUEL TANK COMP.	1				UR DRMK
	5VY-YK241-30-P1	FUEL TANK COMP.	1				UR DPBMC
	5VY-YK241-M0-P2	FUEL TANK COMP.	1				UR BS4
2	91317–06016	BOLT	2				
3	5VY-24183-00	DAMPER, LOCATING 3	2				
4	5VY-24191-00		1		- -	+ -	
5	5VY-24181-00	DAMPER, LOCATING 1	1				
6	90480-10542	GROMMET	1				
7	90387–066Y6	COLLAR	1				
8	90387–061U9	COLLAR	2				
9	5VY-24192-00	BRACKET, FUEL TANK 2	1			+ -	
10	5VY-24181-00	DAMPER, LOCATING 1	1				
11	90480-10542	GROMMET	1				
12	90387–066Y6	COLLAR	1				
13	95027–06030	BOLT, FLANGE	2				
14	90201-06063	WASHER, PLATE	2	-	-	+ -	
15	91317–06090	BOLT	1				
16	5VY-2413Y-00	BRACKET, TANK FITTING	1				
17	5SL-24183-00	DAMPER, LOCATING 3	2				
18	90387–06055	COLLAR	1				
19	95027–06020	BOLT, FLANGE	4	-	-	+ -	
20	5JJ-24602-00	CAP ASSY	1				
21	90110-05112	BOLT, HEXAGON SOCKET HEAD	3				
22	91317–05010	BOLT	1				
23	5PW-13907-01	FUEL PUMP COMP.	1				
24	5VY-24491-00	BRACKET, FUEL PUMP	1		- -	+ -	
		BRACKET, FUEL TANK 2					

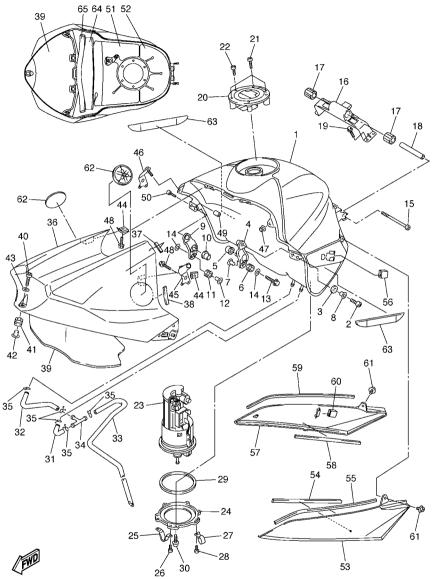


FIG. 28 FUEL TANK 5VY7 PART NO. DESCRIPTION REMARKS 26 98907-05008 SCREW, BIND 2 CLAMP 27 90461-10010 1 SCREW, BINDING 28 90154-05012 1 29 5JW-24486-00 O-RING 1 30 90110-05014 BOLT, HEXAGON SOCKET HEAD 6 31 5VY-24315-00 PIPE 5 1 32 5VY-24316-00 PIPE 6 1 33 5VY-24317-00 PIPE 7 1 34 90413-07007 WAY 3 1 35 90467-09006 CLIP 5

1

1

1

2

2

1

1

1

1

1

4

1

1

2

4

2

2

UR DRMK

UR DPBMC

UR BS4

5VY7300-D280

|--|

REF.

NO.

36 5VY-2171A-01-P0

37 5VY-2414J-00

38 4XV-2834E-00

39 5VY-24145-00

40 91314-06025

41 90480-12314

42 90387-065J6

43 90201-06M30

44 90183-05074

45 5VY-24117-00

46 5VY-24118-00

47 95707-05500

48 90105-05002

49 90179-05523

50 98907-05014

5VY-2171A-01-P1

5VY-2171A-01-P3

COVER, TOP

COVER, TOP

COVER, TOP

DAMPER 1

GROMMET

WASHER, PLATE

STAY, FUEL TANK 3

STAY, FUEL TANK 4

NUT, SPRING

NUT, FLANGE

BOLT, FLANGE

SCREW, BIND

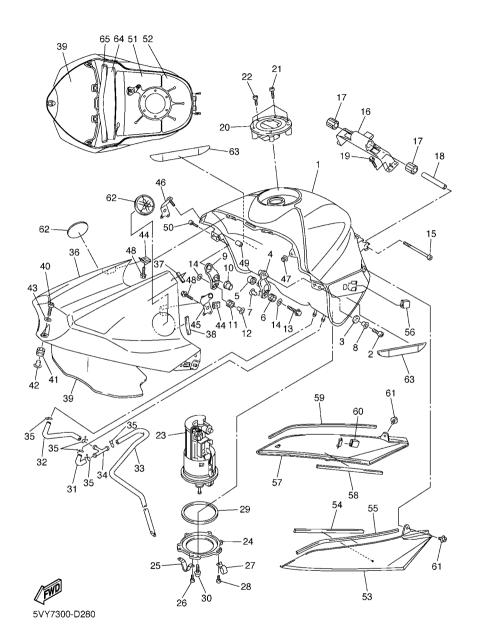
NUT

COLLAR

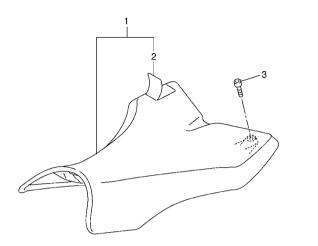
BOLT

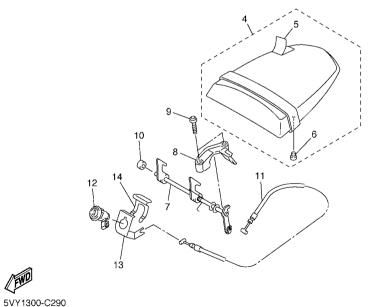
DAMPER, PLATE 2

DAMPER, SIDE COVER



REF. NO.	PART NO.	DESCRIPTION	5/Y7	REMARKS
51	5VY-2414N-00	DAMPER, PLATE 4	1	
52	5VY-2414P-00	DAMPER, PLATE 5	1	
53	5VY-24129-01	COVER, SIDE 1	1	
54	5PW-2414J-00	DAMPER, PLATE 2	1	
55	5PW-2414H-00	DAMPER, PLATE 1	1	
56	5PW-2411J-01	DAMPER, SIDE COVER		• + -
57	5VY-24139-01	COVER, SIDE 2	1	
58	5PW-2414J-00	DAMPER, PLATE 2	1	
59	5PW-2414H-00	DAMPER, PLATE 1	1	
60	5PW-2411J-01	DAMPER, SIDE COVER	1	
61	90159-05015	SCREW, WITH WASHER		• + -
62	5PW-2413B-00	EMBLEM	2	
63	5VY-2414K-00	DAMPER, PLATE 3	2	
64	5VY-2414R-00	DAMPER, PLATE 6	1	
65	5VY-2414H-00	DAMPER, PLATE 1	1	






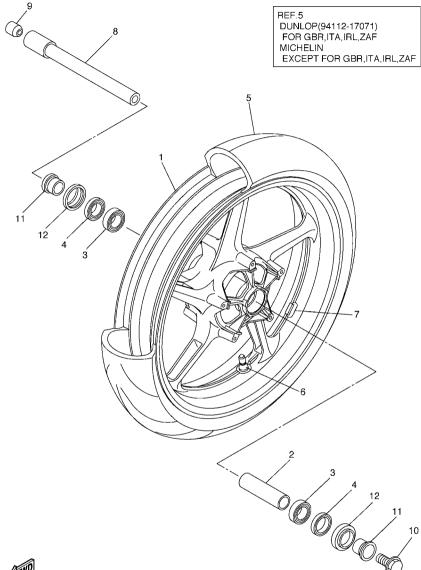


FIG. 29 SEAT



Y-25168-00-98		5VY7				REMARKS
	CAST WHEEL, FRONT	1				FOR DRMK, DPBMC
Y-25168-00-P0	CAST WHEEL, FRONT	1				FOR BS4
V-25117-00	SPACER, BEARING	1				
306–00420	BEARING	2				
106–28043	OIL SEAL	2				
112–17071	TIRE(120/70 ZR17M/C 58W D218F)	1	· _		-	
*	TIRE(120/70 ZR17M/C 58W PILOT)	1				UR LM MICHELIN
900–00030	VALVE, RIM (TR412)	1				TAIHEIYO
IT-25398-00	BALANCER, WHEEL (10G)	1				UN
IT-25398-10	BALANCER, WHEEL (20G)	1				UN
IT-25398-20	BALANCER, WHEEL (30G)	1	· -		-	UN
W-25181-00	AXLE, WHEEL	1				
W-25188-00	САР	1				
105–14002	BOLT, FLANGE	1				
V-25186-00	COLLAR, WHEEL	2				
V-25118-00	COVER, HUB DUST	2	·		-	
			-	-	-	
	306-00420 106-28043 112-17071 * 900-00030 T-25398-00 T-25398-10 T-25398-20 W-25181-00 W-25181-00 W-25188-00 105-14002 V-25186-00	306-00420 BEARING 106-28043 OIL SEAL 112-17071 TIRE(120/70 ZR17M/C 58W D218F) * TIRE(120/70 ZR17M/C 58W D1218F) * TIRE(120/70 ZR17M/C 58W PILOT) * TIRE(120/70 ZR17M/C 58W PILOT) 900-00030 VALVE, RIM (TR412) T-25398-00 BALANCER, WHEEL (10G) T-25398-10 BALANCER, WHEEL (20G) T-25398-20 BALANCER, WHEEL (30G) W-25181-00 AXLE, WHEEL W-25188-00 CAP 105-14002 BOLT, FLANGE V-25186-00 COLLAR, WHEEL	306-00420 BEARING 2 106-28043 OIL SEAL 2 112-17071 TIRE(120/70 ZR17M/C 58W D218F) 1 * TIRE(120/70 ZR17M/C 58W D218F) 1 * TIRE(120/70 ZR17M/C 58W D1LOT) 1 900-00030 VALVE, RIM (TR412) 1 T-25398-00 BALANCER, WHEEL (10G) 1 T-25398-10 BALANCER, WHEEL (20G) 1 T-25398-20 BALANCER, WHEEL (30G) 1 W-25181-00 AXLE, WHEEL 1 W-25188-00 CAP 1 105-14002 BOLT, FLANGE 1 V-25186-00 COLLAR, WHEEL 2	306-00420 BEARING 2 106-28043 OIL SEAL 2 112-17071 TIRE(120/70 ZR17M/C 58W D218F) 1 * TIRE(120/70 ZR17M/C 58W PILOT) 1 * TIRE(120/70 ZR17M/C 58W PILOT) 1 900-00030 VALVE, RIM (TR412) 1 T-25398-00 BALANCER, WHEEL (10G) 1 T-25398-10 BALANCER, WHEEL (20G) 1 W-25181-00 AXLE, WHEEL 1 W-25188-00 CAP 1 105-14002 BOLT, FLANGE 1 V-25186-00 COLLAR, WHEEL 2	306-00420 BEARING 2 2 1 106-28043 OIL SEAL 2 1 1 112-17071 TIRE(120/70 ZR17M/C 58W D218F) 1 1 1 * TIRE(120/70 ZR17M/C 58W PILOT) 1 1 1 1 900-00030 VALVE, RIM (TR412) 1 1 1 1 T-25398-00 BALANCER, WHEEL (10G) 1 1 1 1 T-25398-10 BALANCER, WHEEL (20G) 1 1 1 1 V-25181-00 AXLE, WHEEL (30G) 1 1 1 1 W-25181-00 CAP 1 1 1 1 1 N05-14002 BOLT, FLANGE 1 1 1 1 1 1	306-00420 BEARING 2 2 106-28043 OIL SEAL 2 1 112-17071 TIRE(120/70 ZR17M/C 58W D218F) 1 1 * TIRE(120/70 ZR17M/C 58W PILOT) 1 1 900-00030 VALVE, RIM (TR412) 1 1 T-25398-00 BALANCER, WHEEL (10G) 1 1 T-25398-10 BALANCER, WHEEL (20G) 1 1 W-25181-00 AXLE, WHEEL (30G) 1 1 W-25188-00 CAP 1 1 N05-14002 BOLT, FLANGE 1 1 V-25186-00 COLLAR, WHEEL 2 1

5VY7300-D300

FIG. 30 FRONT WHEEL

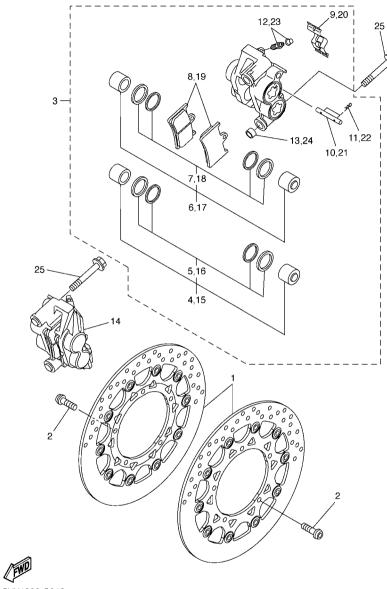
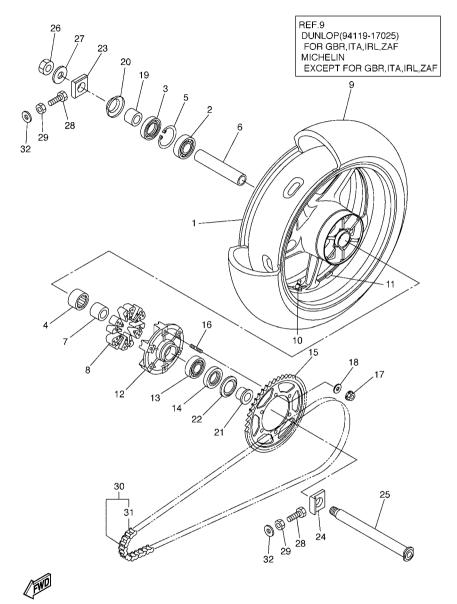




FIG. 31 FRONT BRAKE CALIPER

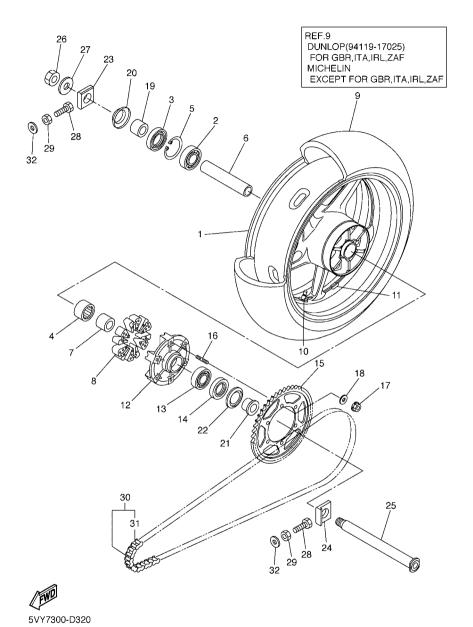
ref. No. Part	NO. DESCRIPTION	5//7	REMARKS
1 5VY-2581T-0	00 DISK BRAKE ASSY	2	
2 90149-06043	SCREW	10	
3 5VY-2580T-0	00 CALIPER ASSY (LEFT)	1	
4 5PW-W0057-	-00 .PISTON ASSY, CALIPER	1	
5 5PW-W0047-	-00CALIPER SEAL KIT	1	
6 5PW-W0057-	-10 .PISTON ASSY, CALIPER		+ -
7 5PW–W0047-	-10CALIPER SEAL KIT	1	
8 5VY-W0045-	00 .BRAKE PAD KIT	1	
9 4SV-25919-0	0 .SUPPORT, PAD	1	
10 4SV-25924-0	0.PIN, PAD	1	
11 3GM-25925-	00 .CLIP		+ -
12 1J3-W0048-0	00 .BLEED SCREW KIT	1	
13 5VY-2583B-0	00 .PIN, KNOCK	2	
14 5VY-2580U-0	00 CALIPER ASSY (RIGHT)	1	
15 5PW-W0057-	-00 .PISTON ASSY, CALIPER	1	
16 5PW-W0047-	-00CALIPER SEAL KIT		+ -
17 5PW-W0057-	-10 .PISTON ASSY, CALIPER	1	
18 5PW-W0047-	-10CALIPER SEAL KIT	1	
19 5VY-W0045-	00 .BRAKE PAD KIT	1	
20 4SV-25919-0	0 .SUPPORT, PAD	1	
21 4SV-25924-0	0PIN, PAD		+ -
22 3GM-25925-	00 .CLIP	2	
23 1J3–W0048–0	00 .BLEED SCREW KIT	1	
24 5VY-2583B-0	00 .PIN, KNOCK	2	
25 90401-10012	BOLT, UNION	4	
			+ -





REF.		DESCRIPTION	5VY7			REMARKS
1	5VY-25338-00-98	CAST WHEEL, REAR	1			FOR DRMK,DPB
	5VY-25338-00-P0	CAST WHEEL, REAR	1			FOR BS4
2	93306–20531	BEARING	1			
3	93106-40013	OIL SEAL	1			
4	93317–43580	BEARING	1			
5	93420-61M07	CIRCLIP		· _ - ·	- -+	
6	5PW-25317-00	SPACER, BEARING	1			
7	4XV-25383-00	COLLAR, WHEEL	1			
8	5VX-25364-00	DAMPER	6			
9	94119–17025	TIRE (190/50 ZR17M/C 73W D218)	1			UR DUNLOP
		TIRE(190/50 ZR17M/C 73W PILOT)	1		- +	UR LM MICHELI
10	93900-00030	VALVE, RIM (TR412)	1			TAIHEIYO
11	5MT-25398-00	BALANCER, WHEEL (10G)	1			UN
	5MT-25398-10	BALANCER, WHEEL (20G)	1			UN
	5MT-25398-20	BALANCER, WHEEL (30G)	1			UN
12	5SL-25366-00	СLUTCH, НИВ	1		- +	
13	93306–20531	BEARING	1			
14	93106-40013	OIL SEAL	1			
15	5VY-25445-20	SPROCKET, DRIVEN (45T)	1			
16	90116-10485	BOLT, STUD	6			
17	90185-10009	NUT, SELF-LOCKING	6		- +	
18	90201-10021	WASHER, PLATE	6			
19	5PW-25377-00	COLLAR, WHEEL	1			
20	5PW-25367-00	COVER, HUB DUST	1			
21	5SL-25376-00	COLLAR, WHEEL	1			
22	5SL-25367-00	COVER, HUB DUST	1	· - - ·	- -+	
23	5VY-25388-00	PULLER, CHAIN 1	1			

FIG. 32 REAR WHEEL



ref. No.	PART NO.	DESCRIPTION	5VY7		REMARKS
24	5VY-25389-00	PULLER, CHAIN 2	1		
25	5SL-25381-00	AXLE, WHEEL	1		
26	90185–24165	NUT, SELF-LOCKING	1		
27	90201-257R5	WASHER, PLATE	1		
28	90101–08766	BOLT	2		
29	95307–08600	NUT		+	
30	94582–10116	CHAIN (DID50VA8-116L)	1		
31	94682–05031	.JOINT, CHAIN (DID 50VA8-ZJ)	1		
32	90201-086P8	WASHER, PLATE	2		
			- - -	+	
			- -	+	
			- -	+	
			- -	+	

FIG. 32 REAR WHEEL

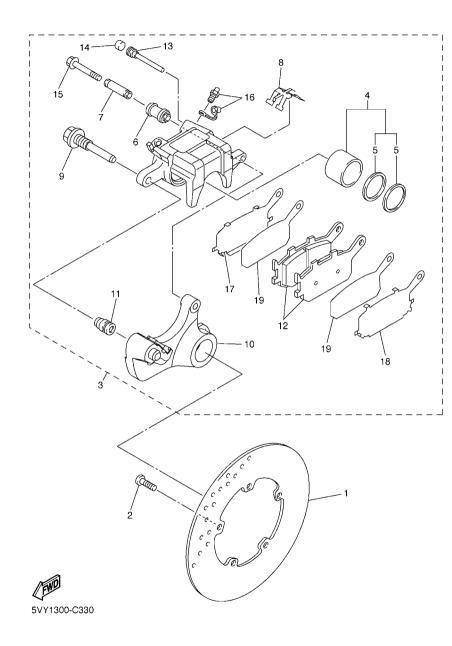
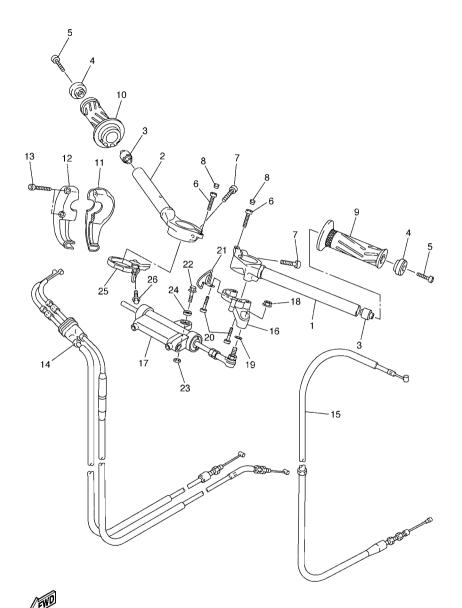


FIG. 33 REAR BRAKE CALIPER

ref. No.	PART NO.	DESCRIPTION	5/Y7	REMARKS
	5SL-2582W-00	DISK, REAR BRAKE 2	1	
2	90149–08009	SCREW	5	
3	5VY-2580W-00	CALIPER ASSY, REAR 2	1	
4	5VY-W0057-00	.PISTON ASSY, CALIPER	1	
5	5SL-W0047-00	CALIPER SEAL KIT	1	
6	5SL-25917-00	.BOOT, CALIPER		• + -
7	5SL-25838-00	.SLEEVE, CALIPER	1	
8	5SL-25919-00	.SUPPORT, PAD	1	
9	5SL-25914-00	.PIN, SLIDE	1	
10	5VY-25921-50	.BRACKET, SUPPORT	1	
11	3JD-25917-00	.BOOT, CALIPER		+
12	5VX-W0046-00	.BRAKE PAD KIT 2	1	
13	8CR-25924-00	.PIN, PAD	1	
14	5DH-25916-00	.PLUG	1	
15	5SL-25926-00	.BOLT	1	
16	1UY-W0048-00	.BLEED SCREW KIT		• + -
17	5SL-25827-00	.SHIM, CALIPER	1	
18	5SL-25827-10	.SHIM, CALIPER	1	
19	5SL-25828-00	.SHIM, CALIPER	2	
			- - - -	• + -
				+-



5VY7 1 5VY-26121-00 HANDLEBAR (LEFT) 1 2 5VY-26122-00 HANDLEBAR (RIGHT) 1 3 4XV-23434-00 HOLDER, DAMPER 2 4 5PW-26246-00 END, GRIP 2 5 91317-06025 BOLT 2 6 91317-06025 BOLT 2 7 91314-08030 BOLT 2 8 2H9-23469-00 CAP, BOLT 2 9 4YR-26241-02 GRIP (LEFT) 1 10 4YR-26240-02 **GRIP ASSY** 1 CAP, GRIP UPPER 11 5VY-26281-00 1 12 3XW-26282-01 CAP, GRIP LOWER 1 13 90110-05018 BOLT, HEXAGON SOCKET HEAD 2 14 5VY-26302-01 THROTTLE CABLE ASSY 1 15 5VY-26335-01 CABLE, CLUTCH 1 16 5VY-23495-00 STAY, DAMPER 1 17 5VY-23490-00 HANDLEBAR SHIMMY DAMPER ASSY 1 NUT, SELF-LOCKING 18 95607-08200 1 19 90201-08M09 WASHER, PLATE 1 20 90110-06181 BOLT, HEXAGON SOCKET HEAD 3 21 5VY-23389-00 GUIDE, CABLE 1 22 95807-08030 BOLT, FLANGE 1 23 90201-08676 WASHER, PLATE 1 24 5VY-26398-00 WASHER 1 25 5VY-2631E-00 WIRE GUIDE ASSY.,1 1 26 90110-05014 BOLT, HEXAGON SOCKET HEAD 1

REMARKS

5VY7300-D340

FIG. 34 STEERING HANDLE & CABLE

DESCRIPTION

PART NO.

REF.

NO.

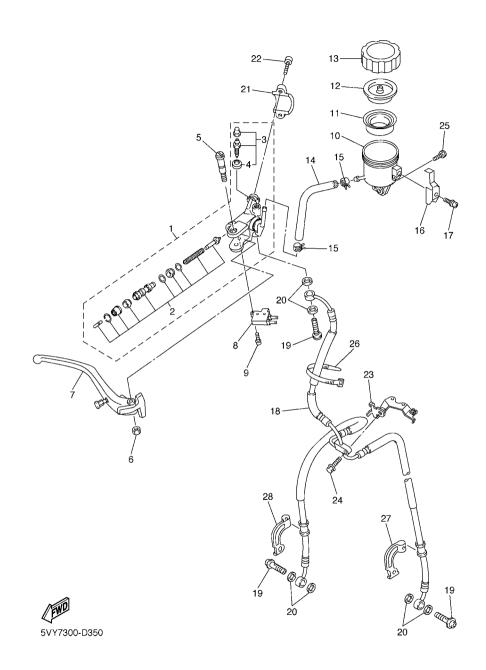


FIG. 35 FRONT MASTER CYLINDER

ref No.	PART NO.	DESCRIPTION	5747		REMARKS
1	5VY-W2587-10	MASTER CYLINDER SUB ASSY	1		
2	5VY-W0041-00	.CYLINDER KIT, MASTER	1		
3	5VY-W0048-00	.BLEED SCREW KIT	1		
4	5VY-25975-00	SEAL 1	1		
5	5VY-2589F-01	BOLT, LEVER	1		
6	5VS-2586F-00	NUT, COVER		 - +	· - ·
7	5VY-83922-00	LEVER 2	1		
8	4HM-83980-00	FRONT STOP SWITCH ASSY	1		
9	5VS-2585H-00	SCREW,SET	1		
10	5SL-25894-20	TANK, RESERVOIR	1		
11	5VY-25854-00	DIAPHRAGM, RESERVOIR		 - +	
12	5VY-25855-00	BUSH,DIAPHRAGM	1		
13	5VY-25852-00	CAP, RESERVOIR	1		
14	5VY-25895-10	HOSE, RESERVOIR	1		
15	90467-120A3	CLIP	2		
16	5VY-2589G-00	HOLDER		 - +	· _
17	5VY-2589H-00	SCREW	1		
18	5VY-25872-00	HOSE, BRAKE 1	1		
19	90401-10172	BOLT, UNION	3		
20	90201–10118	WASHER, PLATE	6		
21	5VS-25867-00	BRACKET, MASTER CYLINDER	1	 - +	
22	5VS-26332-00	BOLT	2		
23	5VY-23377-00	BRACKET, HORN	1		
24	90105–06041	BOLT, FLANGE	1		
25	90149–05244	SCREW	1		
26	3MA-82591-00	BAND	2	 -	
27	5VY-25875-00	HOLDER, BRAKE HOSE 1	1		

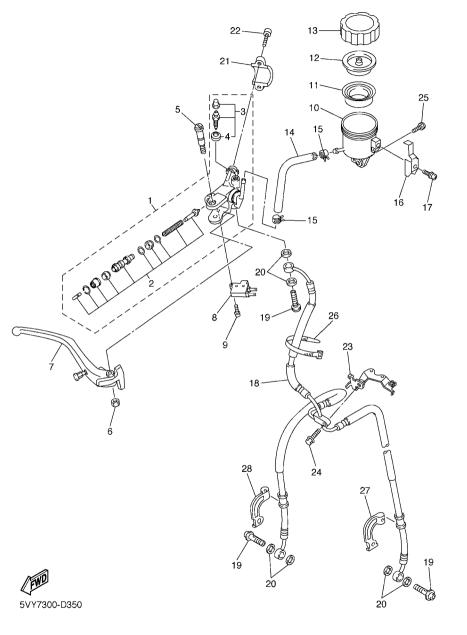


FIG. 35 FRONT MASTER CYLINDER

REF. NO. PART N	NO. DESCRIPTIC	N	5VY7		REMARK
28 5VY-25876-00	HOLDER, BRAKE HO	DSE 2	1		
				- - + -	
			- -	_ _ + _	
			_	_	
 					
				- -+-	
1					

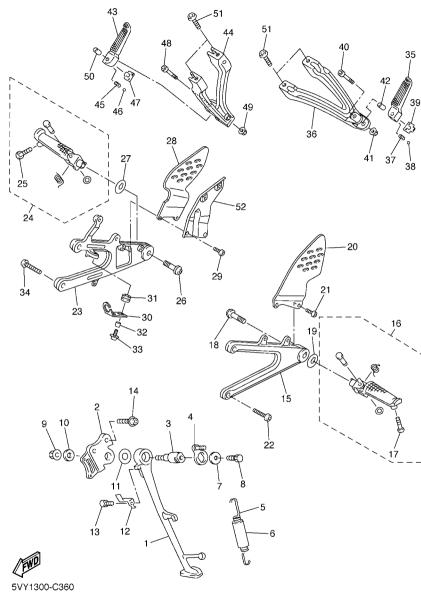
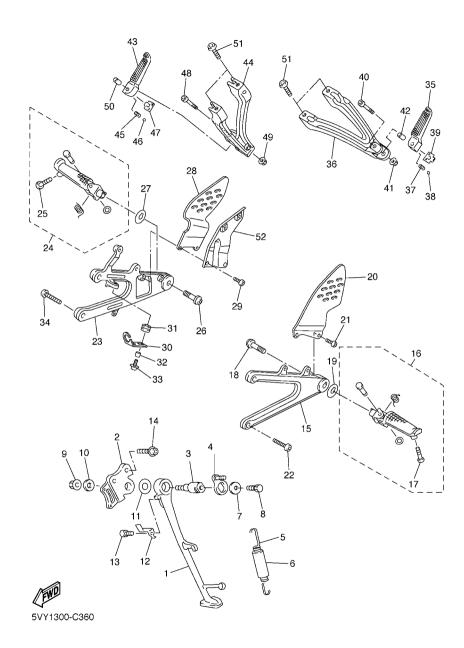


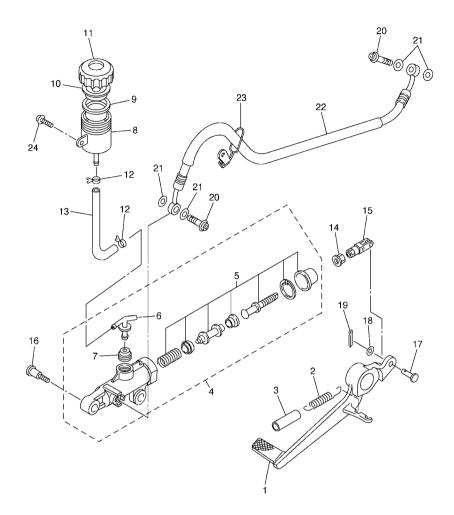
FIG. 36 STAND & FOOTREST

ref No.	PART NO.	DESCRIPTION	5/17			REMARKS
1	5VY-27311-00	STAND, SIDE	1			
2	5JJ-27321-00	BRACKET, SIDE STAND	1			
3	4NX-27351-00	GUIDE, SIDE STAND	1			
4	5PW-27352-00	HOOK, SIDE STAND	1			
5	90506-18008	SPRING, TENSION	1			
6	90445–19002	HOSE (L60)	1			
7	90201-081R9	WASHER, PLATE	1			
8	90101-08662	BOLT	1			
9	95607–10200	NUT, U FLANGE	1			
10	90201–101J1	WASHER, PLATE	1			
11	90201–146F9	WASHER, PLATE			-	
12	5JJ-27315-00	LINK, SIDE STAND	1			
13	91317–06012	BOLT	1			
14	90109–10002	BOLT	2			
15	5VY-27442-01	BRACKET 2	1			
16	5VY-27410-00	FRONT FOOTREST ASSY (LEFT)				
17	90109-083E0	.BOLT	1			
18	90109–103A9	BOLT	1			
19	90214-10002	WASHER, CLAW	1			
20	5VY-27445-00	PLATE 1	1			
21	90111-06003	BOLT	2			
22	90109-085G6	BOLT	2			
23	5VY-27443-01	BRACKET 3	1			
24	5VY-27420-00	FRONT FOOTREST ASSY (RIGHT)	1			
25	90109-083E0	.BOLT	1			
26	90109–103A9	BOLT		-		
27	90214-10002	WASHER, CLAW	1			



REF. 5VY7 PART NO. DESCRIPTION REMARKS NO. 28 5VY-27446-00 PLATE 2 1 SCREW 29 90149-06304 2 30 5VY-2144G-00 STAY, STOP SWITCH 1 31 90480-12607 GROMMET 1 32 90387-06023 COLLAR 1 33 90159-06150 SCREW, WITH WASHER 1 34 90109-085G6 BOLT 2 35 5JJ-27431-00 FOOTREST, REAR 1 1 36 5VY-2741L-00 **BRACKET 4** 1 37 90501-12743 SPRING, COMPRESSION 1 38 93501-04011 BALL 1 39 5JJ-27437-00 WASHER, SPECIAL 1 BOLT 40 91314-06035 1 41 95604-06200 NUT, U FLANGE 1 42 90387-06697 COLLAR 1 FOOTREST, REAR 2 43 5JJ-27441-00 1 44 5VY-2742L-00 **BRACKET 5** 1 45 90501-12743 SPRING, COMPRESSION 1 46 93501-04011 BALL 1 47 5JJ-27437-00 WASHER, SPECIAL 1 48 91314-06035 BOLT 1 NUT, U FLANGE 49 95604-06200 1 50 90387-06697 COLLAR 1 51 92017-08020 BOLT, BUTTON HEAD 4 52 5VY-27425-00 BRACKET, FOOTREST 2 1

FIG. 36 STAND & FOOTREST

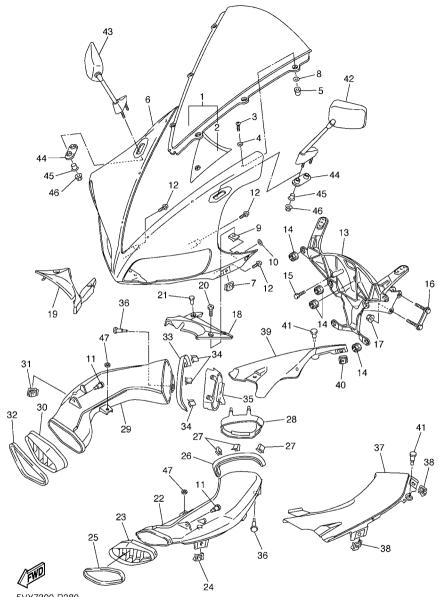


ref No.		DESCRIPTION	5747				REMARKS
1	5VY-27211-00	PEDAL, BRAKE	1				
2	90506–20193	SPRING, TENSION	1				
3	90446-15386	HOSE	1				
4	5SL-2583V-00	RR. MASTER CYLINDER ASSY.	1				
5	5SL-W0042-50	.CYLINDER KIT, MASTER	1				
6	5SL-2582A-00		1	-	 		
7	4BP-2585F-00	.BUSH	1				
8	5SL-25894-00	TANK, RESERVOIR	1				
9	5SL-25854-00	DIAPHRAGM, RESERVOIR	1				
10	5SL-25855-00	BUSH,DIAPHRAGM	1				
11	5SL-25852-00	CAP, RESERVOIR	1	-	 		
12	90467-010A0	CLIP	2				
13	5VY-25895-00	HOSE, RESERVOIR	1				
14	95307–08700	NUT	1				
15	5SL-27222-00	JOINT	1				
16	90109-06013	BOLT	2	-	 		
17	91701–06018	PIN, CLEVIS	1				
18	92907–06200	WASHER	1				
19	91401–16012	PIN, COTTER	1				
20	90401-10172	BOLT, UNION	2				
21	90201-10118	WASHER, PLATE	4	-	 	+ -	
22	5VY-25874-01	HOSE, BRAKE	1				
23	5VY-25886-00	HOLDER, BRAKE HOSE	1				
24	90159–06056	SCREW, WITH WASHER	1				

5VY1300-C370

F4

FIG. 37 REAR MASTER CYLINDER



5VY7300-D380

FIG. 38 COWLING 1

ref No.	PART NO.	DESCRIPTION	5VY7		REMARKS
1	5VY-Y2881-00	WINDSHIELD	1		
2	5VY-2832P-00	.GRAPHIC 18	1		
3	90150-05024	SCREW, ROUND HEAD	6		
4	90202-05123	WASHER, PLATE	6		
5	90179–05523	NUT	6		
6	5VY-2835G-00-P0	BODY, FRONT UPPER 1	1		
	5VY-2835G-00-P1	BODY, FRONT UPPER 1	1		UR DPBMC
	5VY-2835G-00-P3	BODY, FRONT UPPER 1	1		UR BS4
7	5PW-2177L-00	PLATE, SPRING	2		
8	5JJ-2834W-00	PROTECTOR 2	6		
9	90183–05074	NUT, SPRING	2		
10	5VY-2834V-00	PROTECTOR 1	2		
11	90269–07007	RIVET	2		
12	90160-05007	SCREW, ROUND TAPPING	5		
13	5VY-28356-00	STAY 1	1		
14	4XV-83513-00	DAMPER	9		
15	91317–05012	BOLT	1		
16	4XV-28336-00	PLATE	1		
17	95607–08200	NUT, SELF-LOCKING	2		
18	5VY-2837L-01	PANEL, CONSOLE 1	1		
19	5VY-2837M-01	PANEL, CONSOLE 2	1		
20	90154–05013	SCREW, BINDING	2		
21	90269-06001	RIVET	2		
22	5VY-2838N-00-P0	DUCT 1	1		UR FOR DRMK, DPBMC
	5VY-2838N-00-P2	DUCT 1	1		UR FOR BS4
23	5VY-2837N-00	GRILL, AIR INTAKE 1	1		
24	5PW-2177L-00	PLATE, SPRING	1		

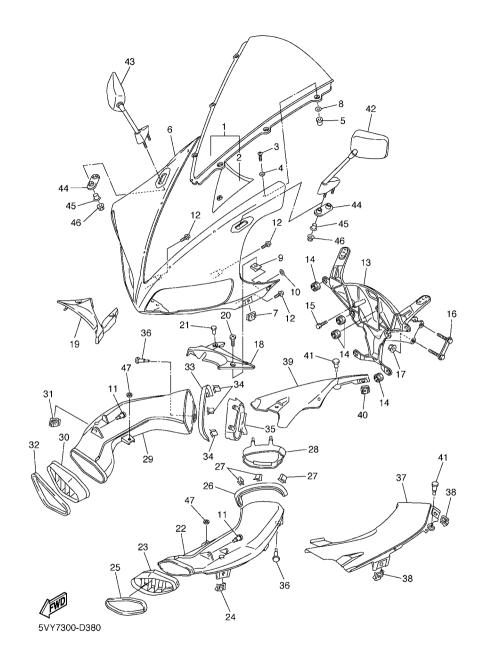


FIG. 38 COWLING 1

ref No.	PART NO.	DESCRIPTION	5747		REMARKS
25	5VY-28346-00	MOLE 2	1		
26	5VY-2834E-00	DAMPER 1	1		
27	1FK-2171H-00	GUIDE	3		
28	5VY-28371-00	DAMPER	1		
29	5VY-2838R-00-P0	DUCT 2	1		UR FOR DRMK, DPBMC
	5VY-2838R-00-P2	DUCT 2		- - ·	UR FOR BS4
30	5VY-2837R-00	GRILL, AIR INTAKE 2	1		
31	5PW-2177L-00	PLATE, SPRING	1		
32	5VY-28346-00	MOLE 2	1		
33	5VY-2834F-00	DAMPER	1		
34	1FK-2171H-00	GUIDE	3		
35	5VY-28372-00	DAMPER	1		
36	90269–07007	RIVET	2		
37	5VY-2837V-00	GRILL, AIR OUTLET 1	1		
38	5PW-2177L-00	PLATE, SPRING	2		
39	5VY-2837W-00	GRILL, AIR OUTLET 2		-	
40	5PW-2177L-00	PLATE, SPRING	2		
41	90269-06081	RIVET	4		
42	5VY-26280-00	REAR VIEW MIRROR ASSY (LEFT)	1		
43	5VY-26290-00	REAR VIEW MIRROR ASSY (RIGHT)	1		
44	5VY-26298-00	PLATE, MIRROR FITTING 1	2	-	
45	90387–06372	COLLAR	4		
46	90176–06055	NUT, CROWN	4		
47	5SL-84753-00	DAMPER	2		
				- - ·	

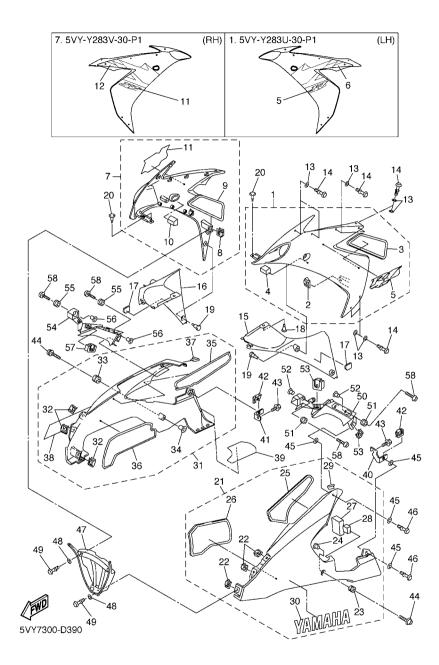


FIG. 39 COWLING 2

ref. No.	PART NO.	DESCRIPTION	5//7	REMARKS
	5VY-Y283U-00-P0	PANEL ASSEMBLY 1	1	UR DRMK
	5VY-Y283U-30-P1	PANEL ASSEMBLY 1	1	UR DPBMC
	5VY-Y283U-40-P3	PANEL ASSEMBLY 1	1	UR MBM3 FOR BS4
2	5PW-2177L-00	.PLATE, SPRING	1	
3	5VY-2848H-00	.SEAT	1	
4	5VY-28322-00	.STAY 2		- + -
5	5VY-2834C-00	.EMBLEM 1	1	UR FOR DRMK
	5VY-2836C-10	.EMBLEM	1	UR FOR DPBMC
	5VY-2834C-20	.EMBLEM 1	1	UR FOR BS4
6	5VY-28391-10	.GRAPHIC 1	1	FOR DPBMC
7	5VY-Y283V-00-P0	PANEL ASSEMBLY 2		
	5VY-Y283V-30-P1	PANEL ASSEMBLY 2	1	UR DPBMC
	5VY-Y283V-40-P3	PANEL ASSEMBLY 2	1	UR MBM3 FOR BS4
8	5PW-2177L-00	.PLATE, SPRING	1	
9	5VY-2848K-00	.SEAT 2	1	
10	5VY-28332-00	.STAY, LEG SHIELD		- + -
11	5VY-2835C-00	.EMBLEM 2	1	UR FOR DRMK
	5VY-2837C-10	.EMBLEM	1	UR FOR DPBMC
	5VY-2835C-20	.EMBLEM 2	1	UR FOR BS4
12	5VY-28392-10	.GRAPHIC 2	1	FOR DPBMC
13	2TK-21757-00	WASHER, SPECIAL 1		- + -
14	5PW-28386-00	HEAD	14	
15	5VY-2836K-00	PANEL, INNER 1	1	
16	5VY-2836L-00	PANEL, INNER 2	1	
17	5VY-28494-00	HOOK 3	2	
18	90269–07077	RIVET		- + -
19	90269–06081	RIVET	4	

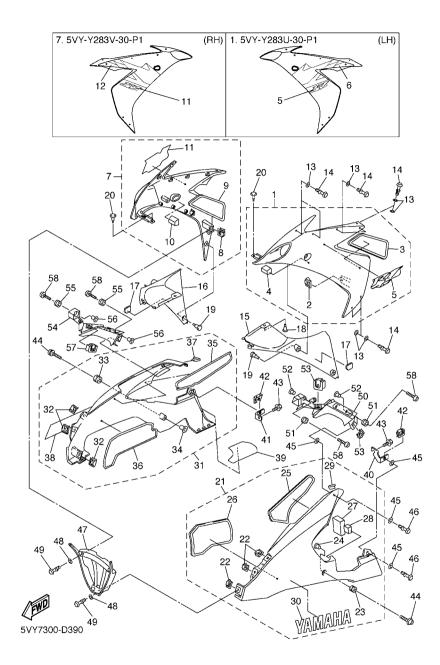


FIG. 39 COWLING 2

ref. No.	PART NO.	DESCRIPTION	5/17		REMARKS
20	90269–07077	RIVET	2		
21	5VY-Y2808-00-P0	COVER ASSY, UNDER	1		UR MBL2 FOR DRMK
	5VY-Y2808-20-P1	COVER ASSY, UNDER	1		UR DPBMC
	5VY-Y2808-10-P2	COVER ASSY, UNDER	1		UR BS4
22	5PW-2177L-00	.PLATE, SPRING	3		
23	90480-12596	.GROMMET		-+-	
24	90387–065J6	.COLLAR	1		
25	5VY-2848L-00	.SEAT 3	1		
26	5VY-2848N-00	.SEAT 5	1		
27	5VY-2837J-00	.DAMPER 5	1		
28	5VY-2837K-00	.DAMPER 6		-+-	
29	5VY-28307-00	.SEAL	1		
30	5JJ-2153E-10	.EMBLEM, YAMAHA	1		UR FOR DRMK
	5JJ-2153E-00	.EMBLEM, YAMAHA	1		UR FOR DPBMC
	5JJ-2153E-20	.EMBLEM, YAMAHA	1		UR FOR BS4
31	5VY-Y2809-00-P0	COVER ASSY 2, UNDER		- + -	UR MBL2 FOR DRMK
	5VY-Y2809-20-P1	COVER ASSY 2, UNDER	1		UR DPBMC
	5VY-Y2809-10-P2	COVER ASSY 2, UNDER	1		UR BS4
32	5PW-2177L-00	.PLATE, SPRING	3		
33	90480-12596	.GROMMET	1		
34	90387–065J6	.COLLAR		- + -	
35	5VY-2848M-00	.SEAT 4	1		
36	5VY-2848P-00	.SEAT 6	1		
37	5VY-28307-00	.SEAL	1		
38	5JJ-2153E-10	.EMBLEM, YAMAHA	1		UR FOR DRMK
	5JJ-2153E-00	.EMBLEM, YAMAHA		- + -	
	5JJ-2153E-20	.EMBLEM, YAMAHA	1		UR FOR BS4


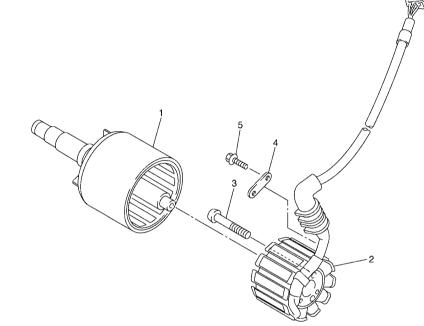


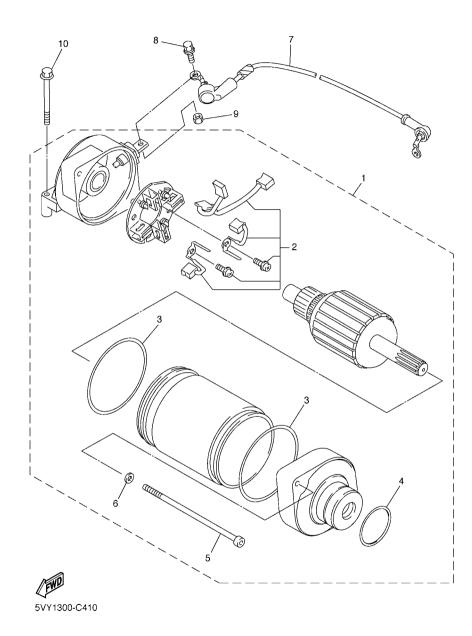
FIG.	39	COWLING 2	
------	----	-----------	--

ref. No.	PART NO.	DESCRIPTION	5/47	REMARKS
39 5	5VY-2848R-00	SEAT 7	1	
40 5	5VY-2836A-00	BRACKET 1	1	
41 5	5VY-2836E-00	BRACKET 2	1	
42 5	5PW-2177L-00	PLATE, SPRING	2	
43 9	90109–06056	BOLT	2	
44 9	90149-06302	SCREW	2	+ -
45 2	2TK–21757–00	WASHER, SPECIAL 1	8	
46 5	5PW-28386-00	HEAD	4	
47 5	5VY-2836M-00	PANEL, INNER 3	1	
48 2	2TK-21757-00	WASHER, SPECIAL 1	4	
49 5	5PW-28386-00	HEAD		+ -
50 5	5VY-2117V-00	COVER 7	1	
51 9	90480–12596	GROMMET	3	
52 9	90387–065J6	COLLAR	3	
53 5	5PW-2177L-00	PLATE, SPRING	2	
54 5	5VY-2117W-00	COVER 8		+ -
55 9	90480–12596	GROMMET	3	
56 9	90387–065J6	COLLAR	3	
57 5	5PW-2177L-00	PLATE, SPRING	2	
58 9	90111–06030	BOLT	6	
				+
				+ -
٦				
				•

REF. NO. PART NO.	DESCRIPTION	5//7	REMARK
1 5VY-81450-00	ROTOR ASSY	1	
2 5VY-81410-00	STATOR ASSY	1	
3 90149–06035	SCREW	3	
4 5VY-15191-00	PLATE	1	
5 90105-06050	BOLT, FLANGE	1	
			+ -
			+-
			+
		_ _ _ _	+
			+
			+-







REF. NO.		DESCRIPTION	5VY7			REMARKS
1	5VY-81890-00	MOTOR ASSY	1			
2	5PW-81801-00	.BRUSH SET	1			
3	93210-55669	.O-RING	2			
4	93210-25711	.O-RING	1			
5	5PW-81846-00	.SCREW	2			
6	5PW-8181L-00	.WASHER, PLAIN	2	-	 	
7	5VY-8183G-00	CORD COMP.	1			
8	5PW-81828-00	BOLT 2	1			
9	95380–05700	NUT	1			
10	95027–06040	BOLT, FLANGE	2			
				-	 	

FIG. 41 STARTING MOTOR

F11

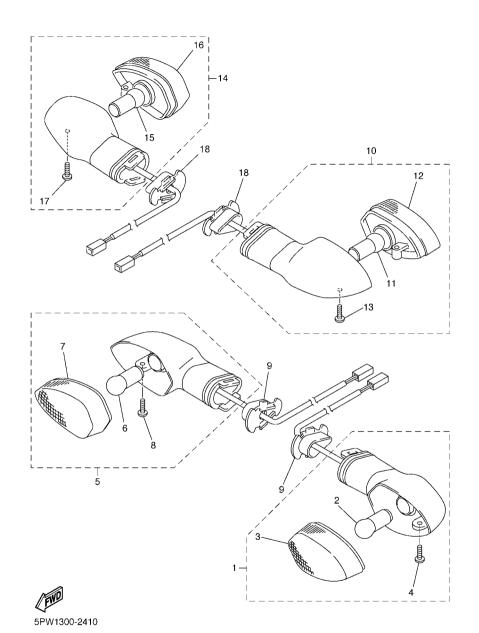


FIG. 4	2 FLASHER L	IGHT	
REF.	PART NO.	DESCRIPTION	

REF. NO.	PART NO.	DESCRIPTION	5VY7			REMARKS
1	5PW-83310-01	FRONT FLASHER LIGHT ASSY 1	1			
2	1KH-83311-00	.BULB (12V-10W)	1			
3	5PW-8333A-00	LENS COMP	1			
4	97706–04012	.SCREW, TAPPING	1			
5	5PW-83320-01	FRONT FLASHER LIGHT ASSY 2	1			
6	1KH-83311-00	.BULB (12V-10W)		- - -	+ -	
7	5PW-8334A-00	LENS COMP	1			
8	97706–04012	.SCREW, TAPPING	1			
9	5PW-83318-00	STAY, FLASHER 1	2			
10	5PW-83330-00	REAR FLASHER LIGHT ASSY 1	1			
11	1KH-83311-00	.BULB (12V-10W)		- - -	+ -	
12	5PW-8334A-00	LENS COMP	1			
13	97706–04012	.SCREW, TAPPING	1			
14	5PW-83340-00	REAR FLASHER LIGHT ASSY 2	1			
15	1KH-83311-00	.BULB (12V-10W)	1			
16	5PW-8333A-00	.LENS COMP		- - -	+ -	
17	97706-04012	.SCREW, TAPPING	1			
18	5PW-83318-00	STAY, FLASHER 1	2			
· _ ·					+ -	
			-	- - -	+ -	

F12

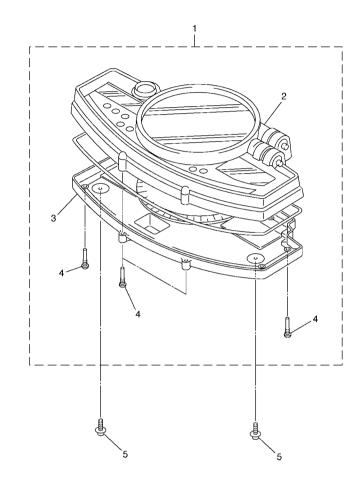


FIG. 43 METER

ref. No.	PART NO.	DESCRIPTION	5VY7				REMAR
	5VY-83500-00	SPEEDOMETER ASSY (KM/H)	1				
	5VY-83500-10	SPEEDOMETER ASSY (MPH)	1				FOR GBR
2	5VY-8353E-00	.CASE, METER UPPER	1				
3	5VY-83572-00	.CASE, SPEEDOMETER LOWER	1				
4	5PW-8352S-00	.SCREW, PANEL FTTING	11				
5	90160-05006	SCREW, ROUND TAPPING		3 -	-	- + -	
					-	- + -	
				-	-	- † -	
				-	-	- + -	
			-		-	- + -	
1							



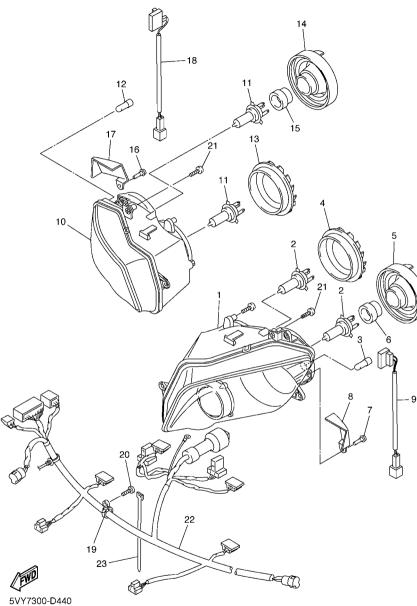




FIG. 44 HEADLIGHT

REF. NO. PART NO	D. DESCRIPTION	5/ 17	REMARKS
1 5VY-84303-00	HEADLIGHT UNIT ASSY	1	
5VY-84303-20	HEADLIGHT UNIT ASSY	1	FOR GBR, IRL, ZAF
2 4SV-84314-00	BULB (12V-55W)	2	(H7)HALOGEN
3 4SV-84347-00	BULB (12V-5W)	1	
4 5SL-84397-00	COVER, SOCKET	1	
5 5GJ-84397-00	COVER, SOCKET		+
6 4SV-84350-00	SOCKET CORD ASSY 2	1	
7 90269–06008	RIVET	1	
8 5VY-84196-00	COVER (L.H)	1	
9 5VY-84312-00	CORD ASSY	1	
10 5VY-84303-10	HEADLIGHT UNIT ASSY		+
5VY-84303-30	HEADLIGHT UNIT ASSY	1	FOR GBR, IRL, ZAF
11 4SV-84314-00	BULB (12V-55W)	2	(H7)HALOGEN
12 4SV-84347-00	BULB (12V-5W)	1	
13 5SL-84397-00	COVER, SOCKET	1	
14 5GJ-84397-00	COVER, SOCKET		+
15 4SV-84350-00	SOCKET CORD ASSY 2	1	
16 90269-06008	RIVET	1	
17 5VY-84396-00	COVER (R.H)	1	
18 5VY-84312-00	CORD ASSY	1	
19 90464-47001	CLAMP		+
20 97707–50016	SCREW, TAPPING	1	
21 90160-05006	SCREW, ROUND TAPPING	6	
22 5VY-84359-00	CORD, HEADLIGHT	1	
23 90464–15195	CLAMP	1	
			+

F14

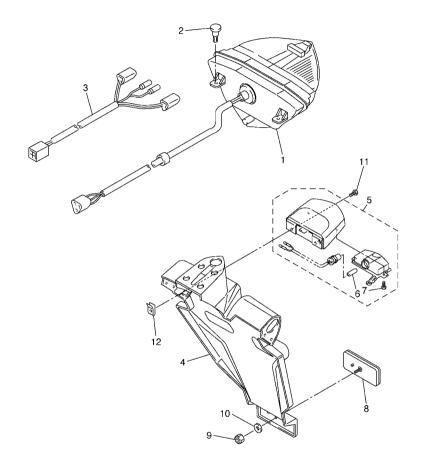


FIG. 45 TAILLIGHT

ref No.	PART NO.	DESCRIPTION	5///7				REMARKS
1	5VY-84710-00	TAILLIGHT UNIT ASSY		1			
2	90269-06081	RIVET	:	2			
3	5PW-84717-00	CORD, TAILLIGHT		1			
4	5VY-21629-01	GUARD, MUD		1			
5	5VY-84745-00	LICENCE LIGHT UNIT ASSY		1			
6	4HC-84744-00	.BULB (12V-5W)		1	- -	+ -	
7	97706–04012	.SCREW, TAPPING	:	2			
8	3Y6-85130-02	REAR REFLECTOR ASSY		1			
9	95607–05100	NUT, U		1			
10	90201–05725	WASHER, PLATE		1			
11	5VY-84726-00	SCREW		2	- -	+ -	
12	4KB-84117-00	NUT	:	2			
_							
-							
_							



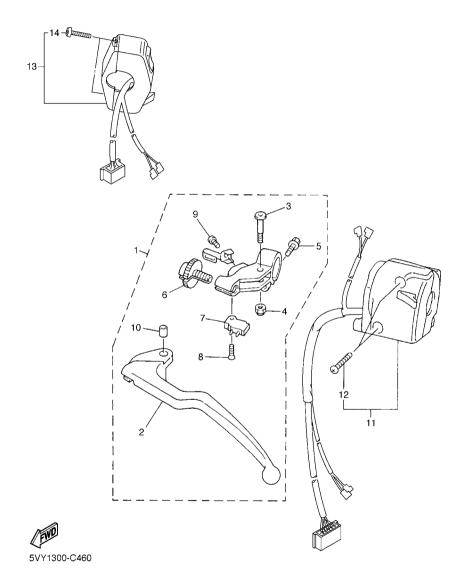


FIG. 46 HANDLE SWITCH & LEVER

REF. NO.	PART NO.	DESCRIPTION	5/17	REMAR
1 4XV-	82910–14	LEVER HOLDER ASSY (LEFT)	1	
2 4XV-	83912–11	.LEVER 1	1	
3 4XV-	83945–01	.BOLT, LEVER	1	
4 95607	-06200	.NUT, SELF U-FLANGE	1	
5 95027	7-06020	.BOLT, FLANGE	1	
6 5LV-8	3951-00	.BOLT, CABLE ADJUSTING	-1 - - -	+ -
7 4XV-4	82917–01	.SWITCH	1	
8 98707	-03016	.SCREW, FLAT HEAD	1	
9 98507	<i>–</i> 04010	.SCREW, PAN HEAD	1	
10 5JJ–8	3913–00	.COLLAR, LEVER 1	1	
11 5VY-	83969–00	SWITCH, HANDLE 5		+ -
12 98507	-05025	.SCREW, PAN HEAD	2	
13 5PW-	83975–00	SWITCH, HANDLE 2	1	
14 98507	/-05022	.SCREW, PAN HEAD	2	

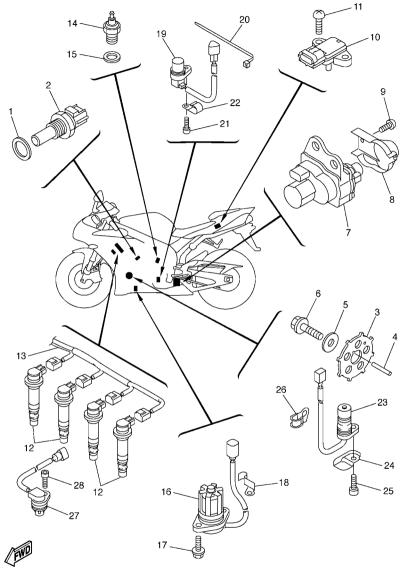




FIG. 47 ELECTRICAL 1

ref No.	PART NO.	DESCRIPTION	5VY7		REMARKS
1	90201-12790	WASHER, PLATE	1		
2	8CC-85790-01	THERMOSENSOR ASSY	1		
3	5VY-81673-00	ROTOR	1		
4	90282-03001	KEY, STRAIGHT	1		
5	90201-103U4	WASHER, PLATE	1		
6	90105-10290	BOLT, FLANGE	1	 - + -	
7	5VY-85820-00	SERVO MOTOR ASSY	1		
8	5VY-85829-00	COVER, SERVO MOTOR	1		
9	97707–50514	SCREW, TAPPING	2		
10	5VX-82380-00	SENSOR, PRESSURE	1		
11	97707–50020	SCREW, TAPPING	2	 - + -	
12	5VY-82310-00	IGNITION COIL ASSY	4		
13	5VY-82309-00	WIRE, SUB LEAD	1		
14	3GB-82540-01	NEUTRAL SWITCH ASSY	1		
15	90430-10148	GASKET	1		
16	5VY-85720-00	OIL LEVEL GAUGE ASSY	1	 - + -	
17	95027-06016	BOLT, FLANGE	2		
18	90465-08013	CLAMP	1		
19	4XV-83755-02	SENSOR, SPEED	1		
20	90464–51001	CLAMP	1		
21	90110-06041	BOLT, HEXAGON SOCKET HEAD	1	 - + -	
22	90465-08028	CLAMP	1		
23	5VY-81670-00	PICK-UP ASSY	1		
24	5VY-15589-00	PLATE, CLUTCH COVER	1		
25	90110-06041	BOLT, HEXAGON SOCKET HEAD	1		
26	90465–08191	CLAMP	1	 - + -	
27	5VY-85896-00	SENSOR, CAM POSITION	1		

G3

	e b b b b b b b b b b b b b b b b b b b
13 13 13 12 28 12 27 5VY1300-C470	

FIG. 47 ELECTRICAL 1

REF. NO. PART N		5VY7	REMARK
28 90110-06117	BOLT, HEXAGON SOCKET HEAD	1	
		_ _ _ _	
		_ _ _ _	+ -
			+ -
			+ -
			+-
-			
·			<u> </u>

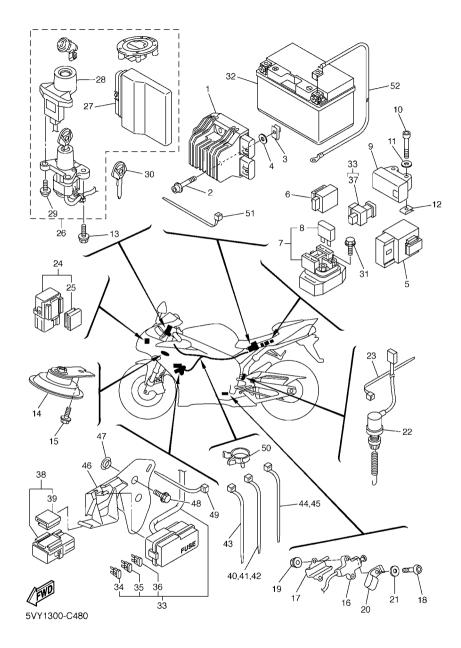


FIG. 48	ELECTRICAL	2
---------	------------	---

ref. No. Pai	RT NO.	DESCRIPTION	5/Y7			REMARKS
1 5VY-8196	0–00 REC	TIFIER & REGULATOR ASSY	1			
2 90110-060	BOL	T, HEXAGON SOCKET HEAD	2			
3 90183-060	053 NUT	, SPRING	1			
4 90202-051	187 WAS	SHER, PLATE	2	2		
5 5VK-8195	0–40 REL	AY ASSY	1			
6 4GY-8335	0–00 FLA	SHER RELAY ASSY		-	- + -	
7 5JW–8194	0–01 STA	RTER RELAY ASSY	1			
8 36Y-8215	1–00 .FUS	SE (15A-BL)	2			
9 5PS-8257	6–01 EME	ERGENCY STOP SWITCH ASSY	1			
10 91317-040	D25 BOL	Т	2			
11 90201-047	7A2 WAS	SHER, PLATE	2		- + -	
12 90183-040	039 NUT	, SPRING	2			
13 90109-080)G5 BOL	Т	2			
14 4TH-8337	1–00 HOF	RN	1			
15 95807-060	D12 BOL	T, FLANGE	1			
16 5PX-8256	6–51 SWI	TCH, SIDE STAND	-	+ -	- + -	
17 5JJ-82388	-00 PLA	TE	1			
18 92017-050	030 BOL	T, BUTTON HEAD	2	2		
19 95607-052	200 NUT	, U FLANGE	2			
20 90461-100	002 CLA	MP	1			
21 90201-057	7H5 WAS	SHER, PLATE	-i	+ -	- + -	.
22 5PW-8253	80–00 STC	P SWITCH ASSY	1			
23 5Y9–1249	1–00 CLA	MP 1	1			
24 5JJ-81950	–20 REL	AY ASSY	2			
25 5JJ-81952	e–00 .HO	LDER, RELAY	1			
26 5VY-W82	50–60 MAI	N ŚW. IMMOBILIZER KIT	-	┥ - ┝ -	- + -	.
27 5VY-8591	A–60 .EN	GINE CONTROL UNIT ASSY	1			
			I	1 1	L	

G5

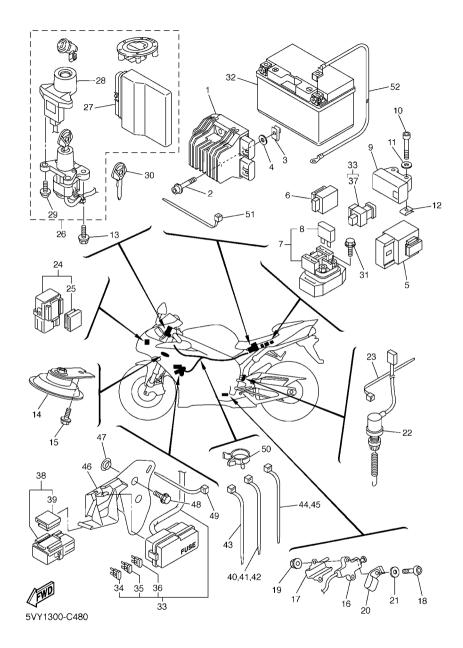


FIG. 48 ELECTRICAL 2

NO.	PART NO.	DESCRIPTION	5VY7		REMARKS
28	5VY-8255P-00	.IMMOBILIZER. UNIT COMP.	1		
29	5SL-82113-00	.SCREW	2		
30	5SL-82511-08	BLANK KEY	1		AP
31	95027–06008	BOLT, FLANGE	2		
32	5VY-82100-00	BATTERY ASSY (YUASA YTZ10S)	1		
33	5VY-82590-01	WIRE HARNESS ASSY		· - +	
34	5JJ-82151-10	.FUSE (15A-BL)	4		
35	5JJ-82151-30	.FUSE (10A-BL)	4		
36	5JJ-82151-70	.FUSE (25A-BL)	2		
37	5JW-82151-10	.FUSE (50A)	1		
38	5EA-81950-20	RELAY ASSY	1		
39	5EA-81952-00	.HOLDER, RELAY	1		
40	90464–15195	CLAMP	1		
41	90464–15195	CLAMP	1		
42	90464–15195	CLAMP	1		
43	90464–13073	CLAMP			
44	1UA-82591-00	BAND	1		
45	1UA-82591-00	BAND	1		
46	5VY-82171-00	STAY, FUSE BOX	1		
47	90387–06040	COLLAR	2		
48	90119-06228	BOLT, WITH WASHER	2	· - +	
49	90464–13077	CLAMP	1		
50	90464–15157	CLAMP	1		
	90464–13073	CLAMP	2		
51					

G6

PART NO.	GRID NO.	PART NO.	GRID NO.	PART NO.	GRID NO.							
5VY-11101-01	B – 2	3LN-12153-20	B – 7	5VY-1244G-00	B – 11	5VY-13598-00	B – 15	5VY-14715-00	C – 6	5VY-15418-00	C – 10	
5VY-1111G-00	B – 3	3FV-12153-30	B – 7	5VY-12450-00	B – 9	5VY-13750-00	C – 3	5VY-14718-01-P0	C – 8	5VY-15421-00	C – 10	
5VY-11133-10	B – 2	3LN-12153-30	B – 7	5VY-12456-00	B – 9	5VY-13761-00	C – 4	5VY-14720-00	C – 7	5VY-15431-00	C – 11	
5VY-11134-10	B – 2	1HX-12168-00	B – 6	5VY-12461-00	B – 12	5VY-13898-00	B – 13	5VY-14728-01-P0	C – 8	5VY-15441-00	C – 11	
5VY-11165-00	C – 11	1HX-12168-20	B – 6	5SL-12462-00	B – 12	5VY-13906-00	C – 3	5VY-14740-00	C – 6	5VY-15451-00	C – 10	
5VY-11181-00	B – 2	1HX-12168-40	B – 6	5VY-12469-00	B – 9	5PW-13907-01	E – 4	5VY-14747-00	C – 7	5VY-15456-00	C – 11	
5VY-11191-00	B – 2	1HX-12168-60	B – 6	5GV-1246A-00	B – 11	5VY-13971-00	C – 4	5VY-14755-00	C – 6	5VY-15461-00	C – 10	
5VY-11193-10	B – 2	1HX-12168-80	B – 6	5GV-1246E-00	B – 12	5VY-13972-00	C – 4	5VY-14757-00	C – 8	5VY-15462-00	C – 11	
214-11198-01	B – 14	1HX-12168-A0	B – 6	5VY-12481-00	B – 10	5PW-14103-00	C – 4		D – 8	5VY-15499-00	C – 10	
5VY-11311-00	B – 4	1HX-12168-F0	B – 6	5VY-12483-01	B – 11	5JW-14104-00	C – 4	5VY-1475P-00	C – 8	5VY-15515-00	C – 12	
5VY-1133E-00	C – 7	1HX-12168-H1	B – 6	5VY-12484-00	B – 10	5PW-1410F-00	C – 3	5VY-1476P-00	C – 8	5VY-15517-00	C – 12	
5VY-1133F-00	C – 8	1HX-12168-K1	B – 6	4XV-12485-00	B – 9	4KM-14137-00	C – 3	5VY-1477P-00	C – 8	5VY-15521-00	C – 12	
5VY-11351-00	B – 4	1HX-12168-M1	B – 6	5VY-12485-00	B – 11	5PS-14147-00	C – 4	5VY-1478P-00	C – 8	5VY-15542-00	C – 10	
5VY-11411-01	B – 5	1HX-12168-R1	B – 6	5Y9-12491-00	G – 5	5VY-14171-00	C – 3	5VY-14811-00	C – 6	5VY-15570-00	C – 12	
5VY-11416-00	B – 5	1HX-12168-U1	B – 6	5VY-12494-00	B – 12	5VY-14204-00	C – 3	5VY-14821-00	C – 6	5VY-15586-00	C – 12	
5VY-11416-10	B – 5	1HX-12168-W1	B – 6	5VY-12551-00	B – 12	8CC-14216-10	C – 4	5VY-14826-00	C – 6	5VY-15589-00	G – 3	
5VY-11416-20	B – 5	1HX–12168–Y1	B – 6	5VY-12552-00	B – 11	5PW-14251-00	C – 3	5VY-1482K-00	B – 2	5VY-16150-00	C – 13	
5VY-11416-30	B – 5	1HX-12169-11	B – 7	5VY-12576-00	B – 9	5VY-14348-00	C – 4	5VY-14840-00	C – 5	5VY-16154-00	C – 13	
5VY-11416-A0	B – 5	1HX-12169-31	B – 7	5VY-12577-00	B – 11	5PW-14349-00	C – 3	5VY-14856-00	C – 6	5VY-16155-00	C – 12	
5VY-11445-00	C – 12	1HX-12169-50	B – 7	5VY-12578-00	B – 11	5SL-14349-00	C – 4	5VY-14862-00	B – 15	5VY-16164-00	C – 14	
5VY-11478-00	C – 12	1HX-12169-70	B – 7	5VY-12579-00	B – 11	5FL-14349-10	C – 3	5VY-14865-00	C – 6	5VY-16181-00	C – 14	
5VY-11537-00	C – 12	1HX-12169-90	B – 7	5VY-12588-00	B – 10	5JW-14396-00	C – 3	5VY-14867-00	C – 6	5VY-16321-00	C – 13	
5VY-11549-00	B – 5	1HX-12169-E0	B – 7	5VY-12589-01	B – 12	5VY-1440B-00	B – 15	5VY-14881-00	C – 5	5VY-16325-00	C – 13	
5VY-11603-01	B – 5	1HX-12169-G0	B – 7	5VY-12637-00	B – 9	5VY-14411-00	B – 15	5VY-14882-00	C – 5	5VY-16330-00	C – 13	
5VY-11631-10	B – 5	1HX-12169-J0	B – 7	5GJ-12675-00	B – 12	5VY-14413-00	C – 4	5VY-14883-00	C – 5	5VY-16331-00	C – 13	
5VY-11633-00	B – 5	1HX-12169-L0	B – 7	5VY-12682-00	C – 2	5VY-14419-00	B – 15	5SL-14890-00	B – 2	5VY-16340-00	C – 13	
5VY-11650-01	B – 5	1HX-12169-N0	B – 7	5EB-12822-00	B – 14	5VY-14421-00	B – 15	5VY-14899-00	B – 2	132-16346-00	D – 4	
5VY-11654-01	B – 5	1HX-12169-T0	B – 7	5VY-13117-00	B – 13	5VY-14425-00	C – 2	5VY-14905-00	C – 4	5VY-16351-00	C – 13	
5VY-11656-00	B – 5	5VY-12170-00	B – 8	5VY-13161-00	B – 14	31A-14435-00	B – 15	5DM-14936-00	C – 3	4XV-16356-01	C – 13	
5VY-11656-10	B – 5	5VY-12176-00	B – 8	5VY-1316E-00	B – 13	5VY-14435-00	B – 15	22U-14952-00	C – 3	5VY-16370-00	C – 13	
5VY-11656-20	B – 5	5VY-12180-00	B – 8	5VY-13310-00	B – 9	5VY-14451-00	B – 15	5PS-14987-00	C – 3	5VY-16382-00	C – 13	
5VY-11656-30	B – 5	5VY-12210-00	B – 8	5VY-13336-00	B – 9	5VY-14452-00	B – 15	5VY-15100-00	C – 9	5VY-16383-00	C – 13	
5VY-12111-00	B – 6	5BE-12241-00	B – 2	5VY-13354-00	C – 14	5VY-14457-00	B – 15	5VY-15113-00	C – 11	5VY-16384-00	C – 13	
5VY-12112-00	B – 6	5VY-12251-00	B – 8	5VY-13355-00	B – 9	5VY-14462-00	B – 15	5EB-15155-00	C – 9	4X7-16385-00	C – 13	
5VY-12113-00	B – 6	5VY-12252-00	B – 8	5VY-13410-00	B – 13	5VY-14467-00	B – 15	5VY-15163-00	C – 15	5VY-17121-00	C – 15	
5VY-12114-00	B – 6	5VY-12277-00	E – 2	5VY-13414-01	B – 14	5VY-14498-00	B – 15	5VY-15164-00	C – 10	5VY-17131-00	C – 15	
5NL-12116-00	B – 6	5VY-12405-00	B – 12	5VY-13416-00	B – 13	5JW-14589-00	C – 4	36Y-15189-00	C – 11	5VY-17151-00	C – 15	
5VY-12117-00	B – 6	5VY-12405-10	B – 12	5VY-13417-00	B – 14	5VY-14602-00	C – 6	4H7-15189-00	C – 11	5VY-17161-00	C – 15	
1HX-12118-00	B – 6	5VY-12410-00	B – 11	5VY-13418-00	C – 9	5VY-14610-00	C – 6	5PX-15189-00	C – 10	5VY-17211-00	D – 2	
1WG-12118-00	B – 6	5LP-12411-00	B – 11	5GH-13440-00	B – 14	4FM-14613-00	C – 6	5VY-15191-00	F – 10	5VY-17221-10	C – 15	
4SV-12119-00	B – 6	5VY-12421-00	B – 9	5VY-13470-00	B – 14	5VY-14623-00	C – 6	5VY-15316-00	C – 9	5VY-17231-00	D – 2	
4TV-12119-00	B – 6	5VY-12422-00	B – 9	5JW-13473-00	B – 14	5VY-14638-00	C - 6	5PW-15361-00	C – 9	5VY-17241-00	C – 15	
5VY-12121-00	B – 6	11H-12438-10	B – 9	5EB-13475-00	B – 14	5VY-14643-00	C – 6	5VY-15362-00	C – 10	5VY-17251-00	D – 2	
3GM-12126-00	B – 6	4XV-12439-00	B – 9	5VY-13490-00	B – 14	5VY-14648-00	C – 6	1UF-15379-00	D – 8	5VY-17261-10	C – 15	
5VY-12127-00	B – 6	5VY-1243A-00	B – 11	5VY-13543-00	C – 4	5VY-14674-00	C - 6	5VY-15393-00	B – 15	5VY-17402-00	C – 15	
3FV-12153-09	B – 7	5VY-1243E-00	B – 11	5VY-13595-00	B – 15	5VY-14710-00	C – 6	5VY-15411-00	C - 10	5VY-17411-00	C – 15	
3LN-12153-09	B – 7	5VY-1243F-00	B – 11	5VY-13596-00	B – 15	5VY-14714-00	C - 6	5VY-15413-00	C - 11	5VY-17442-00	C – 15	
3FV-12153-20	B – 7	5VY-12443-00	C – 11	5VY-13597-00	B – 15	5JJ-14715-00	C – 6	5VY-15416-00	C – 10	5VY-17446-00	C – 15	
		-										



5VY-18101-00 E 5VY-18110-00 E 5VY-18112-00 E 5UY-18113-00 E 5VY-18113-00 E 5VY-18116-00 E 5VY-18116-00 E 5VY-18127-00 E 5VY-18140-00 E 5VY-18144-00 E 5VY-18514-01 E 5VY-18512-01 E 5VY-18513-01 E	D - 2 D - 4D	5VY-21617-00 5VY-2161G-00 5VY-21629-01 5VY-21639-00 5VY-21638-00 5VY-2163E-00 5VY-2164F-00 5VY-2164G-00	D – 7 D – 8 F – 15 D – 8 D – 8 D – 8	5VY-2217A-00 5VY-2217M-00 5VY-22184-00 5VY-22210-00	D – 12 D – 12 D – 12	5VY-2414J-00 5VY-2414K-00	E – 5 E – 6	5MT-25398-00	E - 10	8CR-25924-00	E – 12
5VY-18110-00 E 5VY-18112-00 E 5EB-18113-00 E 5VY-18115-00 E 5VY-18112-00 E 5VY-18127-00 E 5VY-18127-00 E 5VY-18127-00 E 5VY-18127-00 E 5VY-18127-00 E 5VY-18127-00 E 5VY-18127-01 E 5VY-18514-01 E 5VY-18512-01 E 5VY-18513-01 E	D - 4 D -	5VY-21629-01 5VY-21639-00 5VY-2163A-00 5VY-2163E-00 5VY-2164F-00	F – 15 D – 8 D – 8	5VY-22184-00 5VY-22210-00	D – 12		E _ 6	EMT 05000 10	Г 0		_
5VY-18112-00 E 5EB-18113-00 E 5UY-18115-00 E 5LV-18116-00 E 5VY-18127-00 E 5VY-18127-00 E 5VY-18140-00 E 5VY-18144-00 E 5VY-18514-01 E 5VY-18512-01 E 5VY-18513-01 E	D - 4 D - 4 D - 4 D - 4 D - 4 D - 4 D - 4	5VY-21639-00 5VY-2163A-00 5VY-2163E-00 5VY-2164F-00	D – 8 D – 8	5VY-22210-00			L - 0	5MT-25398-10	E – 8	3GM-25925-00	E – 9
5EB-18113-00 E 5VY-18115-00 E 5LV-18116-00 E 5VY-18127-00 E 5VY-18140-00 E 5VY-18140-00 E 5VY-18140-00 E 5VY-18140-00 E 5VY-18140-00 E 5VY-18512-01 E 5VY-18512-01 E 5VY-18513-01 E	D - 4 D - 4 D - 4 D - 4 D - 4 D - 4	5VY-2163A-00 5VY-2163E-00 5VY-2164F-00	D – 8			5VY-2414N-00	E – 6		E – 10	5SL-25926-00	E – 12
5VY-18115-00 E 5LV-18116-00 E 5VY-18127-00 E 5VY-18140-00 E 5VY-18144-00 E 5VY-18154-00 E 5VY-18154-01 E 5VY-18512-01 E 5VY-18513-01 E	D – 4 D – 4 D – 4 D – 4 D – 4	5VY–2163E–00 5VY–2164F–00	2 0	FOI 00010 00	D – 14	5VY-2414P-00	E – 6	5MT-25398-20	E – 8	5VY-25975-00	E – 14
5LV-18116-00 E 5VY-18127-00 E 5VY-18140-00 E 5VY-18144-00 E 4XV-18154-00 E 5VY-18144-01 E 5VY-18154-00 E 5VY-18512-01 E 5VY-18513-01 E	D – 4 D – 4 D – 4	5VY–2163E–00 5VY–2164F–00	D – 8	5SL-22219-00	D – 14	5VY-2414R-00	E – 6		E - 10	5VY-26121-00	E – 13
5VY-18127-00 5 5VY-18140-00 5 5VY-18144-00 5 5VY-18154-00 5 5VY-18512-01 5 5VY-18513-01 5	D – 4 D – 4			5VY-22311-00	D – 12	5VY-24181-00	E – 4	5VY-25445-20	E – 10	5VY-26122-00	E – 13
5VY-18140-00 E 5VY-18144-00 E 4XV-18154-00 E 5VY-18511-01 E 5VY-18512-01 E 5VY-18513-01 E	D – 4	5\/V_2164G_00	D – 8	5VY-22873-00	D – 12	5SL-24183-00	E – 4	5VY-2580T-00	E – 9	4YR-26240-02	E – 13
5VY-18144-00 E 4XV-18154-00 E 5VY-18511-01 E 5VY-18512-01 E 5VY-18512-01 E		JV1-21040-00	D – 7	5VY-23102-00	E – 2	5VY-24183-00	E – 4	5VY-2580U-00	E – 9	4YR-26241-02	E – 13
4XV-18154-00 E 5VY-18511-01 E 5VY-18512-01 E 5VY-18513-01 E		5VY-2164K-00	D – 8	5VY-23103-00	E – 2	5VY-24191-00	E – 4	5VY-2580W-00	E – 12	5PW-26246-00	E – 13
5VY-18511-01 E 5VY-18512-01 E 5VY-18513-01 E	U – 4	5VY-2164L-00	D – 8	5VY-23110-00	E – 2	5PW-24192-00	E – 4	5VY-2581T-00	E – 9	5VY-26280-00	F – 6
5VY-18512-01 E 5VY-18513-01 E	D – 4	5VY-21650-00	D – 13	5VY-23111-00	E – 2	5VY-24192-00	E – 4	5SL-25827-00	E – 12	5VY-26281-00	E – 13
5VY-18513-01 E	D – 3	5VY-21652-00	D – 8	5VY-23118-00	E – 2	5VY-24315-00	E – 5	5SL-25827-10	E – 12	3XW-26282-01	E – 13
	D – 3	5VY-21669-00	D – 7	5VY-23120-00	E – 2	5VY-24316-00	E – 5	5SL-25828-00	E – 12	5VY-26290-00	F – 6
	D – 3	5VY-21710-01-P0	D – 10	5VY-23136-00	E – 2	5VY-24317-00	E – 5	5SL-2582A-00	F – 4	5VY-26292-10	D – 15
5VY-18531-00 E	D – 3	5VY-21710-01-P3	D - 10	5VY-23141-00	E – 2	68V-24376-00	C – 3	5SL-2582W-00	E – 12	5VY-26298-00	F – 6
	D – 3	1UJ-21717-00	D - 10	4PU-23144-00	E – 2	5JW-24486-00	E – 5	5SL-25838-00	E – 12	5VY-26302-01	E – 13
	D – 3	5VY-2171A-01-P0	E – 5	4PU-23145-01	Ē — 2	5VY-24491-00	E – 4	5VY-2583B-00	E – 9	5VY-2631E-00	E – 13
	D – 3	5VY-2171A-01-P1	Ē — 5	5PW-23146-00	Ē — 2	5JJ-24602-00	E – 4	5SL-2583V-00	F – 4	5VS-26332-00	E – 14
	D – 3	5VY-2171A-01-P3	E – 5	3XJ-23147-L0	Ē — 2	5VY-2470F-00	E – 7	5SL-25852-00	F – 4	5VY-26335-01	E – 13
	D – 3	1FK-2171H-00	F – 6	4V4–23153–L0	Ē — 2	5VY-24710-00	E – 7	5VY-25852-00	E – 14	5VY-26398-00	E – 13
	D – 6	5VY-2172E-00	D – 10	509-23158-L0	Ē – 2	5SL-24723-00	E – 7	5SL-25854-00	F – 4	5VY-27211-00	F – 4
	D – 6	5VY-2172P-00	D - 10	5VY-23170-00	Ē — 2	5VY-24729-00	E – 7	5VY-25854-00	E – 14	5SL-27222-00	F – 4
	D – 5	5PW-21732-00	D – 8	5UX-23181-00	Ē – 2	5VY-24750-00	E – 7	5SL-25855-00	F – 4	5VY-27311-00	F – 2
	D – 5		D – 10	5VY-23340-00	E – 3	5VY-24751-00	E – 7	5VY-25855-00	E – 14	5JJ-27315-00	F – 2
	D – 5	5VY-21732-00	D – 8	3LC-23357-00	E – 2	5VY-24780-00	E – 7	4BP-2585F-00	F – 4	5JJ-27321-00	F – 2
	E – 7	1JK-21735-00	D – 10	5VY-23377-00	E – 14	5VY-2478E-00	E – 7	5VS-2585H-00	E – 14	4NX-27351-00	F – 2
	D – 6	5VY-2173L-00	D - 10	5VY-23389-00	E – 13	5VY-24792-00	E – 7	5VS-25867-00	E – 14	5PW-27352-00	F – 2
	F - 9	5VY-2173P-00	D - 10	4XV-23415-01	D – 15	4XV-25117-00	E – 8	5VS-2586F-00	E – 14	5VY-27410-00	F – 2
	F - 9	5VY-21746-00	D - 6	4XV-23418-00	D – 15	4XV-25118-00	E – 8	5VY-25872-00	E – 14	5VY-2741L-00	F – 3
5VY-21190-00 E	D – 5	5VY-21747-00	D – 10	4XV-2341B-00	D – 15	5VY-25168-00-98	E – 8	5VY-25874-01	F – 4	5VY-27420-00	F – 2
	D – 5	5PW-2174X-00	D - 10	4XV-23434-00	E – 13	5VY-25168-00-P0	Ē – 8	5VY-25875-00	E – 14	4XV-27424-00	C – 7
	D – 5	5VY-2174X-00	D - 6	5VY-23435-00	D – 15	5PW-25181-00	Ē – 8	5VY-25876-00	E – 15	5VY-27424-00	C – 7
	D – 6	5VY-2174Y-00	D – 6	3FV-23462-00	D – 15	4XV-25186-00	Ē – 8	5VY-25886-00	F – 4	5VY-27425-00	F – 3
	D – 7	2TK-21757-00	F – 7	2H9-23469-00	E – 13	5PW-25188-00	E – 8	5SL-25894-00	F – 4	5VY-2742L-00	F – 3
	D – 5	5VY-2176V-00	E – 7	5VY-23490-00	E – 13	5PW-25317-00	E – 10	5SL-25894-20	E – 14	5JJ-27431-00	F – 3
	D – 5	5PW-2177L-00	F – 5	5VY-23495-00	E – 13	5VY-25338-00-98	E – 10	5VY-25895-00	F – 4	5JJ-27437-00	F – 3
	D – 5		F – 7	5VY-23808-00	D – 15	5VY-25338-00-P0	E – 10	5VY-25895-10	E – 14	5JJ-27441-00	F – 3
	F – 3	26H-21828-00	D – 10	5VY-24117-00	E – 5	5VX-25364-00	E – 10	5VY-2589F-01	E – 14	5VY-27442-01	F – 2
	D – 5	5VY-21843-00	D - 10	5VY-24118-00	E – 5	5SL-25366-00	E – 10	5VY-2589G-00	E – 14	5VY-27443-01	F – 2
	D – 7	5VY-21871-00	D - 10	5PW-2411J-01	E – 6	5PW-25367-00	E – 10	5VY-2589H-00	E – 14	5VY-27445-00	F – 2
	D – 7	5VY-21875-00	D - 10	5VY-24129-01	E – 6	5SL-25367-00	E – 10	5SL-25914-00	E – 12	5VY-27446-00	F – 3
	D – 7	5VY-21880-00	C - 7	5VY-24139-01	E – 6	5SL-25376-00	E – 10	5DH-25916-00	E – 12	5VY-27490-00	D – 8
	F – 8	5VY-21890-00	Č – 7	5PW-2413B-00	E – 6	5PW-25377-00	E – 10	3JD-25917-00	E – 12	5VY-28100-00	D - 9
	F – 8	5VY-22110-00	D – 12	5VY-2413Y-00	E – 4	5SL-25381-00	E – 11	5SL-25917-00	E – 12	5VY-28307-00	F – 8
	F – 8	5VY-22128-00	D – 12	5VY-24145-00	E – 5	4XV-25383-00	E – 10	4SV-25919-00	E – 9	5VY-28322-00	F – 7
	D – 7	5VY-22128-10	D – 12	5PW-2414H-00	E – 6	5VY-25388-00	E – 10	5SL-25919-00	E – 12	5VY-2832P-00	F – 5
	D – 7	5VY-22141-00	D – 13	5VY-2414H-00	E – 6	5VY-25389-00	E – 11	5VY-25921-50	E – 12	5VY-28332-00	F – 7
	D – 7	5VY-22151-00	D – 12	5PW-2414J-00	E – 6	5MT-25398-00	E – 8	4SV-25924-00	E – 9	4XV-28336-00	F – 5



GRID NO.		PART NO.	GRID NO.	PART NO.	GRID NO.	PART NO.	GRID NO.	PART NO.	GRID NO.	PART NO.	GRID NO.
F – 6	- 6	5VY-81410-00	F – 10	5PW-83310-01	F – 12	8CC-85790-01	G – 3	90105-06154	B – 9	90110-06066	G – 5
F – 7	-	5VY-81450-00	F – 10	1KH-83311-00	F – 12	5VY-85820-00	G – 3	90105-066A5	B – 9	90110-06110	Č – 6
F – 7		5VY-81670-00	G – 3	5PW-83318-00	F – 12	5VY-85829-00	G – 3	90105-07003	B – 8	90110-06112	C – 10
E – 5	-	5VY-81673-00	G – 3	5PW-83320-01	F – 12	5VY-85850-00	Č – 3	90105-08015	Č – 9	90110-06117	G – 4
		5PW-81801-00	F – 11	5PW-83330-00	F – 12	5FL-85885-01	Č – 3	90105-08063	Č – 6	90110-06118	B – 2
F – 6		5PW-8181L-00	F – 11	5PW-8333A-00	F – 12	5CA-85886-00	B – 15	90105-10017	D – 12	90110-06181	E – 13
		5PW-81828-00	F – 11	5PW-83340-00	F – 12	5VY-85896-00	G – 3		D – 14	90110-06258	E – 7
F – 5		5VY-8183G-00	F – 11	5PW-8334A-00	F – 12	5VY-8591A-60	G – 5	90105-10290	G – 3	90110-08068	C - 10
F – 5	- 5	5PW-81846-00	F – 11	4GY-83350-00	G – 5	5VY-W0041-00	E – 14	90105-14002	E – 8	90110-10005	D – 5
		5VY-81890-00	F – 11	4TH-83371-00	G – 5	5SL-W0042-50	F – 4	90109-05005	B – 15	90110-10011	D – 13
F – 7		5JW-81940-01	G – 5	5VY-83500-00	F – 13	5VY-W0045-00	E- 9	90109-06013	F – 4	90111-05003	D – 13
F – 5		5EA-81950-20	G – 6	5VY-83500-10	F – 13	5VX-W0046-00	E – 12	90109-06014	C – 11	90111-05007	D - 10
F – 5		5JJ-81950-20	G – 5	4XV-83513-00	F – 5	5PW-W0047-00	E – 9	90109-06015	C – 11	90111-06003	F - 2
		5VK-81950-40	G – 5	5PW-8352S-00	F – 13	5SL-W0047-00	E – 12	90109-06016	C – 10	90111-06019	D – 4
		5EA-81952-00	G – 6	5VY-8353E-00	F – 13	5PW-W0047-10	E – 9	90109-06031	C – 10	90111-06030	D – 7
F – 7		5JJ-81952-00	G – 5	5VY-83572-00	F – 13	1J3–W0048–00	E – 9	90109-06043	D – 7		F - 9
F – 9		5VY-81960-00	G – 5	4XV-83755-02	G – 3	1UY-W0048-00	E – 12	90109-06056	D – 5	90111-06038	C – 8
		5VY-82100-00	G – 6	4XV-83912-11	G – 2	5VY-W0048-00	E – 14		F – 9	90111-06041	D – 15
F – 7		5SL-82113-00	G – 6	5JJ-83913-00	G – 2	5PW-W0057-00	E – 9	90109-06063	Ċ – 9	90111-06043	D – 7
		5VY-82116-00	G – 6	5VY-83922-00	E – 14	5VY-W0057-00	Ē - 12	90109–065G4	D – 15	90111-06052	D – 8
F – 6	-	5VY-82122-00	D – 7	4XV-83945-01	G – 2	5PW-W0057-10	E – 9	90109-066F0	B – 2	90111-08016	C – 7
D – 13	-	5VY-82123-00	D – 7	5LV-83951-00	G – 2	5VY-W2470-00	E – 7	90109-080G5	G – 5	90116-10020	C – 9
F – 6		5VY-8212B-00	D – 7	5VY-83969-00	G – 2	5VY-W2587-10	Ē — 14	90109-083E0	F – 2	90116-10023	Č – 9
F – 7	-	5VY-8212C-00	D – 7	5PW-83975-00	G – 2	5VY-W8250-60	G – 5	90109-085G6	F – 2	90116-10485	E – 10
F – 8		133-82131-00	D – 7	4HM-83980-00	E – 14	5VY-Y2171-11-P1	D – 10	90109-10002	F – 2	90119-05011	D – 8
F – 8		36Y-82151-00	G – 5	4KB-84117-00	F – 15	5VY-Y2808-00-P0	F – 8	90109–103A9	F – 2	90119-05193	D – 8
-	-	5JJ-82151-10	G – 6	5VY-84196-00	F – 14	5VY-Y2808-10-P2	F – 8	90110-05014	E – 5	90119-06228	G – 6
F – 5		5JW-82151-10	G – 6	5VY-84303-00	F – 14	5VY-Y2808-20-P1	F – 8		E – 13	90119-09003	Č – 9
-	-	5JJ-82151-30	G – 6	5VY-84303-10	F – 14	5VY-Y2809-00-P0	F – 8	90110-05018	E – 13	90149-05244	E – 14
-	-	5JJ-82151-70	G – 6	5VY-84303-20	F – 14	5VY-Y2809-10-P2	F – 8	90110-05112	E – 4	90149-06020	C – 10
F – 6		5VY-82171-00	G – 6	5VY-84303-30	F – 14	5VY-Y2809-20-P1	F – 8	90110-06004	B – 11	90149-06035	F - 10
	-	5VY-82309-00	G – 3	5VY-84312-00	F – 14	5VY-Y283U-00-P0	F – 7	00110 00001	C – 11	90149-06043	E – 9
F – 7	-	5VY-82310-00	G – 3	4SV-84314-00	F – 14	5VY-Y283U-30-P1	F – 7	90110-06018	B – 13	90149-06298	D – 9
. ,) – 8		5VX-82380-00	C – 3	4SV-84347-00	F – 14	5VY-Y283U-40-P3	F – 7		B – 14	00110 00200	D – 12
	-		G – 3	4SV-84350-00	F – 14	5VY-Y283V-00-P0	F – 7		C – 11	90149-06302	D – 13
	-	5VY-82386-00	Č – 3	5VY-84359-00	F – 14	5VY-Y283V-30-P1	F – 7		D – 3	00110 00002	F - 9
-	-	5JJ-82388-00	G – 5	5VY-84396-00	F – 14	5VY-Y283V-40-P3	F – 7	90110-06019	B – 10	90149-06304	F – 3
F – 6	-	5SL-82511-08	G – 6	5GJ-84397-00	F – 14	5VY-Y2881-00	F – 5	90110-06020	B – 14	90149-08009	Ë – 12
F – 7	-	5PW-82530-00	G – 5	5SL-84397-00	F – 14	5VY-YK241-30-P0	E – 4	00110 00020	C - 10	90149-10015	D – 5
F – 7		3GB-82540-01	G – 3	5VY-84710-00	F = 14	5VY-YK241-30-P1	E – 4	90110-06026	B = 9	90149-10017	D = 5 D = 5
F – 7	•	5VY-8255P-00	G – 6	5PW-84717-00	F – 15	5VY-YK241-M0-P2	E – 4	90110-06027	C – 15	90150-05024	E = 5 F = 5
	-	5PX-82566-51	G – 5	5VY-84726-00	F – 15	90101-08662	F – 2	90110-06041	B – 10	90151-06022	C – 11
, F – 8		5PS-82576-01	G – 5	4HC-84744-00	F – 15	90101-08766	É – 11	00110 00011	B – 13	90153-06029	B – 10
F – 8		5VY-82590-01	G – 6	5VY-84745-00	F – 15	90105-05002	E – 5		C – 9	90154-05004	B – 15
F – 8	-	1UA-82591-00	G – 6	5SL-84753-00	D – 6	90105-06026	B – 2		G – 3	90154-05012	E – 5
F – 8	-	3MA-82591-00	E – 14	00L 04/00 00	E – 6	90105-06041	E – 14	90110-06047	C – 10	90154-05012	E = 5 F = 5
-	-	4XV-82910-14	G – 2	3Y6-85130-02	F – 15	90105-06050	F – 10	90110-06060	B – 13	90159-05015	E – 6
											C – 13
F – 9 F – 7		4XV–82910–14 4XV–82917–01	G – 2 G – 2	3Y6-85130-02 5VY-85720-00	F – 15 G – 3		90105–06050 90105–06052				



	GRID		GRID		GRID		GRID		GRID		GRID
PART NO.	NO.	PART NO.	NO.	PART NO.	NO.	PART NO.	NO.	PART NO.	NO.	PART NO.	NO.
90159-06056	F – 4	90201-08M09	E – 13	90338-15004	D – 5	90413-07023	B – 11	90467-120A3	E – 14	91317-06040	B – 9
90159–06150	F – 3	90201-10013	B – 2	90338-23004	D – 5	90430-06014	B – 2	90467-12191	B – 12	91317-06090	E – 4
90160-05006	F – 13	90201-10021	E – 10	90340-12112	C – 11		B – 10	90467-14015	C – 2	91380-06014	C – 11
	F – 14	90201-10029	C – 14	90340-14132	B – 14	90430-06166	C – 9	90467-160A1	B – 15	91401-16012	F – 4
90160-05007	F – 5	90201-10054	C – 7	90340-18150	B – 2	90430-08143	C – 11	90467-17128	C – 5	91492-12010	C – 3
90167-05080	D – 6	90201-10118	E – 14	90340-32004	C – 11	90430-09002	C – 4	90467-180A0	C – 5	91701-06018	F – 4
90170-06228	D – 4		F – 4	90387-05017	D – 8	90430-10148	G – 3	90467-18172	C – 5	91808-16023	B – 2
90170-28419	D – 15	90201–101J1	F – 2	90387-06023	F – 3	90445-08022	D – 10	90467-200A0	B – 10	91808-30031	B – 9
90176-06055	F – 6	90201-103U4	G – 3	90387-0603J	D – 8	90445-087K6	D – 11		B – 11	92014-06014	C - 10
90176-06065	B – 11	90201-12575	D – 4	90387-06040	G – 6	90445-11418	B – 11	90468-12069	B – 5	92014-08016	C – 11
90176-10075	B – 2	90201-12790	G – 3	90387-06055	E – 4	90445-19002	F – 2	90480-01333	D – 6	92014-08040	C – 7
90179-05523	E – 5	90201-146F9	F – 2	90387-06057	D – 13	90446-15386	F – 4	90480-08264	B – 15	92017-05030	G – 5
	F – 5	90201-18013	D – 13		D – 15	90450-22017	B – 12	90480-10542	E – 4	92017-06012	D – 11
90179-06M28	C – 6	90201-20016	C – 12	90387-06066	D – 12	90450-32001	B – 10	90480-12005	D – 13	92017-06016	D – 12
90179-08410	C – 6	90201-20017	C – 12	90387-06071	D – 8	90450-35001	B – 11	90480-12010	B – 10	92017-06025	E – 7
90179-10006	B – 2	90201-257H0	D – 2	90387-06087	B - 10	90450-38040	B – 9	90480-12072	D – 7	92017-08020	F – 3
90179-10696	D – 5	90201-257R5	E – 11	90387-0611K	D – 15		B – 11	90480-12314	E – 5	92907-05100	C – 3
90179-20007	C – 13	90201–281U8	D – 15	90387–0614M	B – 12	90450-62001	B – 15	90480-12596	F – 8	92907-05600	C – 3
90179-22003	D – 2	90202-05123	F – 5	90387–061U9	E – 4	90461-10002	G – 5	90480-12607	F – 3	92907-06200	F – 4
90179-30691	D – 15	90202-05187	G – 5	90387-062L2	Č – 8	90461-10010	E – 5	90480-13010	B – 13	92907-08600	C – 13
90183-04039	G – 5	90202-30235	D – 15	90387-062M9	D – 11	90462-08225	Č – 10	90480-13398	C – 11	92990-03100	C – 3
90183-05074	E – 5	90208-20001	C – 13	90387-062X0	D – 12	90464-12036	D - 7	90480-14005	D – 5	92990-06200	C – 6
30100 03074	E - 5	90209-25011	C – 15	90387-06372	F – 6	90464-13073	D – 8	90480-15363	B – 12	93101-12004	D – 4
90183-05076	D – 10	90209-28008	C – 15	90387-063E6	D – 5	50404 10070	G – 6	90480-20001	D – 11	93102-12372	B – 9
30103-03070	D = 10 D = 12	90214-10002	F – 2	90387-065J6	D = 3 D = 7	90464-13077	G – 6	90501-064L1	D = 11 D = 3	93102-15212	C – 13
90183-050A0	D – 12 D – 15	90214-25003	C = 15	30307-00330	E – 5	90464–13249	B – 12	90501-12743	E = 3	93102-40330	D – 2
90183-06053	G – 5	90214-25004	C – 15		F – 8	90464-15157	G – 6	90501-230A0	C – 13	93106-28043	E – 8
90183-060A2	C – 7	90214-28002	D = 13 D = 2	90387-06697	F – 3	90464-15195	F – 14	90506-18008	F = 2	93106-40013	E – 10
90185-10009	E – 10	90214-29002	C – 15	90387–066Y6	E – 4	30404-13133	G – 6	90506-20193	F – 4	93109-17071	D – 12
90185-18167	D – 13	90215-30233	D = 13 D = 2	90387-07717	D – 12	90464-16005	C – 4	90508–164B2	C – 13	33103-17071	D – 12 D – 14
90185-24165	E – 11	90267-32161	D = 2 D - 7	90387-08005	C = 7	90464-16006	D - 6	90508-32020	D = 13	93210-04092	D = 14 C = 9
90201–047A2	G – 5	90269-06001	F – 5	90387-08020	C – 7	90464-16011	D – 12	91314-06014	C – 11	93210-06667	B – 10
90201–047A2 90201–05725	G = 5 F = 15	90269-06008	F – 14	90387-08021	C – 7	90464-16012	D – 12 D – 13	91314-06020	B - 8	93210-00007	B – 10 B – 13
90201-057H5	G – 5	90269-06011	D = 14	90387-0804S	D - 4	90464-30003	C – 5	91314-06025	E – 5	93210-09165	B – 13 B – 13
90201-06016	B – 2	90269-06081	D = 10 D = 8	90387–00043 90387–1012A	D – 4 D – 12	90464-30040	C = 3 C = 4	91314-06035	E = 3	93210-14003	B – 13 B – 13
90201-06016	В – 2 В – 10	90209-00001	D = 8 F = 6	90307-1012A	D – 12 D – 14	90464-47001	F – 14	91314-06035	B – 2	93210-14003	C = 13
90201-06063	E – 4		F – 7	90387–1013U	D – 14 D – 13	90464-51001	G – 3	91314-08030	D – 15	93210-15566	B – 14
90201-06063	E – 4 B – 12		F = 7 F = 15	90387–10130 90387–1211D	D = 13 D = 4	90465-04020	D – 8	91314-06030	E - 3	93210-15566	Б = 14 С = 11
90201-06071	В – 12 В – 12	90269-07007	F = 15 F = 5	90387-25007	C – 15	90465-04020			E – 3 E – 13	93210-18397	C = 11 C = 12
90201-06074	В – 12 С – 10	90269-07007 90269-07076	F = 5 D = 7	90387-25007 90387-25008	D = 15	90465-08013 90465-08028	G – 3 G – 3	91314–08040	E - 13 E - 2	93210-18397 93210-22298	C – 12 B – 13
	C = 10 C = 12	90209-07076	D – 7 D – 10	90387–25008 90387–28003	D – 2 C – 15		G – 3 G – 3	91314–08040 91317–04025	E – 2 G – 5	93210-22298 93210-22382	В – 13 С – 10
90201-06589	C = 12 E = 5	00000 07077	D = 10 D = 7	90387-28003 90387-28004		90465-08191	G – 3 F – 4		G – 5 E – 4		C = 10 B = 10
90201-06M30	E – 5 D – 5	90269-07077	D – 7 F – 7		C – 15	90467-010A0	F – 4 D – 10	91317-05010	E – 4 F – 5	93210-235A1	В – 10 В – 11
90201-06M31		00000 00000		90387-31003	C – 15	90467-08075		91317-05012		00010 05711	В – 11 F – 11
90201-08034		90269-08002	D – 13	90401-10012	E – 9	90467-09006	E – 5	91317-06012	F – 2	93210-25711	
90201-081R9	F – 2	90282-03001	G – 3	90401-10172	E – 14	90467-11044	B – 11	91317-06016	E – 4	93210-26741	B – 8
90201-08676	E – 13	90338-06007	C – 7	00404 00445	F – 4	90467-11090	B – 11	91317-06025	B – 14	93210-27370	B – 10
90201-086P8	E – 11	90338-06018	D – 6	90401-20145	B – 14	90467-12003	C - 4	01017 00000	E – 13	00010 00170	C - 10
90201–087G2	C – 7		D – 10	90413-07007	E – 5	90467–120A1	C – 4	91317–06030	B – 12	93210-32172	C – 11



PART NO.	GRID NO.	PART NO.	GRID NO.	PART NO.	GRID NO.	PART NO.	GRID NO.	PART NO.	GRID NO.	PART NO.	GRID NO.
93210-357A2	B – 9	95024-06012	B – 2	97707-50016	F – 14						
93210-47675	B – 9		D – 5	97707-50020	G – 3						
93210-49046	B – 11	95024-06025	B – 9	97707-50514	G – 3						
93210-55669	F – 11	95024-10040	D – 5	98507-03016	C – 3						
93210-57003	C – 11	95024-10045	D – 5	98507-04010	G – 2						
93305-20605	C – 15	95027-06008	G – 6	98507-05008	C – 3						
93306-00106	B – 9	95027-06016	G – 3	98507-05014	C – 3						
	D – 3	95027-06020	D – 4	98507-05016	C – 3						
93306-00304	C – 13		D – 5	98507-05022	G – 2						
93306-00420	E – 8		E – 4	98507-05025	G – 2						
93306-20124	C – 10		G – 2	98507-06012	C – 3						
93306-20230	C – 12	95027-06030	E – 4	98507-06020	C – 4						
93306-20531	E – 10	95027-06040	F – 11	98707-03016	G – 2						
93306-205A2	D – 2	95304-06700	D – 4	98907-05008	E – 5						
93306-20652	C – 15	95307-08600	E – 11	98907–05014	E – 5						
93306-27208	C – 15	95307-08700	F – 4	99001-07600	C – 13						
93310-232R9	C – 13	95380-05700	F – 11	99001-10600	D – 4						
93315-31502	C – 13	95604-06200	F – 3	99009-10400	C – 14						
93315-31758	D – 12	95604-08200	C – 7	99241-00080	D – 10						
	D – 14	95607-05100	F – 15	99244-00080	D – 10						
93317-11020	C – 13	95607-05200	G – 5	99246-00080	D – 10						
93317-11287	D – 4	95607-06200	B – 12	99480-10018	C - 10						
93317-428U8	D – 12		G – 2	99530-08012	B – 14						
93317-43580	E – 10	95607-08200	E – 13	99530-10014	C – 9						
93317-52865	D – 12		F – 5	99530-10114	B – 3						
93399–99932	D – 15	95607-10200	D – 12		B – 4						
93420-61M07	E – 10		D – 14								
93440-07149	B – 2		F – 2								
93440-10153	B – 2	95607-14200	D – 14								
93440-28184	C – 15	95617-08625	B – 2								
93440-31187	C – 15	95707-05500	E – 5								
93440-52009	D – 2	95707-06500	D – 7								
93440-62032	D – 2	95807-06012	G – 5								
93501-04011	F – 3	95807-08030	E – 13								
93603-12007	B – 9	95814-08030	C – 6								
93603-17070	B – 9	95814-08045	C – 7								
93605-10108	C – 10	95817-06050	C – 9								
93607-44190	B – 8	95817-06060	C – 9								
93610-20189	C – 10	95817-06070	C – 9								
93900-00030	E – 8	95817-08040	C – 7								
	E – 10	95817-08050	C – 9								
94112-17071	E – 8	95817-08060	C – 9								
94119-17025	E – 10	95827-06016	D – 6								
94580-25078	B – 13		D – 7								
94582-10116	E – 11	95827-06030	B – 12								
94591-60122	B – 8	97706-04012	F – 12								
94682-05031	E – 11		F – 15								
94701-00403	B – 2	97707-50014	D – 8								