



# YZF-R1 (4C81) EUROPE, SOUTH AFRICA



1F4C8-300E1

2F4C8-300E1

YZF-R1
PARTS CATALOGUE
©2006 by Yamaha Motor Co., Ltd.
1st edition, October 2006
All rights reserved.
Any reprinting or unauthorized use without the written permission of Yamaha Motor Co., Ltd.
is expressly prohibited.
Printed in Japan.



#### **FOREWORD**

This Parts Catalogue is related to the parts for the model(s) on the cover page. When you are ordering replacement parts, please refer to this Parts Catalogue and quote both part numbers and part names correctly.

 Modifications or additions which have been made after the issue of the Parts Catalogue will be announced in the Parts News.

It is advisable that you make the necessary corrections to the Parts Catalogue according to the Parts News.

#### 2. Abbreviations

The following abbreviations are used in this Parts Catalogue.

"UR" Use specified parts number.

"UN" Use as many as needed.

"AP" Alternate Parts

"LM" Locally Made (Parts need to be ordered locally)

"F#" Frame No. (Applicable machine No.)

"O/S" Over Size

- 3. The number of components for assembly
  - Parts, which are to be supplied in an assembly, are listed with a dot (.) in front of the part name as shown below.
  - The numeral appearing to the right of each component part indicates the quantity of parts for each assembly unit.

PART NO.	DESCRIPTION	Q'TY REMARKS
2F5-83310-60	FRONT FLASHER LIGHT ASSY	2
115-83311-60	.BULB (6V-18W)	1

4. Applicable colours of graphics are represented in the "REMARKS" as shown below.

PART NO.	DESCRIPTION	Q'TY	REMARKS
2N4-24110-00-X5	FUEL TANK COMP.	2	MXR
3J1-24240-10	.GRAPHIC, FUEL TANK	1	FOR MXR

5. Note that the illustrations for reference in finding parts numbers are not to be used for assembling. When assembling, please use the applicable service manual.

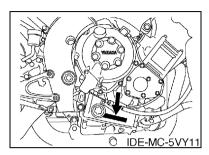
6. The asterisk (\*) before a reference number indicates modified items after the first edition.

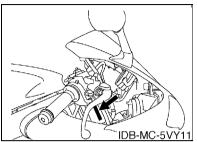
### **FOREWORD**

#### 7. Applicable Serial No.

Engine Serial No.

Frame Serial No.





#### 8. Applicable Colour Code (The (\*) mark shows Model colour.)

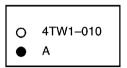
Abbreviation	Colour Name	Colour Code
BWC1(*)	BLUISH WHITE COCKTAIL 1	0390
DBNM8	DARK BLUISH GRAY METALLIC 8	0919
DPBMC(*)	DEEP PURPLISH BLUE METALLIC C	0564
LGB	LOW GLOSS BLACK	0098
MBL2	MAT BLACK 2	0582
SMX(*)	BLACK METALLIC X	0903
VRC1	VIVID RED COCKTAIL 1	0121

#### **MODEL LABEL**

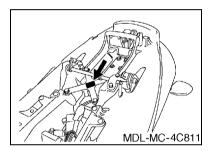
- (1) A label called "Model Label" is affixed in the location as indicated in (3) below. When using this parts catalogue, please be sure to cross–reference the "model code production code No." in the catalogue with the "model code production code No." indicated on the Model Label affixed onto the product concerned.
- (2) "Model Label" Indication

	а	b
0	xxxx –	XXX
•	x (	

- a: Model Type Code
- b: Production Code No.
- c: Colouring Type



(3) Model Label Affixing Location



(4) Colouring Information

Model Code	Colouring Type Code	Colour Code	Colour Name	Abbrevia- tion
	А	0564	DEEP PURPLISH BLUE METALLIC C	DPBMC
4C81	В	0903	BLACK METALLIC X	SMX
	C 0390 BLUISH WHITE COCKTAIL 1		BLUISH WHITE COCKTAIL 1	BWC1

(5) Model Code – Production Code Number of Model Listed in This Parts Catalogue

Model Code	Production Code No.	Country (destination)	Model Code	Production Code No.	Country (destination)
	010	EUROPE 1			
	050	EUROPE 2			
	000	FINLAND			
4C81	060	GREECE			
	070	UNITED KINGDOM			
	000	IRELAND			
	080	SOUTH AFRICA			

## **CONTENTS**

#### **ENGINE**

	B2
CYLINDER	B4
CRANKSHAFT & PISTON	B5
VALVE	B6
CAMSHAFT & CHAIN	B8
WATER PUMP	
RADIATOR & HOSE	
OIL PUMP	
OIL CLEANER	
INTAKE	
INTAKE 2	СЗ
AIR INDUCTION SYSTEM	
EXHAUST	
CRANKCASE	
CRANKCASE COVER 1	
STARTER	
CLUTCH	
TRANSMISSION	
SHIFT CAM & FORK	
SHIFT SHAFT	D4
CHASSIS	
FRAME	D5
FENDER	D8
FENDERSIDE COVER	
SIDE COVER	D11
SIDE COVERREAR ARM	D11 D12
SIDE COVERREAR ARMREAR SUSPENSION	D11 D12 D14
SIDE COVER	D11 D12 D14 D15
SIDE COVER	D11 D12 D14 D15 E2
SIDE COVER REAR ARM REAR SUSPENSION STEERING FRONT FORK FUEL TANK	D11 D12 D14 D15 E2 E4
SIDE COVER REAR ARM REAR SUSPENSION STEERING FRONT FORK FUEL TANK SEAT	D11 D12 D14 D15 E2 E4 E7
SIDE COVER REAR ARM REAR SUSPENSION STEERING FRONT FORK FUEL TANK SEAT FRONT WHEEL	D11 D12 D14 D15 E2 E4 E7 E8
SIDE COVER REAR ARM REAR SUSPENSION STEERING FRONT FORK FUEL TANK SEAT	D11 D12 D14 D15 E2 E4 E7 E8
SIDE COVER REAR ARM REAR SUSPENSION STEERING FRONT FORK FUEL TANK SEAT FRONT WHEEL FRONT BRAKE CALIPER REAR WHEEL	D11 D12 D14 D15 E2 E4 E7 E8 E9 E10
SIDE COVER REAR ARM REAR SUSPENSION STEERING FRONT FORK FUEL TANK SEAT FRONT WHEEL FRONT BRAKE CALIPER	D11 D12 D14 D15 E2 E4 E7 E8 E9 E10 E12
SIDE COVER REAR ARM REAR SUSPENSION STEERING FRONT FORK FUEL TANK SEAT FRONT WHEEL FRONT BRAKE CALIPER REAR WHEEL REAR BRAKE CALIPER STEERING HANDLE & CABLE FRONT MASTER CYLINDER	D11 D12 D14 D15 E2 E4 E7 E8 E9 E10 E12 E13
SIDE COVER REAR ARM REAR SUSPENSION STEERING FRONT FORK FUEL TANK SEAT FRONT WHEEL FRONT BRAKE CALIPER REAR WHEEL REAR BRAKE CALIPER STEERING HANDLE & CABLE FRONT MASTER CYLINDER STAND & FOOTREST	D111 D122 D144 D15 E2 E4 E7 E8 E9 E10 E12 E13 E14 E15
SIDE COVER REAR ARM REAR SUSPENSION STEERING FRONT FORK FUEL TANK SEAT FRONT WHEEL FRONT BRAKE CALIPER REAR WHEEL REAR BRAKE CALIPER STEERING HANDLE & CABLE FRONT MASTER CYLINDER	D111 D122 D144 D15 E2 E4 E7 E8 E9 E10 E12 E13 E14 E15
SIDE COVER REAR ARM REAR SUSPENSION STEERING FRONT FORK FUEL TANK SEAT FRONT WHEEL FRONT BRAKE CALIPER REAR WHEEL REAR BRAKE CALIPER STEERING HANDLE & CABLE FRONT MASTER CYLINDER STAND & FOOTREST	D11 D12 D14 D15 E2 E4 E7 E8 E9 E10 E12 E13 E14 E15 F4

GENERATOR	F	1
STARTING MOTOR	F	1
	F	
	G	
	G	
TAILLIGHT	G	4
	G	
	G	
ELECTRICAL 2	G	8
	INDEX	
NUMERICAL INDEX	N	11

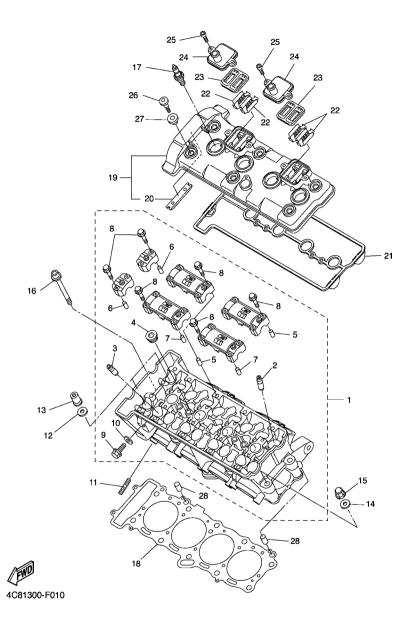


FIG. 1 CYLINDER HEAD

REF	· · · · · · · · ·						
NO.	PART NO.	DESCRIPTION	FOCK	500			REMARKS
1	4C8-11101-00	CYLINDER HEAD ASSY		1			
2	4C8-11133-10	.GUIDE, VALVE 1		8			
3	4C8-11134-10	.GUIDE, VALVE 2		8			
4	90340-18002	.PLUG, STRAIGHT SCREW		3			
5	91808-16023	.PIN, DOWEL		2			
6	91808–16023	.PIN, DOWEL		2	-	- † -	
7	91808-16023	.PIN, DOWEL		2			
8	90105-06027	.BOLT, FLANGE	2	0			
9	95024-06012	.BOLT, FLANGE		1			
10	90430-06014	.GASKET		1			
11	95612–08625	BOLT, STUD	-	8	-	- † -	
12	90201-10050	WASHER, PLATE		8			
13	90179–10414	NUT		8			
14	90201-10050	WASHER, PLATE		2			
15	90176–10075	NUT, CROWN		2			
16	90110-06212	BOLT, HEXAGON SOCKET HEAD		2 -	-	- + -	
17	94701-00403	PLUG, SPARK (NGK CR9EK)		4			
18	4C8-11181-00	GASKET, CYLINDER HEAD 1		1			
19	4C8-11191-00	COVER, CYLINDER HEAD 1		1			
20	5BE-12241-00	.GUIDE, STOPPER 2		1			
21	4C8-11193-00	GASKET, HEAD COVER 1	-	1 -		- † -	
22	5VY-1482K-00	PLATE		4			
23	5SL-14890-10	REED VALVE ASSY		2			
24	5VY-14899-00	CAP, CASE		2			
25	90110-06175	BOLT, HEXAGON SOCKET HEAD		4			
<u>2</u> 6	90109–066F0	BOLT		6		-	
27	5VY-1111G-00	RUBBER, MOUNT 1		6			
-							
					1		1

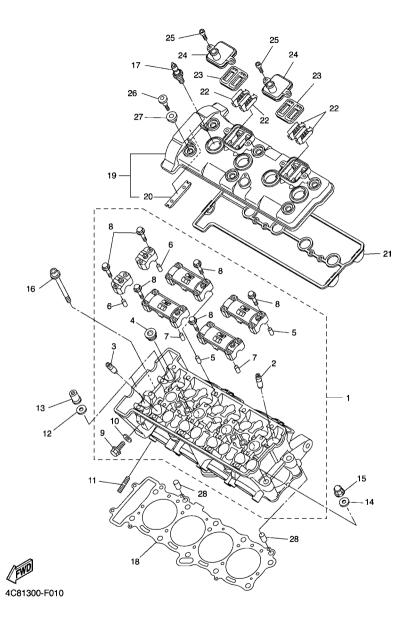
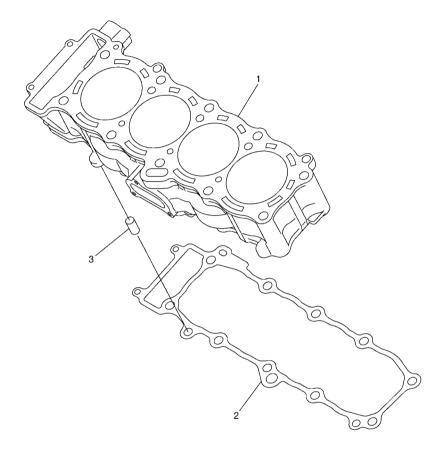


FIG. 1 CYLINDER HEAD

<b>O</b> .		DESCRIPTION	4C81			REMARKS
28 99530-	-10114	PIN, DOWEL	2			
			 1		- T -	
			 1	_   _	_ † _	
			 - 1	-   -	- † -	
			 - +	-  -	- + -	
			 - +	-  -	- + -	

**B**3





#### FIG. 2 CYLINDER

REF 10.	PART NO.	DESCRIPTION	4C81			REMARKS
1	5VY-11311-10	CYLINDER 1	1			
2	5VY-11351-00	GASKET, CYLINDER	1			
3	99530–10114	PIN, DOWEL	 2			
_			 	. =	 _	
_			 1		 	
_						
_					 -	

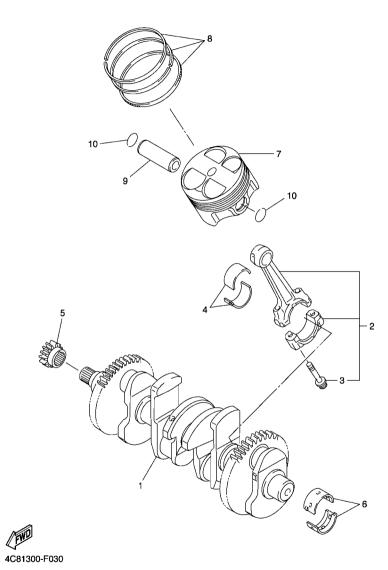


FIG. 3 CRANKSHAFT & PISTON

FIG	. 3 CRANKS	HAFT & PISTON				
REF NO.	PART NO.	DESCRIPTION	4C81		REMARKS	3
1	4C8-11411-00	CRANKSHAFT	1			
2	4C8-11650-00	CONNECTING ROD ASSY	4			
3	5VY-11654-01	.BOLT, CONNECTING ROD	2			
4	4C8-11656-00	PLANE BEARING, CONNECTING ROD	8		UR RED-BLU	E
	4C8-11656-10	PLANE BEARING, CONNECTING ROD	8		UR RED-BLA	CK
	4C8-11656-20	PLANE BEARING, CONNECTING ROD		-  -  -	UR RED-BRO	WN
	4C8-11656-30	PLANE BEARING, CONNECTING ROD	8		UR RED-GRE	EN
5	5VY-11549-00	SPROCKET, CAM CHAIN	1			
6	5VY-11416-A0	PLANE BEARING, CRANKSHAFT 1	10		UR WHITE	
	5VY-11416-00	PLANE BEARING, CRANKSHAFT 1	10		UR BLUE	
	5VY-11416-10	PLANE BEARING, CRANKSHAFT 1	10	-  -  -	UR BLACK	
	5VY-11416-20	PLANE BEARING, CRANKSHAFT 1	10		UR BROWN	
	5VY-11416-30	PLANE BEARING, CRANKSHAFT 1	10		UR GREEN	
7	4C8-11631-00	PISTON (STD)	4			
8	4C8-11603-00	PISTON RING SET (STD)	4			
9	4C8-11633-00	PIN, PISTON	4	-  -  -	+-	
10	93450-18157	CIRCLIP	8			
				-   -		
				-  -  -		
1						

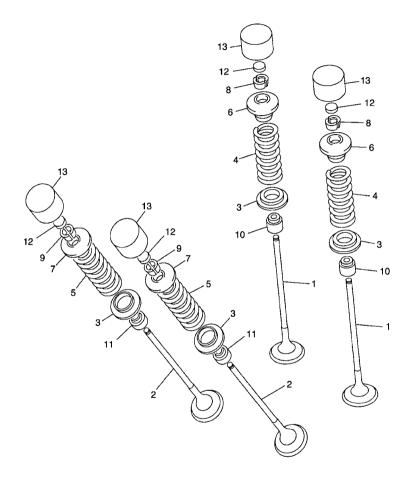




FIG. 4 VALVE

FIG	. 4 VALVE			
REF NO.	PART NO.	DESCRIPTION	4C81	REMARKS
1	4C8-12111-00	VALVE, INTAKE	8	
2	4C8-12121-00	VALVE, EXHAUST	8	
3	4C8-12116-00	SEAT, VALVE SPRING	16	
4	4C8-12113-00	SPRING, VALVE INNER	8	
5	4C8-12114-00	SPRING, VALVE OUTER	8	
6	4C8-12117-00	RETAINER, VALVE SPRING	8	 
7	4C8-12127-00	RETAINER, VALVE SPRING	8	
8	1AA-12118-00	COTTER, VALVE	16	
9	1WG-12118-00	COTTER, VALVE	16	
10	3P6-12129-00	SEAL, VALVE STEM	8	
11	4SV-12119-00	SEAL, VALVE STEM	8	 
12	3LD-12168-K1	PAD, ADJUSTING (1.60)	16	UR
	3LD-12168-M1	PAD, ADJUSTING (1.65)	16	UR
	3LD-12168-R1	PAD, ADJUSTING (1.70)	16	UR
	3LD-12168-U1	PAD, ADJUSTING (1.75)	16	UR
	3LD-12168-W1	PAD, ADJUSTING (1.80)	16	 -
	3LD-12168-Y1	PAD, ADJUSTING (1.85)	16	UR
	3LD-12169-11	PAD, ADJUSTING (1.90)	16	UR
	3LD-12169-31	PAD, ADJUSTING (1.95)	16	UR
	3LD-12169-50	PAD, ADJUSTING (2.00)	16	UR
	3LD-12169-70	PAD, ADJUSTING (2.05)	16	 -
	3LD-12169-90	PAD, ADJUSTING (2.10)	16	UR
	3LD-12169-E0	PAD, ADJUSTING (2.15)	16	UR
	3LD-12169-G0	PAD, ADJUSTING (2.20)	16	UR
	3LD-12169-J0	PAD, ADJUSTING (2.25)	16	UR
	3LD-12169-L0	PAD, ADJUSTING (2.30)	16	 - -ŪR
	3LD-12169-N0	PAD, ADJUSTING (2.35)	16	UR
1				
l			1	

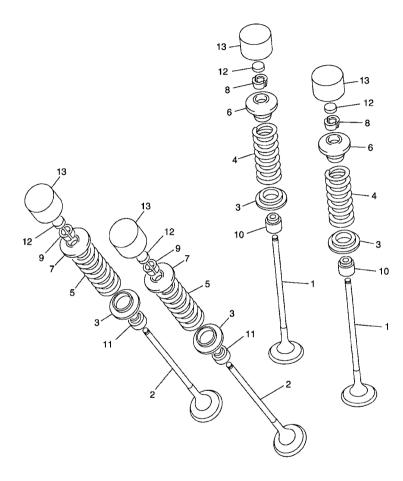




FIG. 4 VALVE

EF O.	PART NO.	DESCRIPTION	4C81	REMARKS
	3LD-12169-T0	PAD, ADJUSTING (2.40)	16	UR
3	4C8-12153-20	LIFTER, VALVE	16	UR BLUE
	4C8-12153-30	LIFTER, VALVE	16	UR RED
	4C8-12153-09	LIFTER, VALVE (O/S)	16	AP GREEN
_				
_				
_				+-
_				

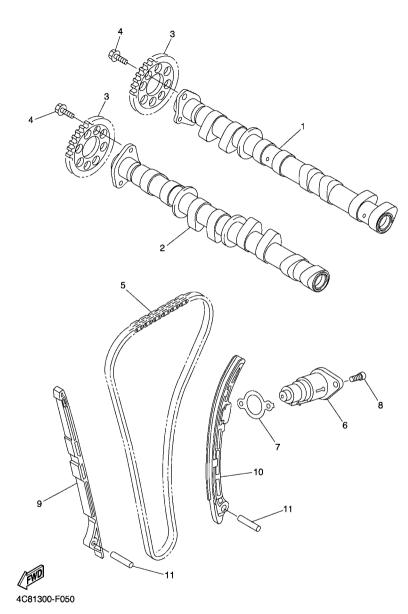


FIG. 5 CAMSHAFT & CHAIN

REF.	PART NO.	DESCRIPTION	,	-			DEMARKS
IO.			2				REMARKS
	4C8-12170-00	CAMSHAFT ASSY 1		1			
	4C8-12180-00	CAMSHAFT ASSY 2		1			
3	4C8-12176-00	SPROCKET, CAM CHAIN		2			
4	90105–07006	BOLT, FLANGE		4			
5	94591–60124	CHAIN		1			
6	4C8-12210-00	TENSIONER ASSY, CAM CHAIN		1		† - -	
7	2D1-12213-00	GASKET, TENSIONER CASE		1			
8	90110-06106	BOLT, HEXAGON SOCKET HEAD		2			
9	4C8-12251-00	DAMPER, CHAIN 1		1			
10	4C8-12252-00	DAMPER, CHAIN 2		1			
 11	93607–44002	PIN, DOWEL			-	+- -	
						+ -  -	

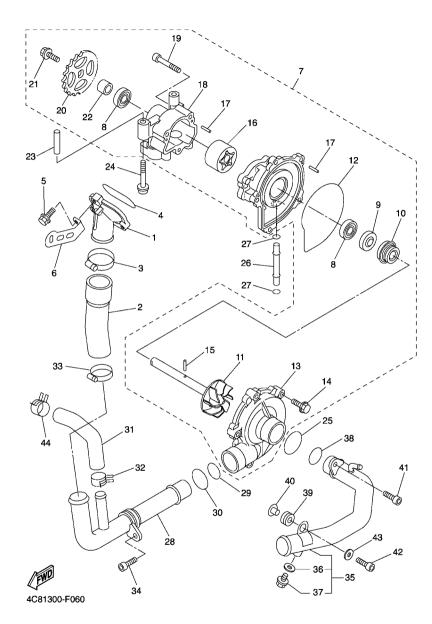


FIG. 6 WATER PUMP

REF				-				DEMARKS
NO.	PART NO.	DESCRIPTION		£28				REMARKS
1	5VY-12469-00	JOINT 1		1				
2	5VY-12576-00	HOSE 1		1				
3	90450–38040	HOSE CLAMP ASSY		1				
4	93210–47675	O-RING		1				
5	95024-06025	BOLT, FLANGE		3				
6	5VY-12637-00	STAY 1	-	1			† -	
7	4C8-12420-00	WATER PUMP ASSY		1				
8	93306-00106	.BEARING		2				
9	93102-12372	.OIL SEAL		1				
10	4C8-12438-00	.SEAL, MECHANICAL		1				
11	5VY-12450-10	.IMPELLER SHAFT ASSY	-	1 -			<del> </del>	
12	4XV-12439-00	.O-RING		1				
13	5VY-12422-00	.COVER, HOUSING		1				
14	90105–06065	.BOLT, FLANGE		5				
15	93603–17070	.PIN, DOWEL		1				
- <u>-</u> 16	5VY-13310-10	.ROTOR ASSY 1	-	1 -			+ - -	
17	93603–12007	.PIN, DOWEL		4				
18	5VY-13336-00	.HOUSING, ROTOR		1				
19	91312-06040	.BOLT		3				
20	5VY-13355-00	.SPROCKET, DRIVEN		1				
	90105-06066		-	1 -		_	<del> </del>	
	5VY-12456-10	.WASHER		1				
23	91808–30031	PIN, DOWEL		1				
	90110-06167	BOLT, HEXAGON SOCKET HEAD						
				2				
	93210–357A2 –	O-RING	-	1 _	L_	_		
	4XV-12485-00	PIPE 5		1				
27	93210-06667	O-RING		2				
1								

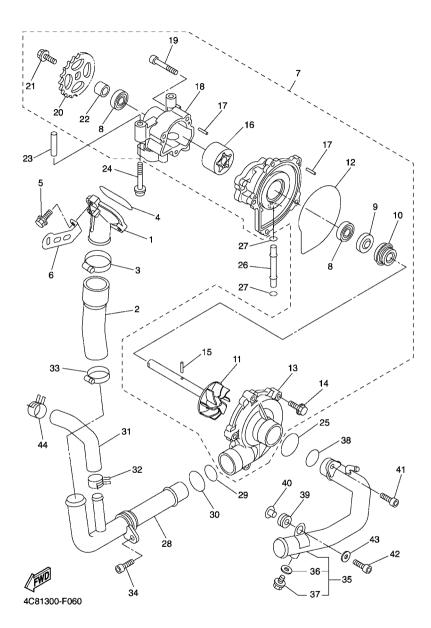


FIG. 6 WATER PUMP

FIG	FIG. 6 WATER PUMP									
REF.	PART NO.	DESCRIPTION	4C81				REMARKS			
28	5VY-12481-10	PIPE 1	1							
29	93210-235A1	O-RING	1							
30	93210–27370	O-RING	1							
31	5VY-12588-00	HOSE 5	1							
32	90467-200A0	CLIP	1							
33	90450–32001	HOSE CLAMP ASSY	1		1-	† -				
34	90110-06161	BOLT, HEXAGON SOCKET HEAD	1							
35	4C8-12484-00	PIPE 4	1							
36	90430-06014	.GASKET	1							
37	90153-06002	.SCREW, HEXAGON	1							
38	93210–235A1	O-RING	1		1-	† -				
39	90480-12010	GROMMET	1							
40	90387-06112	COLLAR	1							
41	90110-06161	BOLT, HEXAGON SOCKET HEAD	1							
42	90110-06174	BOLT, HEXAGON SOCKET HEAD	1							
43	90201–06079	WASHER, PLATE	1		1-					
44	90467-200A0	CLIP	1							
				- -	1-	-				
				- -	- -	† -				
7										
1						1				

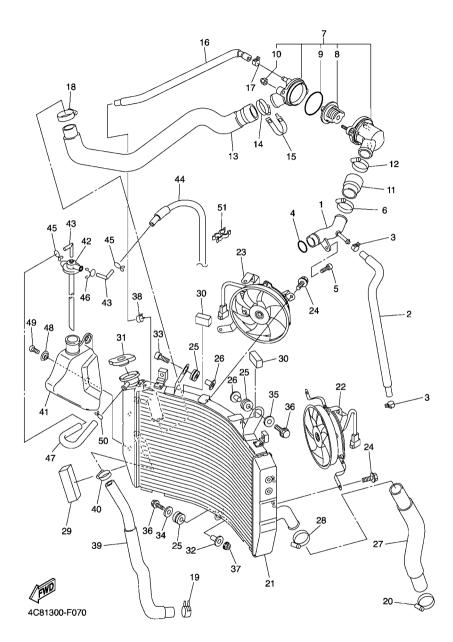


FIG. 7 RADIATOR & HOSE

FIG	I. / NADIATO	A A HUSE					
REF NO.		DESCRIPTION	4C81				REMARKS
1	4C8-12485-00	PIPE 5	1				
2	4C8-1243A-00	HOSE 1	1				
3	90467-11090	CLIP	2				
4	93210-235A1	O-RING	1				
5	90110-06168	BOLT, HEXAGON SOCKET HEAD	1				
6	90450–35001	HOSE CLAMP ASSY	1	- -	· -  -	†-	
7	5VY-12410-10	THERMOSTAT ASSY	1				
8	5LP-12411-00	.THERMOSTAT	1				
9	93210-49046	.O-RING	1				
10	90176-06014	.NUT, CROWN	2				
11	4C8-12579-00	HOSE 4	1	- -	-  -	†-	
12	90450-38040	HOSE CLAMP ASSY	1				
13	4C8-12577-00	HOSE 2	1				
14	90450-38040	HOSE CLAMP ASSY	1				
15	5GV-1246A-00	COVER 1	1				
16	4C8-12552-00	HOSE 8	1	- -	· - -	+-	
17	90467-11044	CLIP	1				
18	90450-35001	HOSE CLAMP ASSY	1				
19	90467-200A0	CLIP	1				
20	90450-32001	HOSE CLAMP ASSY	1				
21	4C8-12461-00	RADIATOR ASSY	1	- -	-	+-	
22	4C8-12405-00	BLOWER ASSY	1				
23	4C8-12405-10	BLOWER ASSY	1				
24	5GJ-12675-00	BOLT, BLOWER HOLDING	6				
25	90480–15363	GROMMET	3				
26	90387-0700G	COLLAR		- -	· - -	+-	
27	4C8-12551-00	HOSE 7	1				

**B**11

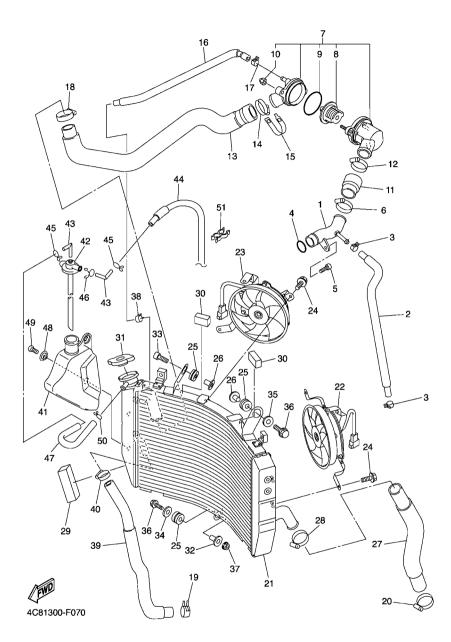


FIG. 7 RADIATOR & HOSE

	FIG. 7 HADIATOR & HOSE									
REF NO.	PART NO.	DESCRIPTION	4C81				REMARKS			
28	90450-35001	HOSE CLAMP ASSY	1							
29	4C8-12659-00	DAMPER, AIR SHROUD 2	1							
30	4C8-12668-00	DAMPER, AIR SHROUD 3	2							
31	5SL-12462-00	CAP, RADIATOR	1							
32	90387-0700G	COLLAR	1							
33	91317–06030	BOLT	1	- -	-	+ -				
34	90201-06071	WASHER, PLATE	1							
35	90201-06074	WASHER, PLATE	1							
36	95827-06030	BOLT, FLANGE	2							
37	95607-06200	NUT, SELF U-FLANGE	1							
38	90467–11090	CLIP	1	1 –  -	- -	+ -				
39	4C8-12589-00	HOSE 6	1							
40	90450-22017	HOSE CLAMP ASSY	1							
41	4C8-21871-00	TANK, RECOVERY	1							
42	2C0-21875-00	CAP	1							
43	26H-21828-00	ELBOW	2	1	- -	+-				
44	4C8-21816-00	PIPE 1	1							
45	90467-08003	CLIP	2							
46	90467-10M04	CLIP	1							
47	4C8-1243F-00	HOSE,3	1							
48	90387–06681	COLLAR	2	- -	- -	+-				
49	92012-06014	BOLT, BUTTON HEAD	2							
50	90467-08075	CLIP	1							
51	90464-11M24	CLAMP	2							
			-	- -	- -	+-				
_										

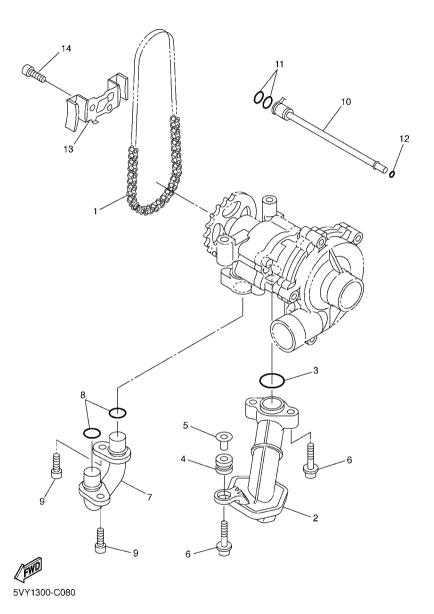


FIG. 8 OIL PUMP

FIG	FIG. 8 OIL PUMP										
REF NO.	PART NO	DESCRIPTION	4C81				REMARKS				
1	94580–25078	CHAIN (DID25 78LE)	1								
2	4C8-13410-00	STRAINER HOUSING ASSY	1								
3	93210-22298	O-RING	1								
4	90480-13010	GROMMET	1								
5	5VY-13117-10	COLLAR, DISTANCE	1								
6	90110-06173	BOLT, HEXAGON SOCKET HEAD	3		-	+ -					
7	5VY-13416-00	PIPE, OIL 1	1								
8	93210-14003	O-RING	2								
9	90110-06161	BOLT, HEXAGON SOCKET HEAD	2								
10	5VY-1316E-00	PIPE, DELIVERY 5	1								
11	93210-09165	O-RING	2		- -	+ - -					
12	93210-06667	O-RING	1								
13	5VY-13898-00	HOLDER	1								
14	90110-06182	BOLT, HEXAGON SOCKET HEAD	2								
					- -	<del> </del>					
					_						
				- -	- -	<del> </del>					
1											

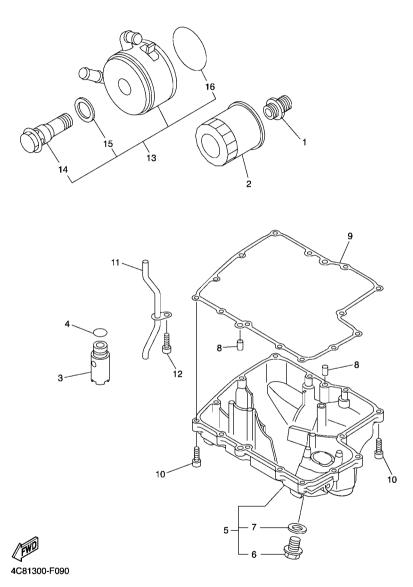


FIG. 9 OIL CLEANER

NO.	PART NO.	DESCRIPTION	190	3			REMARKS
	90401–20145	BOLT, UNION		1			
2	5GH-13440-20	ELEMENT ASSY, OIL CLEANER		1			
3	5VY-13490-00	RELIEF VALVE ASSY		1			
4	93210-15566	O-RING		1			
5	4C8-13417-00	COVER, STRAINER		1			
6	90340–14132	.PLUG, STRAIGHT SCREW		1 -	<u> </u>	 <del> </del>	
7	214-11198-01	.GASKET		1			
8	99530-08012	PIN, DOWEL		2			
9	4C8-13414-00	GASKET, STRAINER COVER		1			
10	91312-06025	BOLT	1	4			
11	5VY-13161-00	PIPE, DELIVERY 1		1 -	-	  -	
12	90110-06182	BOLT, HEXAGON SOCKET HEAD		1			
13	5VY-13470-00	OIL COOLER ASSY		1			
14	5EB-12822-00	.BOLT, UNION		1			
15	5EB-13475-00	.GASKET		1			
16	5JW-13473-00	.O-RING	-	1 -		 	
_				-	-	  -	
-		. – – – – – – – – – – – – – – –	-	-	-	 	

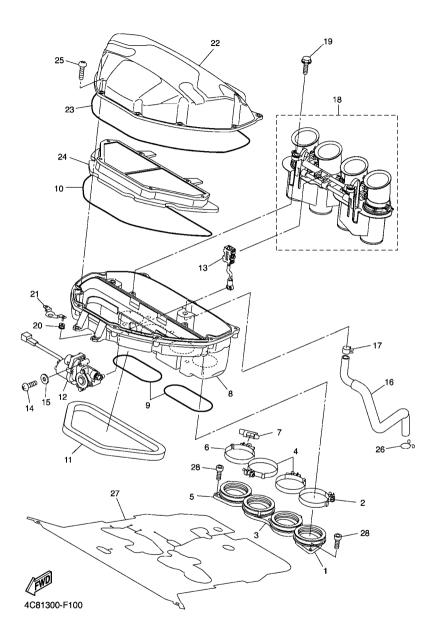


FIG. 10 INTAKE

							1
REF NO.	PART NO.	DESCRIPTION	50	5			REMARKS
1	4C8-13595-00	JOINT		1			
2	90450-62002	HOSE CLAMP ASSY		1			
3	4C8-13596-00	JOINT, CARBURETOR 2		1			
4	90450-62002	HOSE CLAMP ASSY		2			
5	4C8-13598-00	JOINT, CARBURETOR 4		1			
6	90450-62002	HOSE CLAMP ASSY		1	-	- † -	
7	2C0-13881-00	COVER 1		1			
8	4C8-14411-00	CASE, AIR CLEANER 1		1			
9	4C8-14462-00	SEAL		2			
10	4C8-14457-00	SEAL		1			
11	4C8-14467-00	SEAL		1	-	- † -	
12	4C8-85850-00	GEARED MOTOR COMP.		1			
13	4C8-14490-00	SHAFT ASSY		1			
14	98502-05035	SCREW, PAN HEAD		3			
15	92902-05600	WASHER, PLATE		3			
16	4C8-15393-00	PIPE, BREATHER 2		1 -	-	- † -	
17	90467-140A5	CLIP		1			
18	4C8-1440B-00	JOINT ASSY		1			
19	90159-05035	SCREW, WITH WASHER		2			
20	90480-08264	GROMMET		2			
21	4C8-14498-00	STAY 1		1 -	-	- † -	
22	4C8-14421-00	CASE, AIR CLEANER 2		1			
23	4C8-14452-00	SEAL		1			
24	4C8-14451-00	ELEMENT, AIR CLEANER		1			
25	98902-05020	SCREW, BIND		9			
26	90467–14015	CLIP		1 -	-	- † -	
27	4C8-12682-00	PROTECTOR, HEAT		1			
							I.

**B**15

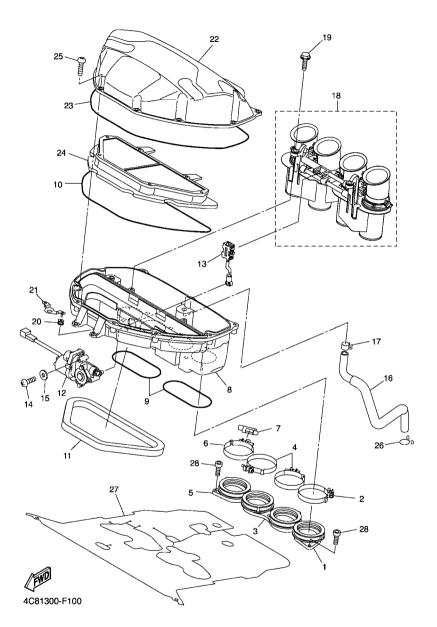


FIG. 10 INTAKE

REF. NO. PART NO.	DESCRIPTION	4C81		REMARKS
28 91312-06016	BOLT	7		
			-	
			- + - -	
			-	
		_   _   _   .	-	
			-	

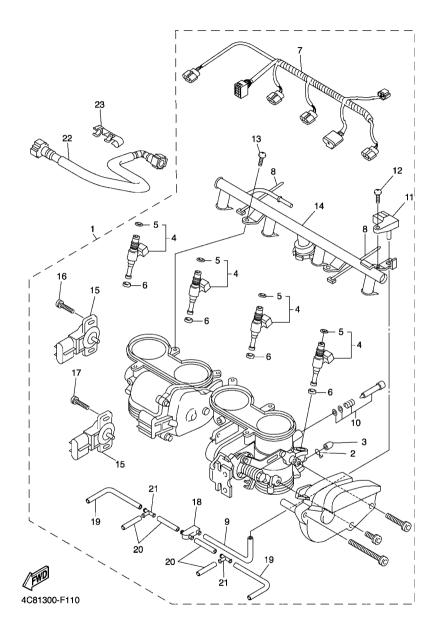


FIG. 11 INTAKE 2

FIG	FIG. 11 INTAKE 2										
REF NO.	PART NO.	DESCRIPTION	4081	REMARKS							
1	4C8-13750-00	THROTTLE BODY ASSY	1								
2	8A7-14139-00	.CLIP, PIPE	4								
3	895–14169–00	.CAP	4								
4	4C8-13761-00	.INJECTOR ASSY	4								
5	5PS-14147-00	O-RING	1								
6	8FP-13556-00	.GASKET, MANIFOLD	- 4   -	-							
7	4C8-82386-00	EXTENSION, WIRE HARNESS	1								
8	4KM-14137-00	.CLIP	2								
9	5JW-14987-00	.HOSE	1								
10	2C0-14105-00	.PILOT SCREW SET	4								
11	2C0-82380-00	.SENSOR, PRESSURE	-   -   -	-							
12	2C0-14216-00	.SCREW	1								
13	98502-06012	.SCREW, PAN HEAD	2								
14	4C8-13930-00	.PIPE INLET ASSEMBLY	1								
15	2C0-85885-00	.THROTTLE SENSOR ASSY	2								
16	8CC-14216-10	.SCREW		-							
17	5FL-14216-00	.SCREW	2								
18	3XV-14251-00	.NIPPLE	1								
19	5FL-14349-10	.PIPE	2								
20	5JW-14396-00	.PIPE	4								
21	68V-24376-00	.PIPE, JOINT 1									
22	4C8-13971-00	PIPE, FUEL 1	1								
23	90464–16005	CLAMP	1								
			-   -	-							
-											
			1 1 1 1								

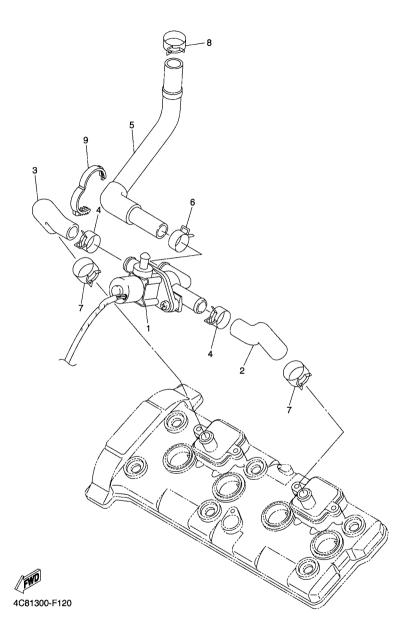


FIG. 12 AIR INDUCTION SYSTEM

FIG. 12 AIR INDUCTION SYSTEM				
REF. IO. PART NO.	DESCRIPTION	4081	REMARKS	
1 4C8-14840-00	AIR CUT VALVE ASSY	1		
2 4C8-14881-00	HOSE, BEND 1	1		
3 4C8-14882-00	HOSE, BEND 2	1		
4 90467–18172	CLIP	2		
5 4C8-14883-00	HOSE, BEND 3	1		
6 90467–18172	CLIP		-	
7 90467–180A0	CLIP	2		
8 90467–17128	CLIP	1		
9 90464–28003	CLAMP	1		
			-	
			_	
			_	
	<b> </b>			

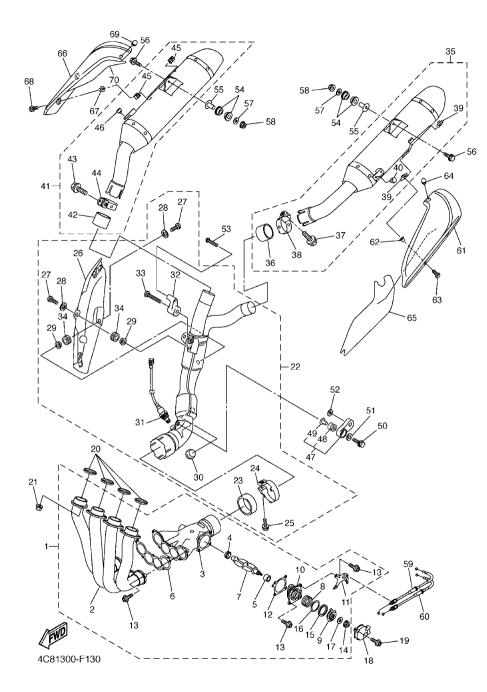


FIG. 13 EXHAUST

REF NO.	PART NO.	DESCRIPTION	4C81		REMARKS
1	4C8-14610-00	EXHAUST PIPE ASSY 1	1		
2	4C8-14602-00	.EXHAUST PIPE COMP.	1		
3	4C8-14615-00	.JOINT, EXHAUST 1	1		
4	5VY-14816-00	.PLUG, BLIND	1		
5	5VY-14638-00	.COLLAR	2		
6	5VY-14623-00	.GASKET, EXHAUST PIPE			
7	5VY-14821-00	.ARM, SHAFT (VALVE)	1		
8	5VY-14811-00	.HOUSING	1		
9	5VY-14865-10	.PULLEY	1		
10	5VY-14856-00	.SPRING	1		
11	5VY-14867-00	BRACKET	- 1   -	-   -	
12	5VY-14643-00	.GASKET 3	1		
13	90110-06110	.BOLT, HEXAGON SOCKET HEAD	7		
14	90179-06M28	.NUT	1		
15	5VY-14648-00	.COLLAR 2	1		
16	5VY-14674-00	.VALVE, PLATE	- 1   -		
17	92990-06200	.WASHER, PLAIN	1		
18	5VY-14826-00	PROTECTOR, EXHAUST	1		
19	90110-06110	BOLT, HEXAGON SOCKET HEAD	2		
20	4FM-14613-00	GASKET, EXHAUST PIPE	4		
21	90179–08410		- 8   -		
22	4C8-14740-00	CATALYST ASSY.	1		
23	4C8-14755-00	.GASKET, SILENCER	1		
24	4C8-14715-00	.BAND, MUFFLER	1		
25	95814-08030	.BOLT, FLANGE	1		
26	4C8-14738-00	.PROTECTOR, MUFFLER 3	- <sub>1</sub>  -		
27	92014-06012	.BOLT, BUTTON HEAD	4		

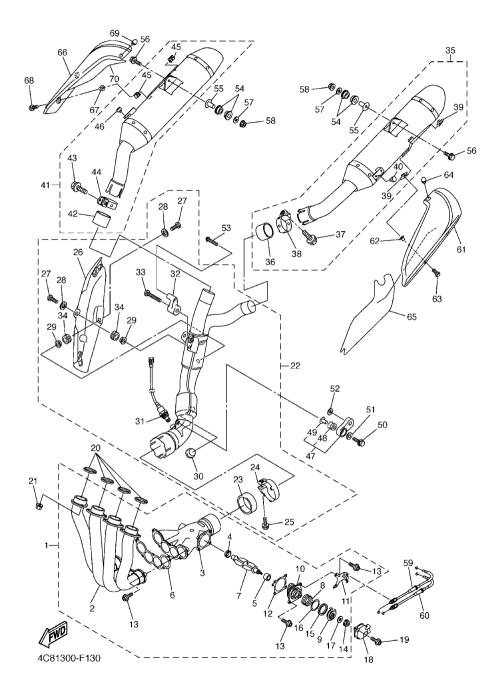


FIG. 13 EXHAUST

FIG	I. IS EXHAUS			
REF NO.		DESCRIPTION	4C81	REMARKS
28	90201–06079	.WASHER, PLATE	4	
29	90387–06188	.COLLAR	4	
30	4FM-24181-00	.DAMPER, LOCATING 1	1	
31	4C8-8592A-00	.SENSOR	1	
32	4C8-21880-00	.STAY ASSY. ,1	1	
33	90111–08021	.BOLT,HEX. SOCKET BUTTON		
34	90480-12021	.GROMMET	4	
35	4C8-14710-00	MUFFLER ASSY 1	1	
36	5VY-14714-00	.GASKET, MUFFLER	1	
37	90105-08063	.BOLT, FLANGE	1	
38	5VY-14715-00	.BAND, MUFFLER		
39	90183-060A2	.NUT, SPRING	2	
40	90338-06007	.PLUG	1	
41	4C8-14720-00	MUFFLER ASSY 2	1	
42	5VY-14714-00	.GASKET, MUFFLER	1	
43	90105–08063	.BOLT, FLANGE		
44	3D8-14715-00	.BAND, MUFFLER	1	
45	90183-060A2	.NUT, SPRING	2	
46	90338-06007	.PLUG	1	
47	4C8-21890-00	STAY ASSY. ,2	1	
48	5VY-14747-00	.DAMPER, MUFFLER		
49	90387-08021	.COLLAR	1	
50	95812-08040	BOLT, FLANGE	1	
51	90201-087G2	WASHER, PLATE	1	
52	90201-10054	WASHER, PLATE	1	
53	90111–08058	BOLT, HEX. SOCKET BUTTON		
54	5VY-27424-00	DAMPER, FOOTREST 2	4	
1				
i				i i

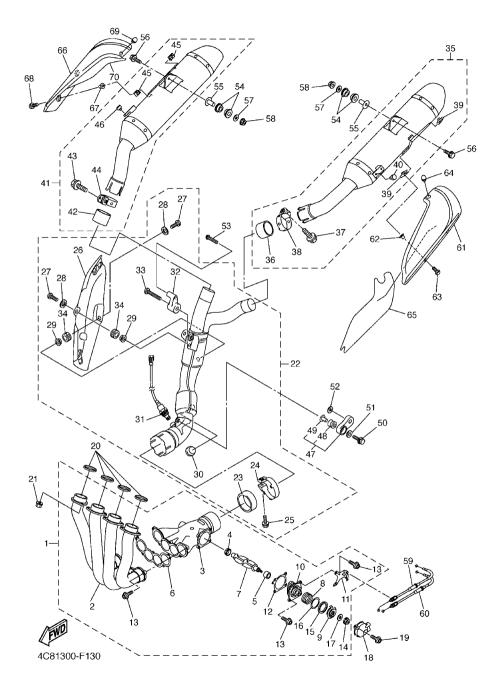


FIG. 13 EXHAUST

	. 13 EXHAUS	Г	<u> </u>	1 1
REF NO.	PART NO.	DESCRIPTION	4C81	REMARKS
55	90387-08020	COLLAR	2	
56	95814-08045	BOLT, FLANGE	2	
57	90201-08034	WASHER, PLATE	2	
58	95604-08200	NUT, U FLANGE	2	
59	4C8-1133E-00	CABLE, PULLEY 1	1	
<u>-</u>	4C8-1133F-00	CABLE, PULLEY 2	· <del> </del> - <del> </del> - <del> </del> -   -	+-
61	4C8-14718-00-P0	PROTECTOR, MUFFLER 1	1	MBL2
62	90387-062L2	COLLAR	2	
63	90111-06038	BOLT,HEX. SOCKET BUTTON	2	
64	4C8-14757-00	DAMPER, MUFFLER 2	1	
<u>-</u> 65	4C8-1475P-00	SEAT	-   -   -   -	+-
66	4C8-14728-00-P0	PROTECTOR, MUFFLER 2	1	MBL2
67	90387-062L2	COLLAR	2	
68	90111-06038	BOLT,HEX. SOCKET BUTTON	2	
69	4C8-14757-00	DAMPER, MUFFLER 2	1	
<del>-</del>	4C8-1476P-00	SEAT	· <del>                             </del>	+-
-			. – – – – – – – – – –	+-
_			. – – – –   –   –   –	+-

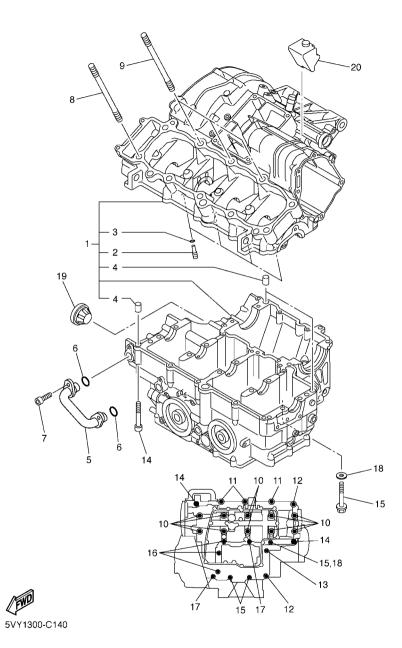


FIG. 14 CRANKCASE

FIG	. 14 CRANKC	ASE					
REF NO.	PART NO.	DESCRIPTION	4C81				REMARKS
1	4C8-15100-00	CRANKCASE ASSY	1				
2	5EB-15155-00	.NOZZLE 3	4				
3	93210-04092	.O-RING	4				
4	99530-10014	.PIN, DOWEL	3				
5	5VY-13418-10	PIPE, OIL 2	1				
6	93210–14003	O-RING	2	- -	-	† -	
7	90110-06161	BOLT, HEXAGON SOCKET HEAD	2				
8	90116-10032	BOLT, STUD	7				
9	90116-10023	BOLT, STUD	3				
10	90119-09003	BOLT, WITH WASHER	10				
11	95812-08050	BOLT, FLANGE	3		- -	+ -	
12	95812-08060	BOLT, FLANGE	2				
13	90105-08101	BOLT, FLANGE	1				
14	90109-06100	BOLT	2				
15	95812-06060	BOLT, FLANGE	3				
16	95812–06070	BOLT, FLANGE	3	- -	- -	+ -	
17	95812-06050	BOLT, FLANGE	2				
18	90430-06166	GASKET	1				
19	5PW-15361-00	GAUGE, LEVEL	1				
20	5VY-15316-00	DAMPER, ENGINE MOUNT 1	1				
					- -	+-	
			<u> </u>	- -	- -	<del> </del>	
<u></u>							

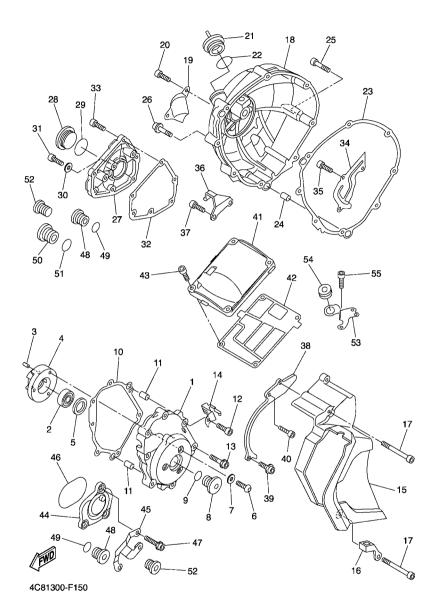


FIG. 15 CRANKCASE COVER 1

REF	PART NO.	DESCRIPTION		81				REMARKS
NO.	5VY-15411-00	COVER, CRANKCASE 1		4C81				TILWATING
2	93306–20124	BEARING		1				
3	93605–10108	PIN, DOWEL		2				
4	5VY-15164-00	HOUSING, BEARING 2		1				
	5VY-15542-00	COLLAR 2		1	_	<u>.</u> .	L _	
6	90149-06064	SCREW		3				
7	90201–06431	WASHER, PLATE		3				
8	5PX-15189-00	PLUG		1				
9	93210–22382	O-RING		1				
10	2D1-15451-10	GASKET, CRANKCASE COVER 1		1				
11	99480–10018	PIN		2	_   _	-		
12	90109-06031	BOLT		4				
13	90110-08068	BOLT, HEXAGON SOCKET HEAD		3				
14	4C8-15544-00	STAY 1		1				
15	4C8-15418-00	COVER, CHAIN CASE		1				
16	90461–08002	CLAMP		1	-	-	<del> </del>	
17	90110-06255	BOLT, HEXAGON SOCKET HEAD		3				
18	4C8-15421-00	COVER, CRANKCASE 2		1				
19	5VY-15499-00	PROTECTOR, COVER		1				
20	92014-06014	BOLT, BUTTON HEAD		2				
21	3F9-15362-00	PLUG, OIL LEVEL		1	-	-		
22	93210–27194	O-RING		1				
23	4C8-15461-00	GASKET, CRANKCASE COVER 2		1				
24	93610–20189	PIN, DOWEL		2				
25	90109–06016	BOLT		7				
26	90110-06112	BOLT, HEXAGON SOCKET HEAD	-	1	-  -	-	-	
27	5VY-15416-00	COVER, OIL PUMP		1				
1								

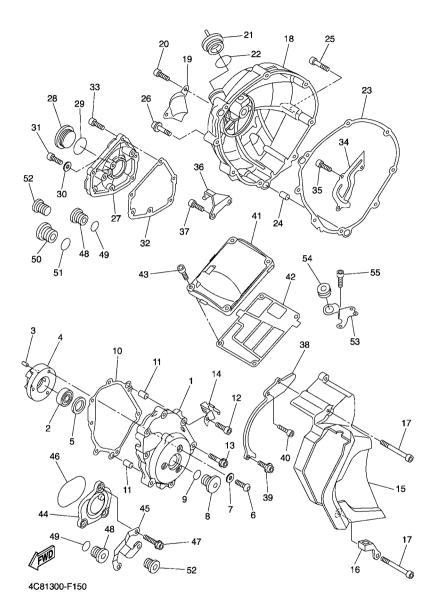


FIG. 15 CRANKCASE COVER 1

REF NO.	PART NO.	DESCRIPTION	4C81			REMARKS
28	90340-32004	PLUG, STRAIGHT SCREW	1			
29	93210-32172	O-RING	1			
30	90430-08143	GASKET	1			
31	92014-08016	BOLT, BUTTON HEAD	1			
32	4C8-15456-00	GASKET, OIL PUMP COVER 1	1			
33	90109-06014	BOLT	6	- -		+ -
34	5VY-11165-00	PLATE, BREATHER	1			
35	90110-06182	BOLT, HEXAGON SOCKET HEAD	3			
36	4C8-15441-00	HOLDER, CLUTCH CABLE	1			
37	91314-06014	BOLT	1			
38	4B1-15113-00	PLATE		- -		+-
39	90110-06277	BOLT, HEXAGON SOCKET HEAD	1			
40	90110-06276	BOLT, HEXAGON SOCKET HEAD	1			
41	5VY-15413-00	COVER	1			
42	4C8-15462-00	GASKET, CRANKCASE COVER 3	1			
43	90109-06015	BOLT	- 4	- -		<del> </del>
44	4C8-15431-00	COVER, CRANKCASE 3	1			
45	4C8-15199-00	BRACKET	1			
46	93210-57003	O-RING	1			
47	90109-06014	BOLT	3			
48	36Y-15189-00	PLUG		- -		<del> </del>
49	93210-16325	O-RING	3			
50	4H7-15189-00	PLUG	1			
51	93210-22382	O-RING	1			
52	90340-12003	PLUG, STRAIGHT SCREW	2			
53	4C8-12443-00	STAY		- -		<del>  -  </del>
54	90480-13014	GROMMET	1			
_						
I					1	

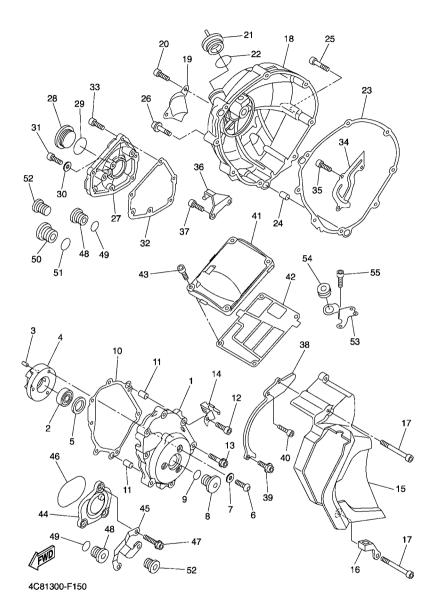


FIG. 15 CRANKCASE COVER 1

EF. PART NO. DESCRIPTION	5 6 6 6 6 6 6 6 6 6 6 6 6 6 6 6 6 6 6 6	REMARKS
91380–06014 BOLT	2	
		. – – – – -

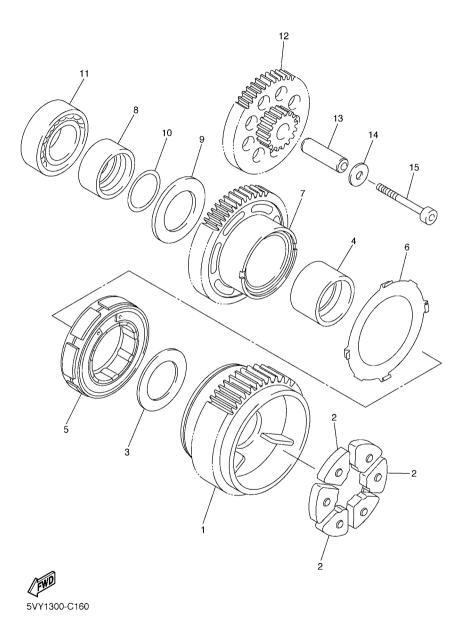


FIG. 16 STARTER

FIG	FIG. 16 STARTER						
REF NO.	DADT NO	DESCRIPTION	4C81				REMARKS
1	2D1-11537-00	GEAR, DRIVEN	1				
2	5VY-16155-00	ABSORBER 1	3				
3	90201–20016	WASHER, PLATE	1				
4	5VY-11478-00	COLLAR	1				
5	5VY-15570-00	STARTER CLUTCH ASSY	1				
6	5VY-15586-00	PLATE, STARTER CLUTCH ASSY	1	1 – †	- -	+ -	
7	5VY-15515-00	GEAR 3	1				
8	5VY-11445-00	SPACER	1				
9	90201–20017	WASHER, PLATE	1				
10	93210-18397	O-RING	1				
11	93306–20230	BEARING	-  - <sub>-</sub> 1	1 – †	-   -	-	
12	5VY-15517-00	GEAR, IDLER 2	1				
13	5VY-15521-00	SHAFT 1	1				
14	90201-06589	WASHER, PLATE	1				
15	90110-06176	BOLT, HEXAGON SOCKET HEAD	1				
		. – – – – – – – – – – – – – – – – – – –	-	<del> </del>		+-	
			-		-   -		
			-	- -	-  -	<u> </u>	

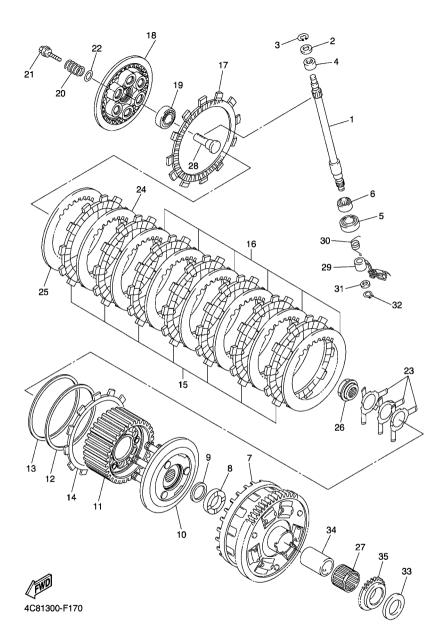


FIG. 17 CLUTCH

REF NO.	PART NO.	DESCRIPTION	4C81			REMARKS
1	2D1-16382-00	AXLE, PUSH LEVER	1			
2	92907-08600	WASHER, PLATE	1			
3	99001–07600	CIRCLIP	1			
4	93317-11096	BEARING	1			
5	93102–15212	OIL SEAL	1			
6	93315–21570	BEARING		-   -		-
7	4C8-16150-00	PRIMARY DRIVEN GEAR COMP.	1			
8	4C8-16154-00	PLATE, THRUST 1	1			
9	90208-25002	WASHER, CONICAL SPRING	1			
10	4C8-16360-00	PRESSURE PLATE ASSY 2	1			
11	4C8-16370-00	CLUTCH BOSS ASSY		-   -	-	-
12	5VY-16384-00	PLATE, SEAT	1			
13	4B1-16383-00	SPRING, CLUTCH BOSS	1			
14	5VY-16331-00	PLATE, FRICTION 2	1			
15	5VY-16321-00	PLATE, FRICTION	7			
16	5VY-16325-00	PLATE, CLUTCH 2	- 6	-   -	-	-
17	5VY-16330-00	PLATE, FRICTION 2	1			
18	4C8-16351-00	PLATE, PRESSURE 1	1			
19	93306-00304	BEARING	1			
20	90501-240A0	SPRING, COMPRESSION	6			
21	90159–06026	SCREW, WITH WASHER		-   -	-	-
22	4B1-16384-00	PLATE, SEAT	6			
23	2C0-16539-00	SPRING	3			
24	5VY-16325-00	PLATE, CLUTCH 2	1			UR (T2.0)
	4B1-16325-00	PLATE, CLUTCH 2	1			UR (T2.3)
25	5VY-16325-00	PLATE, CLUTCH 2	- 1	-  -	-	UR (T2.0)
	4B1-16324-00	PLATE, CLUTCH 1	1			UR (T1.6)

<u>C13</u>

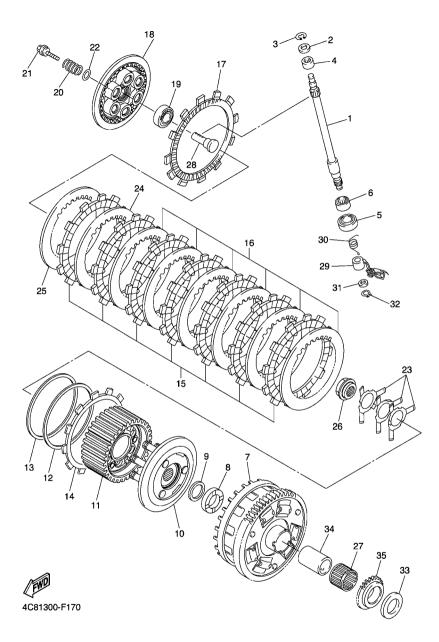


FIG. 17 CLUTCH

FIG	i. 17 CLUTCH						
REF NO.		DESCRIPTION	4C81				REMARKS
25	4B1-16325-00	PLATE, CLUTCH 2	1				UR (T2.3)
26	4C8-16377-00	NUT, LOCK	1				
27	93310-232R9	BEARING	1				
28	4XV-16356-01	ROD, PUSH 1	1				
29	4C8-16340-00	PUSH LEVER ASSY	1				
30	90508–16041	SPRING, TORSION	1	-	 	<del> </del>	
31	90201-10029	WASHER, PLATE	1				
32	99009-10400	CIRCLIP	1				
33	5VY-16164-00	PLATE, THRUST 2	1				
34	5VY-16181-00	SPACER 1	1				
35	5VY-13354-00	SPROCKET, DRIVE	1	-	 	<del> </del>	
				-	 		
				-	 	<u> </u>	
				_	_	<u> </u>	
1							

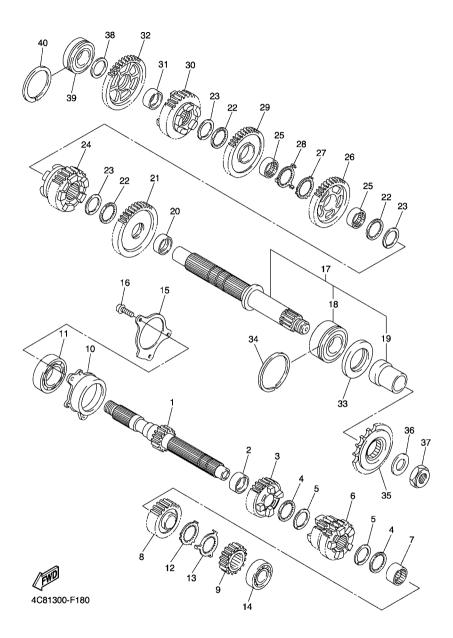


FIG. 18 TRANSMISSION

FIG	I. IO INANSIWII	3310N					
REF NO.	PART NO.	DESCRIPTION	4C81				REMARKS
1	4C8-17411-00	AXLE, MAIN (15T)	1				
2	90387–28003	COLLAR	1				
3	4C8-17151-00	GEAR, 5TH PINION (22T)	1				
4	90209–25011	WASHER	2				
5	93440–28184	CIRCLIP	2				
6	2D1-17131-00	GEAR, 3RD PINION (21/23T)	1	-  -	1-		
7	90387–25007	COLLAR	1				
8	4C8-17161-00	GEAR, 6TH PINION (26T)	1				
9	2D1-17121-10	GEAR, 2ND PINION (16T)	1				
10	5VY-15163-00	HOUSING, BEARING 1	1				
11	93306–20652	BEARING	1	-  -	1-		
12	90214–25004	WASHER, CLAW	1				
13	90214–25003	WASHER, CLAW	1				
14	93306–27208	BEARING	1				
15	5VY-17446-00	PLATE	1				
16	90110-06164	BOLT, HEXAGON SOCKET HEAD	3	-  -	-		
17	4C8-17402-00	DRIVE AXLE ASSY	1				
18	93305–20605	.BEARING	1				
19	5VY-17442-00	.COLLAR, DISTANCE	1				
20	90387–31003	COLLAR	1				
21	4C8-17221-00	GEAR, 2ND WHEEL (33T)	1		-		
22	90209-28008	WASHER	3				
23	93440-31187	CIRCLIP	3				
24	4C8-17261-00	GEAR, 6TH WHEEL (33T)	1				
25	90387–28004	COLLAR	2				
26	5VY-17241-00	GEAR, 4TH WHEEL (35T)	1			<del> </del>	
27	90214–29002	WASHER, CLAW	1				
-							
			<u> </u>			11	

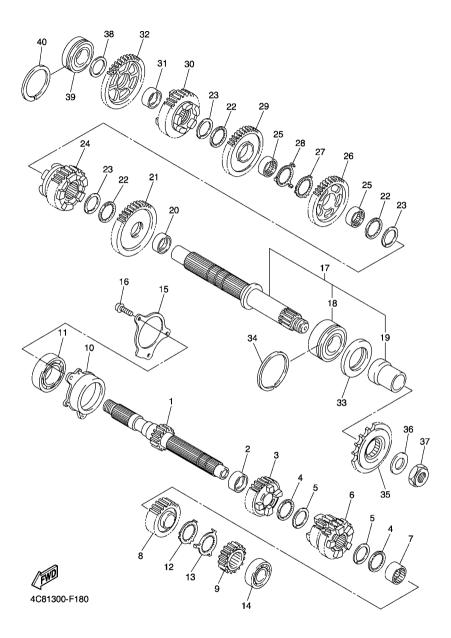


FIG. 18 TRANSMISSION

FIG	. 18 TRANSM	ISSION		
REF NO.		DESCRIPTION	4C81	REMARKS
28	90214–28002	WASHER, CLAW	1	
29	5VY-17231-00	GEAR, 3RD WHEEL (37T)	1	
30	4C8-17251-00	GEAR, 5TH WHEEL (30T)	1	
31	90387-25008	COLLAR	1	
32	5VY-17211-00	GEAR,1ST WHEEL (38T)	1	
33	93102–40330	OIL SEAL		
34	93440-62032	CIRCLIP	1	
35	4C8-17460-00	SPROCKET, DRIVE (17T)	1	
36	90201–22015	WASHER, PLATE	1	
37	90179–22019	NUT	1	
38	90201–257H0	WASHER, PLATE		-
39	93306-205A2	BEARING	1	
40	93440-52009	CIRCLIP	1	

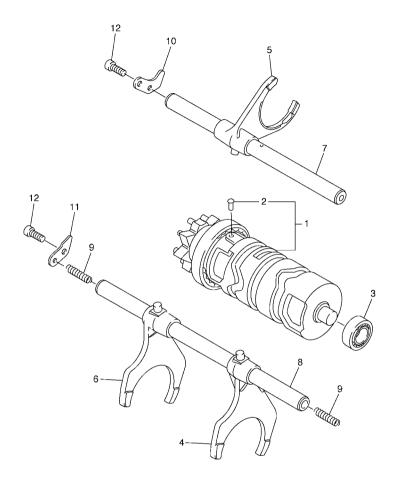




FIG. 19 SHIFT CAM & FORK										
REF NO.	PART NO.	DESCRIPTION		4C81				REMARKS		
1	5VY-18540-00	SHIFT CAM ASSY		1						
2	136-18542-00	.POINT, NEUTRAL		1						
3	93306-00106	BEARING		1						
4	5VY-18511-01	FORK, SHIFT 1		1						
5	2D1-18512-00	FORK, SHIFT 2		1						
6	5VY-18513-01	FORK, SHIFT 3	-	1	- -		-			
7	5VY-18531-00	BAR, SHIFT FORK GUIDE 1		1						
8	5VY-18535-00	BAR, SHIFT FORK GUIDE 2		1						
9	90501-064L1	SPRING, COMPRESSION		2						
10	5VY-18536-00	STOPPER, SHIFT BAR		1						
11	5VY-18562-00	PLATE, STOPPER 2	-	1	-		-			
12	90110-06182	BOLT, HEXAGON SOCKET HEAD		2						
							-			
		. – – – – – – – – – – – –			_   _		-			
		. – – – – – – – – – – –	. – – – –  -	-	-  -		-			

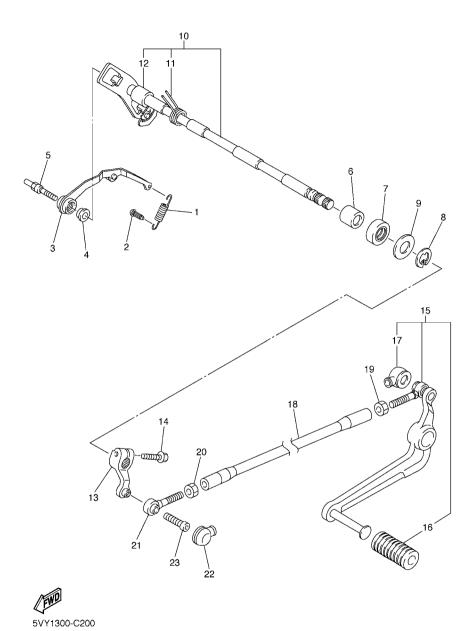


FIG. 20 SHIFT SHAFT

-10	i. 20 Shiri Sh	IAF I						
REF NO.	PART NO.	DESCRIPTION		4C81				REMARKS
1	5VY-18144-00	HANGER, SPRING		1				
2	132-16346-00	HOOK, SPRING		1				
3	5VY-18140-00	STOPPER LEVER ASSY		1				
4	90387-0804S	COLLAR		1				
5	5VY-18127-10	STOPPER, SCREW		1				
6	93317–11295	BEARING		2	-	-	† - -	
7	93102–12106	OIL SEAL (SD 12-22-5 HS)		1				
8	99002-10600	CIRCLIP		1				
9	90201-12575	WASHER, PLATE		2				
10	4C8-18101-00	SHIFT SHAFT ASSY		1				
11	90508–32020	.SPRING, TORSION		1	-  -	-	<del> </del>	
12	90387-1211D	.COLLAR		1				
13	5VY-18112-00	ARM, SHIFT		1				
14	95022-06020	BOLT, FLANGE		1				
15	5VY-18110-00	SHIFT PEDAL ASSY		1				
16	5EB-18113-00	.COVER, SHIFT PEDAL		1	-  -	-	<del> </del>	
17	4XV-18154-00	.COVER, DUST		1				
18	5VY-18115-00	ROD, SHIFT		1				
19	90170-06228	NUT(COUNTER CLOCKWISE)		1				
20	95304-06700	NUT		1				
21	5LV-18116-00	JOINT, ROD 1		1	-		+ -  -	
22	4XV-18154-00	COVER, DUST		1				
23	90111-06019	BOLT,HEX. SOCKET BUTTON		1				
					-  -	-	- -	
,								
l						1	<u> </u>	

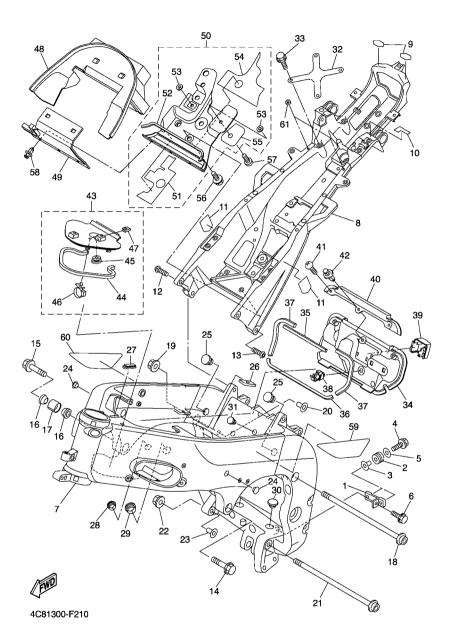


FIG. 21 FRAME

FIG	. ZI FRANE					
REF NO.	PART NO.	DESCRIPTION		4C81		REMARKS
1	4C8-2116J-00	BRACKET 7		1		
2	90480-14005	GROMMET		2		
3	90387-063E6	COLLAR		2		
4	95022-06020	BOLT, FLANGE		2		
5	90201-06M31	WASHER, PLATE		2		
6	95024–06012	BOLT, FLANGE		1	 - † -	-
7	4C8-21110-00	FRAME COMP.		1		
8	4C8-21190-00	REAR FRAME COMP.		1		
9	5VY-21268-00	SEAL		2		
10	5VY-21269-00	SEAL		1		
11	4C8-2111D-00	SEAL, 1		2	 - † -	-
12	90149-10043	SCREW		2		
13	90149-10039	SCREW		2		
14	95024-10050	BOLT, FLANGE		1		
15	95024-10050	BOLT, FLANGE		1		
16	4B1-21414-00	BOSS, ENGINE MOUNT		2	 - † -	-
17	4B1-21424-00	BOSS, ENGINE MOUNT		1		
18	90110-10005	BOLT, HEXAGON SOCKET HEAD		1		
19	90179–10696	NUT		1		
20	4C8-21495-00	BOLT, ENGINE ADJUSTING		1		
21	90110–10005	BOLT, HEXAGON SOCKET HEAD		1	 - † -	-
22	90179–10696	NUT		1		
23	4C8-21495-00	BOLT, ENGINE ADJUSTING		1		
24	90338-15004	PLUG		2		
25	90338-23004	PLUG		2		
26	2C0-24182-00	DAMPER, LOCATING 2		2	 - † -	-
27	4C8-21773-00	GROMMET		1		
1						
l						

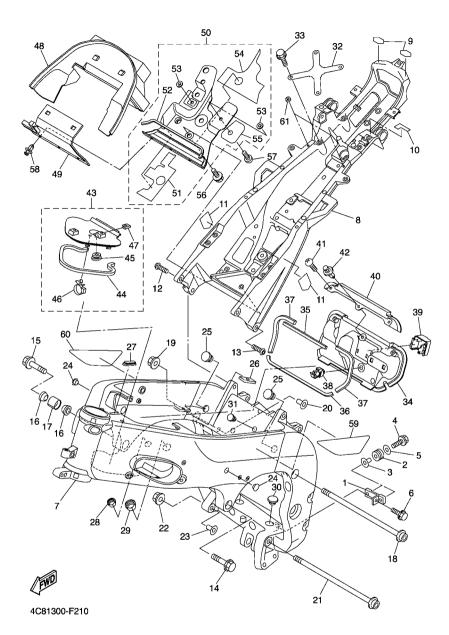


FIG. 21 FRAME

REF NO.	PART NO.	DESCRIPTION	4C81		REMARKS
28	90338-14007	PLUG	2		
29	90338-17004	PLUG	2		
30	90338-23004	PLUG	2		
31	90338-08008	PLUG	1		
32	5VY-21131-00	BRACKET	1		
33	95822-06016	BOLT, FLANGE		-	-
34	4C8-2117M-00	COVER 2	1		
35	4C8-2174X-00	DAMPER	1		
36	4C8-21746-00	DAMPER	1		
37	4C8-2139X-00	DAMPER	2		
38	90464–10008	CLAMP		-	-
39	2C0-8258J-00	HOUSING, CONNECTEUR 1	1		
40	4C8-21183-00	PLATE	1		
41	90167-05080	SCREW, TAPPING	2		
42	90269-06081	RIVET	1		
43	4C8-2110M-10	COVER ASSY 1		-	-
44	4C8-2174Y-00	.DAMPER	1		
45	90480-01333	.GROMMET	1		
46	90464-16006	.CLAMP	1		
47	90183-06069	.NUT, SPRING	2		
48	4C8-2110N-00	COVER ASSY 2		- † -	-
49	4C8-2110L-00	COVER ASSY.,4	1		
50	4C8-2110P-00	COVER ASSY 3	1		
51	4C8-2112B-00	.SEAT 1	1		
52	4C8-2113B-00	.DAMPER	1		
53	90387–053Y7	.COLLAR		-   -	-
54	4C8-2113C-00	.SHEET, 2	1		

**J**6

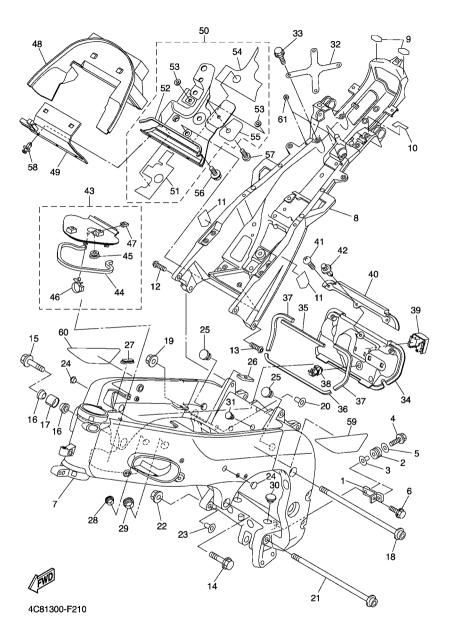


FIG. 21 FRAME

FIG	. 21 FRAME						
REF NO.		DESCRIPTION	4C81				REMARKS
55	4C8-2113D-00	.SHEET, 3	1				
56	90109-06043	BOLT	1				
57	90111-05002	BOLT,HEX. SOCKET BUTTON	2				
58	90269-06012	RIVET	3				
59	4C8-24121-00	SEAT, KNEE GRIP 1	1				
60	4C8-24122-00	SEAT, KNEE GRIP 2	1	-			
61	5SL-84753-00	DAMPER	2				
				. –			
				.			
				L .	<u>.</u>		
				-  -		-	
			l			<u> </u>	

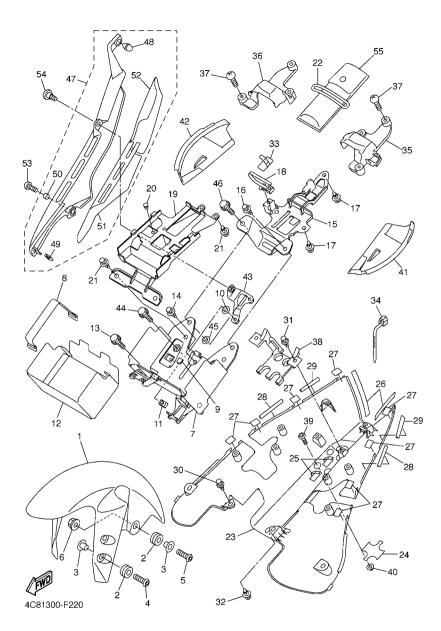


FIG. 22 FENDER

FIG	i. 22 FENDER						
REF NO.		DESCRIPTION	4C81				REMARKS
1	5PW-21511-00-P1	FENDER, FRONT	1				UR FOR DPBMC
	5PW-21511-00-P6	FENDER, FRONT	1				UR FOR SMX
	5PW-21511-00-PB	FENDER, FRONT	1				UR FOR BWC1
2	90480-12072	GROMMET	6				
3	90387-065J6	COLLAR	6				
<del>-</del> <del>-</del> 4	90111-06043	BOLT, HEX. SOCKET BUTTON	4	-	 	-	
5	90111-06030	BOLT,HEX. SOCKET BUTTON	2				
6	95707–06500	NUT, FLANGE	2				
7	4C8-8212B-00	BOX, BATTERY 1	1				
8	133-82131-00	BAND, BATTERY	1				
9	4C8-21649-00	DAMPER	4	-	 	-	
10	90387-05021	COLLAR	1				
11	90183-05076	NUT, SPRING	2				
12	4C8-82122-00	SEAT, BATTERY	1				
13	90109-06043	BOLT	2				
14	90269-07076	RIVET	1	-	 	<del> </del>	
15	4C8-8212C-00	BOX, BATTERY 2	1				
16	90269-07076	RIVET	1				
17	90269-07077	RIVET	2				
18	90464–34002	CLAMP	1				
19	4C8-2117T-00		1	-	 	<del> </del>	
20	90338-06018	PLUG	2				
21	90269-07076	RIVET	4				
22	4XV-21376-00	BAND, TOOL	1				
23	4C8-21611-00-P0	FENDER, REAR	1				UR FOR DPBMC
	4C8-21611-00-P1	FENDER, REAR	1	-	 	-	UR FOR SMX
	4C8-21611-00-P2	FENDER, REAR	1				UR FOR BWC1
7							




FIG. 22 FENDER

FIG	. 22 FENDEN						
REF NO.	PART NO.	DESCRIPTION	4C81				REMARKS
24	5VY-21669-00	SEAL	1				
25	90465-04020	CLAMP	2				
26	4C8-21639-00	DAMPER 2	2				
27	4C8-21735-00	SEAL 2	8				
28	5VY-21732-00	SEAL 1	2				
29	5PW-21732-00	SEAL 1	2	- -	-	† - -	
30	90269-06081	RIVET	2				
31	90269-06081	RIVET	2				
32	90269-07077	RIVET	1				
33	90465-04020	CLAMP	1				
34	90464–13073	CLAMP	1		-	† - -	
35	4C8-2163A-00	COVER, REAR FENDER 1	1				
36	4C8-2163E-00	COVER, REAR FENDER 2	1				
37	97702–50014	SCREW, TAPPING	6				
38	4C8-21652-00	PROTECTOR	1				
39	90111–06052	BOLT, HEX. SOCKET BUTTON	4	-		† - -	
40	90387-06071	COLLAR	4				
41	4C8-2164K-00	PATCH 5	1				
42	4C8-2164L-00	PATCH 6	1				
43	4C8-2164F-00	STAY 1	1				
44	90119-05239	BOLT, WITH WASHER	1	- -	-	† - -	
45	90387–05017	COLLAR	1				
46	90119-05193	BOLT, WITH WASHER	1				
47	4C8-27406-00	COVER ASSY	1				
48	5VY-14757-00	.DAMPER, MUFFLER 2	1				
49	5GM-28379-00	ноок	1	- -	-	† - -	
50	90560-05N33	.SPACER	1				
1							
			1			1 1	

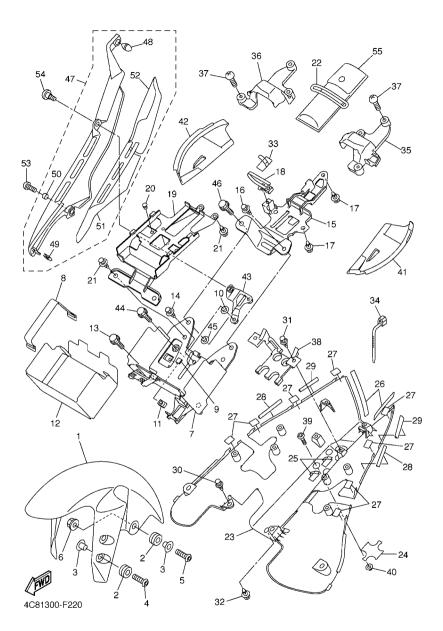


FIG. 22 FENDER

IG. 22 FENDEN	·		
REF. IO. PART NO.	DESCRIPTION	4C81	REMARKS
51 4C8–27498–00	.SEAT 1	1	
52 4C8-27499-00	.SEAT 2	1	
53 92017–05012	BOLT, BUTTON HEAD	1	
54 90111–05011	BOLT, HEX. SOCKET BUTTON	1	
55 4C8–28100–00	TOOL KIT	1	
			-
			-
		_   _   _   _	
			-

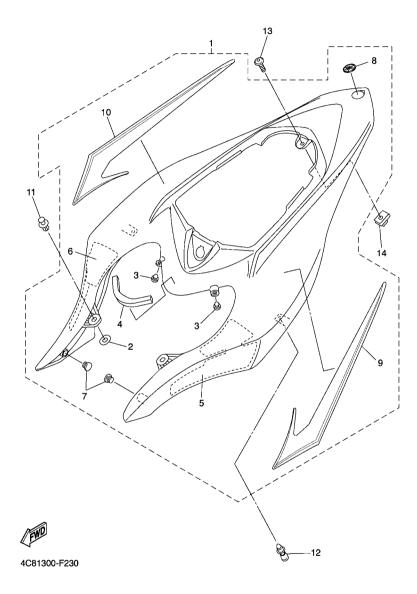


FIG. 23 SIDE COVER

EF. O. PART NO.	DESCRIPTION	4C81	REMARKS
1 4C8-21710-00-P0	SIDE COVER ASSY 1	1	UR FOR DPBMC
4C8-21710-00-P1	SIDE COVER ASSY 1	1	UR FOR SMX
4C8-Y2171-00-P2	COVER, SIDE 1	1	UR FOR BWC1
2 5PW-2174X-00	.DAMPER	2	
3 90338–06018	.PLUG	2	
4 4C8-21747-00	.DAMPER		- † -
5 4C8-2172P-00	.SEAT	1	
6 4C8-2173P-00	.SEAT	1	
7 90338–08236	.PLUG	2	
8 4KN-2836B-00	.TUNING FORK MARK	1	
9 4C8-2173E-00	.GRAPHIC 1	-   -   -	UR FOR BWC1
10 4C8-2173F-00	.GRAPHIC 2	1	UR FOR BWC1
11 90269–07076	RIVET	2	
12 90269–06011	RIVET	2	
13 90111–05007	BOLT,HEX. SOCKET BUTTON	1	
 14 90183–05076	NUT, SPRING		- + -
		-  -  -  -	- + -
		-  -  -	- + -

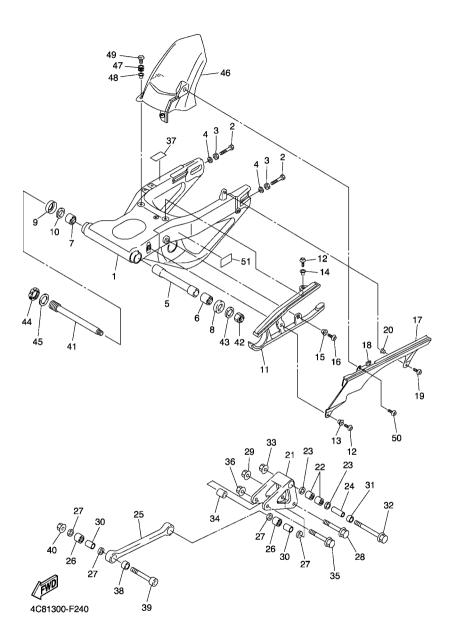


FIG. 24 REAR ARM

	I. 24 IIEAIIAII		-		, ,		1
REF NO.	PART NO.	DESCRIPTION		4C81			REMARKS
1	4C8-22110-00	REAR ARM COMP.		1			
2	90101-08013	BOLT		2			
3	95302-08600	NUT		2			
4	90201-08057	WASHER, PLATE		2			
5	4C8-22184-00	BUSH		1			
6	93317–52865	BEARING		1 -	-  -	+ -	
7	93317-428U8	BEARING		1			
8	5VY-22128-00	COVER, THRUST 1		1			
9	4C8-22128-00	COVER, THRUST 1		1			
10	90201–22019	WASHER, PLATE		1			
11	4C8-22151-00	SEAL, GUARD		1		+-	
12	92012-06016	BOLT, BUTTON HEAD		2			
13	90387-062X0	COLLAR		1			
14	90387-06066	COLLAR		1			
15	90560-06244	SPACER		1			
16	90111-06019	BOLT, HEX. SOCKET BUTTON		1 -		+-	
17	5VY-22311-01	CASE, CHAIN		1			
18	90183-05076	NUT, SPRING		1			
19	90149-06298	SCREW		1			
20	90387–07717	COLLAR		1			
21	4C8-2217A-00	ARM, RELAY		1 -	-	+-	
22	93315–31758	BEARING		2			
23	93109–17071	OIL SEAL		2			
24	90387-1012B	COLLAR		1			
25	4C8-2217M-00	ARM 1		1			
26	93315–31758	BEARING		2 -	-	+ -	
27	93109–17071	OIL SEAL		4			
-							
							1

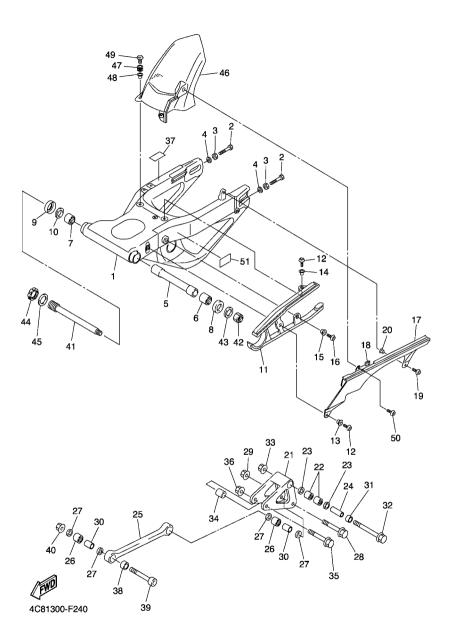
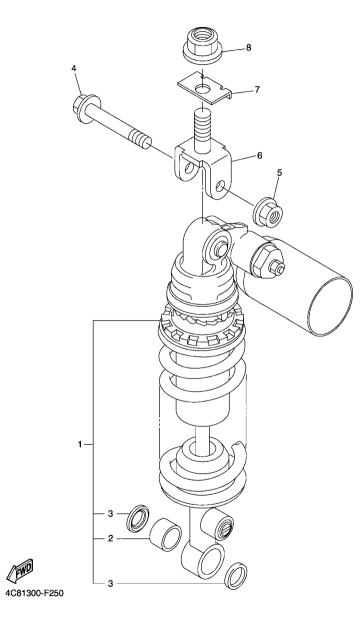


FIG. 24 REAR ARM

FIG	. 24 REAR AH	(IVI					
REF NO.	PART NO.	DESCRIPTION	4C81				REMARKS
28	90105–10017	BOLT, FLANGE	1				
29	95602-10200	NUT, U FLANGE	1				
30	90387-1012A	COLLAR	2				
31	90387-1013U	COLLAR	1				
32	90105-10021	BOLT, FLANGE	1				
33	95602–10200	NUT, U FLANGE	-	- -	-	†-	
34	90387-1012A	COLLAR	1				
35	90105–10017	BOLT, FLANGE	1				
36	95602-10200	NUT, U FLANGE	1				
37	2C0-21566-00	TAPE, 1	1				
38	90387–1013U	COLLAR	1	- -	-	†-	
39	90110-10011	BOLT, HEXAGON SOCKET HEAD	1				
40	95602-10200	NUT, U FLANGE	1				
41	4C8-22141-00	SHAFT, PIVOT	1				
42	90185–20008	NUT, SELF-LOCKING	1				
43	90201–20026	WASHER, PLATE	1	- -	-	†-	
44	4C8-22252-00	NUT	1				
45	90201–30016	WASHER, PLATE	1				
46	4C8-21650-00	REAR FENDER COMP.	1				
47	90480-12005	GROMMET	3				
4 <u>8</u>	90387–06057	COLLAR	3	- -	-	†-	
49	90149-06302	SCREW	3				
50	90111-05002	BOLT,HEX. SOCKET BUTTON	1				
51	5VY-21668-00	LABEL, TIRE	1				
-			-	- -	-	†-	



## FIG. 25 REAR SUSPENSION

FIG	. 25 REAR SU	ISPENSION					
REF NO.		DESCRIPTION	4C81				REMARKS
1	4C8-22210-00	SHOCK ABSORBER ASSY, REAR		1			
2	93315–31758	.BEARING	-	1			
3	93109–17071	.OIL SEAL	2	2			
4	90105-10018	BOLT, FLANGE	-	1			
5	95602-10200	NUT, U FLANGE	-	1			
6	4C8-22219-00	BRACKET, UPPER		1	-   - +	-	
7	4C8-22127-00	SHIM	-	1			
8	95602-14200	NUT, SELF-LOCKING	-	1			
				1	- -+	-	
-				4		-	
_				1-		_	
				1-		-	

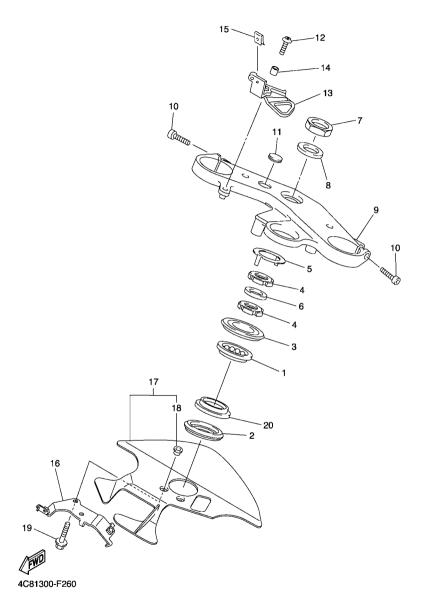


FIG. 26 STEERING

2 3FV-23462-00 SE	ARING AL, STEERING IVER, BALL RACE 1	1 1			
3 4XV-23415-01 CO	VER, BALL RACE 1				
	·	1			
4 90179–30691 NU	т	'			
		2			
5 4XV-23418-00 WA	ASHER, SPECIAL	1			
6 90202–30235 WA	ASHER, PLATE	1	-   -	- †	
7 90170–28419 NU	т	1			
8 90201–281U8 WA	ASHER, PLATE	1			
9 4C8-23435-00 CR	OWN, HANDLE	1			
10 91314-08030 BO	PLT	2			
11 4XV-2341B-00 EM	IBLEM	1	-   -	- †	
12 90111–06041 BO	LT,HEX. SOCKET BUTTON	1			
13 5VY-26292-11 ST/	AY	1			
14 90387–06057 CO	DLLAR	1			
15 90183–050A0 NU	IT, SPRING	1			
16 4C8-23377-00 BR	ACKET, HORN	1	-   -	- †	
17 4C8-23808-00 ST	RG, COVER. ASSY	1			
18 90560-06244 .SF	PACER	2			
19 90109–065G4 BO	LT	2			
20 93399–99957 BE	ARING	1			
				- +	
		- +	-	- †	-

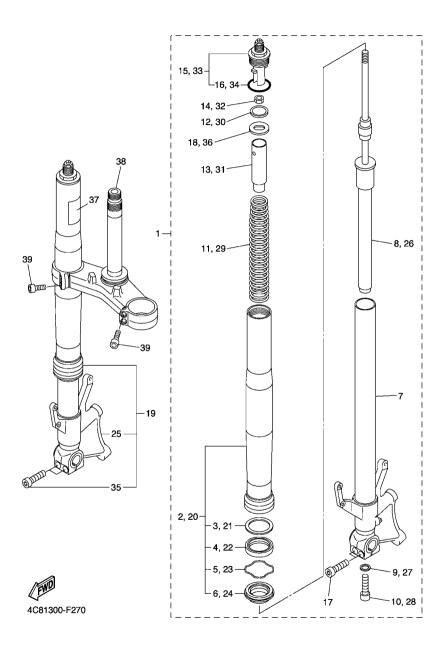


FIG. 27 FRONT FORK

REF. NO.	PART NO.	DESCRIPTION	4C81		REMARKS
1	4C8-23102-00	FRONT FORK ASSY (L.H)	1		UR FOR DPBMC,BWC1
	4C8-23102-10	FRONT FORK ASSY (L.H)	1		UR FOR SMX
2	4C8-23136-00	.TUBE, OUTER	1		UR FOR DPBMC,BWC1
	4C8-23136-10	.TUBE, OUTER	1		UR FOR SMX
3	5PW-23146-00	WASHER, OIL SEAL	1		
4	4PU-23145-01	OIL SEAL			† -
5	4V4-23153-L0	RING, SNAP	1		
6	4PU-23144-00	SEAL, DUST	1		
7	4C8-23110-00	.INNER TUBE COMP.1	1		
8	4C8-23170-00	.CYLINDER COMP., FRONT FORK	1		
9	509–23158–L0	.GASKET	- 1   -	- -	+-
10	5UX-23181-00	.BOLT, HEXAGON SOCKET HEAD	1		
11	4C8-23141-00	.SPRING, FRONT FORK	1		
12	5VY-12277-00	.WASHER	1		
13	5VY-23118-00	.SPACER	1		
14	3SP-23357-L0	.NUT	- 1   -	-  -	+-
15	4C8-23111-00	.BOLT, CAP	1		
16	3XJ-23147-L0	O-RING	1		
17	91314-08040	.BOLT	2		
18	4C8-23149-00	.WASHER, SPRING UPPER	1		
19	4C8-23103-00	FRONT FORK ASSY (R.H)	- 1   -	-  -	UR FOR DPBMC,BWC1
	4C8-23103-10	FRONT FORK ASSY (R.H)	1		UR FOR SMX
20	4C8-23136-00	.TUBE, OUTER	1		UR FOR DPBMC,BWC1
	4C8-23136-10	.TUBE, OUTER	1		UR FOR SMX
21	5PW-23146-00	WASHER, OIL SEAL	1		
22	4PU-23145-01	OIL SEAL		-  -	+-
23	4V4-23153-L0	RING, SNAP	1		




FIG. 27 FRONT FORK

FIG	. 27 FRONT F	ORK		
REF NO.	PART NO.	DESCRIPTION	4C81	REMARKS
24	4PU-23144-00	SEAL, DUST	1	
25	4C8-23120-00	.INNER TUBE COMP.2	1	
26	4C8-23170-00	.CYLINDER COMP., FRONT FORK	1	
27	509-23158-L0	.GASKET	1	
28	5UX-23181-00	.BOLT, HEXAGON SOCKET HEAD	1	
29	4C8-23141-00	.SPRING, FRONT FORK		
30	5VY-12277-00	.WASHER	1	
31	5VY-23118-00	.SPACER	1	
32	3SP-23357-L0	.NUT	1	
33	4C8-23111-00	.BOLT, CAP	1	
34	3XJ-23147-L0	O-RING		
35	91314-08040	.BOLT	2	
36	4C8-23149-00	.WASHER, SPRING UPPER	1	
37	5PW-23472-00	PROTECTOR	1	
38	4C8-23340-00	UNDER BRACKET COMP.	1	
39	91314-08030	BOLT		

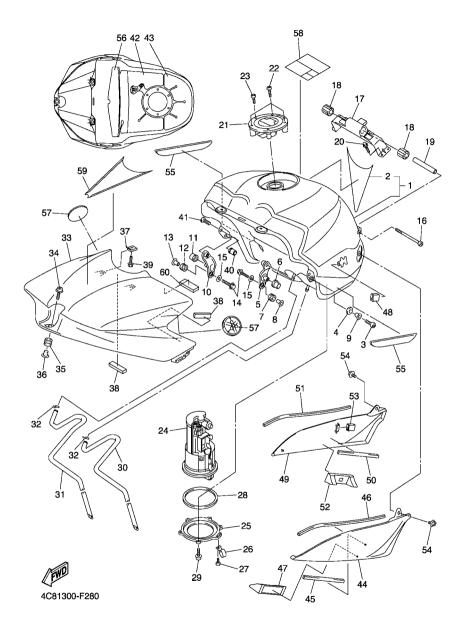


FIG. 28 FUEL TANK

REF NO.	PART NO.	DESCRIPTION	4C81					REMARKS
1	4C8-YK241-00-P0	FUEL TANK COMP.		_				UR FOR DPBMC
	4C8-YK241-00-P1	FUEL TANK COMP.		1				UR FOR SMX
	4C8-Y2410-00-01	FUEL TANK COMP.		1				UR FOR BWC1
2	4C8-24245-00	.GRAPHIC, FUEL TANK 2		1				FOR BWC1
3	91312-06016	BOLT	2	2				
4	5VY-24183-00	DAMPER, LOCATING 3	- 2	2 -	-	-	† –	
5	5VY-24191-00	BRACKET, FUEL TANK 1		1				
6	5VY-24181-00	DAMPER, LOCATING 1		1				
7	90480-10542	GROMMET		1				
8	90387-066Y6	COLLAR		1				
9	90387–061U9	COLLAR	- 2	2	-	-	† –	
10	5VY-24192-00	BRACKET, FUEL TANK 2		1				
11	5VY-24181-00	DAMPER, LOCATING 1		1				
12	90480-10542	GROMMET		1				
13	90387-066Y6	COLLAR		1				
14	95022-06030	BOLT, FLANGE	- 2	2			<del> </del>	
15	90201-06095	WASHER, PLATE	2	2				
16	91312-06090	BOLT		1				
17	4C8-2413Y-00	BRACKET, TANK FITTING		1				
18	5SL-24183-00	DAMPER, LOCATING 3	2	2				
19	90387–06055	COLLAR		1			<del> </del>	
20	95022-06020	BOLT, FLANGE	4	1				
21	5JJ-24602-00	CAP ASSY		1				
22	90110-05112	BOLT, HEXAGON SOCKET HEAD	;	3				
23	91317-05010	BOLT		1				
24	4C8-13907-00	FUEL PUMP COMP.	-	1	- <del> </del>	-	† –	
25	4C8-24491-00	BRACKET, FUEL PUMP		1				




FIG. 28 FUEL TANK

r I G	. 20 FUEL IAI	VI.						
REF NO.	PART NO.	DESCRIPTION		4C81				REMARKS
26	90461-08003	CLAMP		1				
27	90154-05012	SCREW, BINDING		1				
28	5JW-24486-00	O-RING		1				
29	90110-05014	BOLT, HEXAGON SOCKET HEAD		6				
30	5VY-24312-00	PIPE 2		1				
31	4C8-24316-00	PIPE 6	-	1			-	
32	90467-09006	CLIP		2				
33	4C8-2171A-00-P0	COVER, TOP		1				UR FOR DPBMC
	4C8-2171A-00-P5	COVER, TOP		1				UR MBL2 FOR SMX
	4C8-2171A-00-P2	COVER, TOP		1				UR FOR BWC1
<u>-</u> 34	90110-06233	BOLT, HEXAGON SOCKET HEAD	-	1	-		-	
35	90480-12314	GROMMET		1				
36	90387-06194	COLLAR		1				
37	90183-05074	NUT, SPRING		2				
38	4C8-24182-00	DAMPER, LOCATING 2		3				
3 <del>9</del>	90105–05002	BOLT, FLANGE	-	2	-		-	
40	90179-05523	NUT		2				
41	98907-05014	SCREW, BIND		2				
42	5VY-2414N-00	DAMPER, PLATE 4		1				
43	5VY-2414P-00	DAMPER, PLATE 5		1				
4 <u>4</u>	4C8-24129-00	COVER, SIDE 1	-	1	-		<del> </del>	
45	4C8-2414J-00	DAMPER, PLATE 2		1				
46	4C8-2414H-00	DAMPER, PLATE 1		1				
47	4C8-2414N-00	DAMPER, PLATE 4		1				
48	5PW-2411J-01	DAMPER, SIDE COVER		1				
4 <u>9</u>	4C8-24139-00	COVER, SIDE 2	-	1	-		<del> </del>	
50	4C8-2414J-00	DAMPER, PLATE 2		1				
						1	1	l .


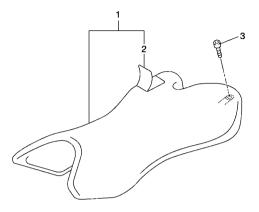


FIG. 28 FUEL TANK

FIG	. 28 FUEL TAI	NK					
REF NO.		DESCRIPTION	4C81				REMARKS
51	4C8-2414H-00	DAMPER, PLATE 1	1				
52	4C8-2414P-00	DAMPER, PLATE 5	1				
53	5PW-2411J-01	DAMPER, SIDE COVER	1				
54	90159-05015	SCREW, WITH WASHER	2				
55	4C8-2414K-00	DAMPER, PLATE 3	2				
56	5VY-2414R-00	DAMPER, PLATE 6	1		-	† –	
57	5SL-2413B-00	EMBLEM	2				
58	4C8-21568-00	LABEL, WARNING	1				
59	4C8-24244-00	GRAPHIC, FUEL TANK 1	1				FOR BWC1
60	4C8-24183-00	DAMPER, LOCATING 3	2				
				- -	- -	† -	
					- -	<del> </del>	
					- -	<u> </u>	
				_		ļ_	
1							



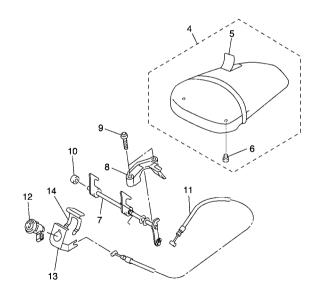




FIG. 29 SEAT

ref. No.	PART NO.	DESCRIPTION	Š	5			REMARKS
	C8-24710-00	SINGLE SEAT ASSY		1			UR FOR DPBMC,SMX
4	C8-24710-10	SINGLE SEAT ASSY		1			UR FOR BWC1
2 4	C8-24711-00	.COVER, SINGLE SEAT		1			UR FOR DPBMC,SMX
4	C8-24711-10	.COVER, SINGLE SEAT		1			UR FOR BWC1
3 9	0110-06258	BOLT, HEXAGON SOCKET HEAD		2			
4 4	C8-24750-00	TANDEM SEAT ASSY		1	-  -	 -	UR FOR DPBMC,SMX
4	C8-24750-10	TANDEM SEAT ASSY		1			UR FOR BWC1
5 4	C8-24751-00	.COVER, TANDEM SEAT		1			UR FOR DPBMC,SMX
4	C8-24751-10	.COVER, TANDEM SEAT		1			UR FOR BWC1
6 5	SL-24723-00	.DAMPER, SEAT		2			
7 5	VY-24780-01	SEAT LOCK ASSY		1	-  -	 <del> </del>	
8 5	VY-24792-00	PLATE		1			
9 9	2017–06025	BOLT, BUTTON HEAD		2			
10 5	VY-24729-00	SPACER 2		1			
11 5	VY-2478E-00	CABLE, SEAT LOCK		1			
12 5	VY-W2470-00	SEAT LOCK ASSY		1	-  -	 <del> </del>	
13 5	VY-2117K-01	STAY, LOCK		1			
14 5	VY-2176V-00	SPRING, LOCK 2		1			
				1-	-  -	 <del> </del>	
				-	-  -	 <del> </del>	

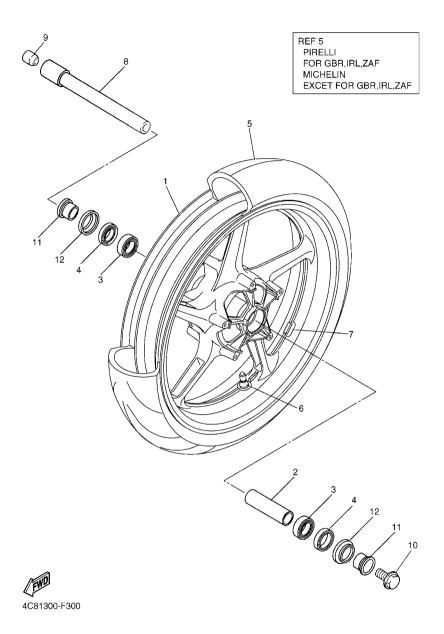


FIG. 30 FRONT WHEEL

FIG	. 30 FRONT W	/HEEL					
REF NO.	PART NO.	DESCRIPTION	4C81				REMARKS
1	5VY-25168-00-98	CAST WHEEL, FRONT	1				LGB FOR DPBMC,SMX
	5VY-25168-00-0X	CAST WHEEL, FRONT	1				LGB/HTR FOR BWC1
2	4XV-25117-00	SPACER, BEARING	1				
3	93306-07208	BEARING	2				
4	93106–28043	OIL SEAL	2				
5	,	TIRE(120/70 ZR17 M/C 58W)	1	1-1		†-	UR LM PIRELLI
	*	TIRE(120/70 ZR17M/C 58W PILOT)	1				UR LM MICHELIN
6	93900-00030	VALVE, RIM (TR412)	1				TAIHEIYO
7	5MT-25398-00	BALANCER, WHEEL (10G)	1				UN
	5MT-25398-10	BALANCER, WHEEL (20G)	1				UN
	5MT-25398-20	BALANCER, WHEEL (30G)	-			†-	
8	2C0-25181-00	AXLE, WHEEL	1				
9	5PW-25188-00	CAP	1				
10	90105–14002	BOLT, FLANGE	1				
11	4XV-25186-00	COLLAR, WHEEL	2				
12	4XV-25118-00	COVER, HUB DUST	-  2			+-	
			-	l _	-  -	<b>+</b> -	
			-	_		<b>1</b> –	
1							

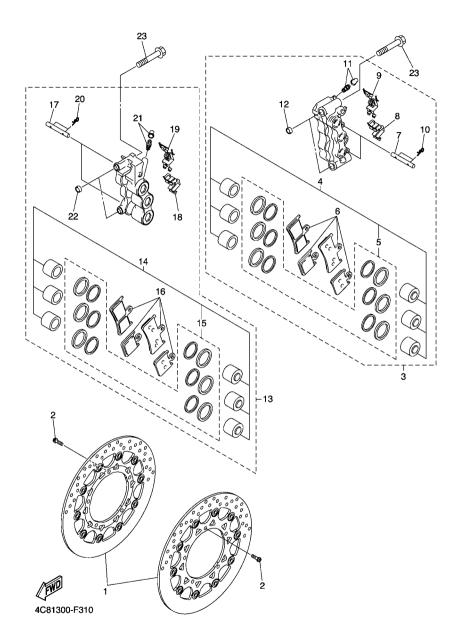


FIG. 31 FRONT BRAKE CALIPER

FIG	. 31 FRONTB	RAKE CALIPER					
REF NO.	PART NO.	DESCRIPTION	4C81				REMARKS
1	4C8-2581T-00	DISK BRAKE ASSY	2				
2	90149-06043	SCREW	10				
3	4C8-2580T-00	CALIPER ASSY (LEFT)	1				
4	4C8-W0057-00	.PISTON ASSY, CALIPER	1				
5	4C8-W0047-00	CALIPER SEAL KIT	1				
6	4C8-W0045-00	BRAKE PAD KIT	1	-		- †	-
7	4SV-25924-00	.PIN, PAD	2				
8	4C8-25919-00	.SUPPORT, PAD	1				
9	4C8-25919-10	.SUPPORT, PAD	1				
10	3GM-25925-00	.CLIP	4				
11	1J3-W0048-00	BLEED SCREW KIT	1	-		- †	-
12	5VY-2583B-00	.PIN, KNOCK	2				
13	4C8-2580U-00	CALIPER ASSY (RIGHT)	1				
14	4C8-W0057-00	.PISTON ASSY, CALIPER	1				
15	4C8-W0047-00	CALIPER SEAL KIT	1				
16	4C8-W0045-00	BRAKE PAD KIT	1	-		- †	-
17	4SV-25924-00	.PIN, PAD	2				
18	4C8-25919-00	.SUPPORT, PAD	1				
19	4C8-25919-10	.SUPPORT, PAD	1				
20	3GM-25925-00	.CLIP	4				
21	1J3-W0048-00	BLEED SCREWKIT	1			- †	-
22	5VY-2583B-00	.PIN, KNOCK	2				
23	90401-10012	BOLT, UNION	4				
				-		- †	-
7							

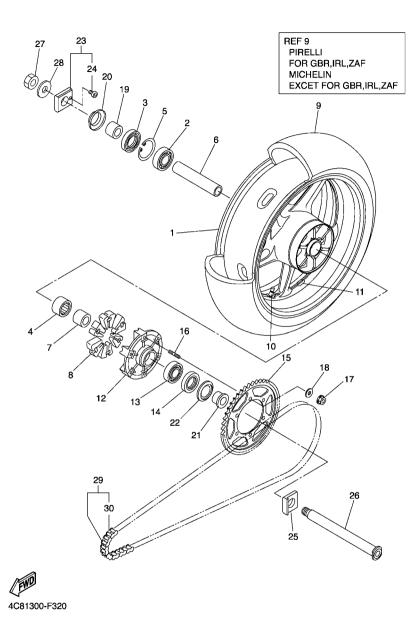
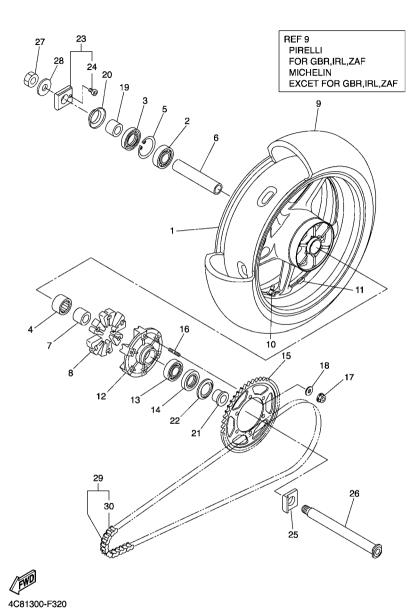


FIG. 32 REAR WHEEL

-10	I. 32 NEAN WE	<b> </b>					
REF NO.	PART NO.	DESCRIPTION	4C81				REMARKS
1	5VY-25338-00-98	CAST WHEEL, REAR	1				LGB FOR DPBMC,SMX
	5VY-25338-00-0X	CAST WHEEL, REAR	1				LGB/HTR FOR BWC1
2	93306–20531	BEARING	1				
3	93106-40013	OIL SEAL	1				
4	93317-43580	BEARING	1				
5	93420-61M07	CIRCLIP	1		-	† –	
6	5PW-25317-00	SPACER, BEARING	1				
7	4XV-25383-00	COLLAR, WHEEL	1				
8	2C0-25364-00	DAMPER	6				
9	*	TIRE (190/50 ZR17 M/C 73W)	1				UR LM PIRELLI
	,	TIRE(190/50 ZR17M/C 73W PILOT)	1	-  -	-	† –	UR LM MICHELIN
10	93900-00030	VALVE, RIM (TR412)	1				TAIHEIYO
11	5MT-25398-00	BALANCER, WHEEL (10G)	1				UN
	5MT-25398-10	BALANCER, WHEEL (20G)	1				UN
	5MT-25398-20	BALANCER, WHEEL (30G)	1				UN
12	5SL-25366-00	CLUTCH, HUB	1	-  -	- -	† –	
13	93306–20531	BEARING	1				
14	93106–40013	OIL SEAL	1				
15	5VY-25445-20	SPROCKET, DRIVEN (45T)	1				
16	90116-10485	BOLT, STUD	6				
- <u>-</u> 17	90185–10009	NUT, SELF-LOCKING	6	- -	- -	† –	
18	90201-10021	WASHER, PLATE	6				
19	5PW-25377-00	COLLAR, WHEEL	1				
20	5PW-25367-00	COVER, HUB DUST	1				
21	5SL-25376-00	COLLAR, WHEEL	1				
22	5SL-25367-00	COVER, HUB DUST	1	- -	-	† –	
23	4C8-25388-00	PULLER, CHAIN 1	1				
7							
1			1			1	l



## FIG. 32 REAR WHEEL

riG	. 32 REAR WI	166L						
REF. NO.	PART NO.	DESCRIPTION	3	4C81				REMARKS
24	90110-05030	.BOLT, HEXAGON SOCKET HEAD		1				
25	5VY-25389-00	PULLER, CHAIN 2		1				
26	4C8-25381-00	AXLE, WHEEL		1				
27	90185–24007	NUT, SELF-LOCKING		1				
28	90201-25020	WASHER, PLATE		1				
29	94582–10118	CHAIN (DID50VA8-118LL)		1		- -	+ -	
30	94682-05031	.JOINT, CHAIN (DID 50VA8-ZJ)		1				
				_		- -	<del> </del>	
_							ļ_	
							_	
			-	-	-  -	- -	† -	

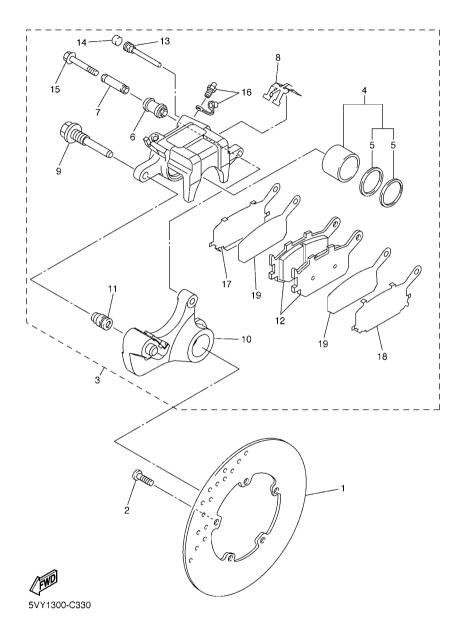


FIG. 33 REAR BRAKE CALIPER

FIG	. 33 REAR BR	AKE CALIPER					
REF NO.	PART NO.	DESCRIPTION	4C81				REMARKS
1	5SL-2582W-00	DISK, REAR BRAKE 2	1				
2	90149-08009	SCREW	5				
3	5VY-2580W-11	CALIPER ASSY, REAR 2	1				
4	5VY-W0057-00	.PISTON ASSY, CALIPER	1				
5	5SL-W0047-00	CALIPER SEAL KIT	1				
6	5SL-25917-00	BOOT, CALIPER	1		-	<del> </del>	
7	5SL-25838-00	.SLEEVE, CALIPER	1				
8	5SL-25919-00	.SUPPORT, PAD	1				
9	5SL-25914-00	.PIN, SLIDE	1				
10	5VY-25921-00	.BRACKET, SUPPORT	1				
11	3JD-25917-00	BOOT, CALIPER	1	-  -	-	<del> </del>	
12	5VX-W0046-00	.BRAKE PAD KIT 2	1				
13	8CR-25924-00	.PIN, PAD	1				
14	5DH-25916-00	.PLUG	1				
15	5SL-25926-00	.BOLT	1				
16	1UY-W0048-00	BLEED SCREW KIT	- <sub>1</sub>		-	+ -	
17	5SL-25827-00	.SHIM, CALIPER	1				
18	5SL-25827-10	.SHIM, CALIPER	1				
19	5SL-25828-01	.SHIM, CALIPER	2				
			-	-  -	- -	+ -	
					- -	+ -	
1			1				

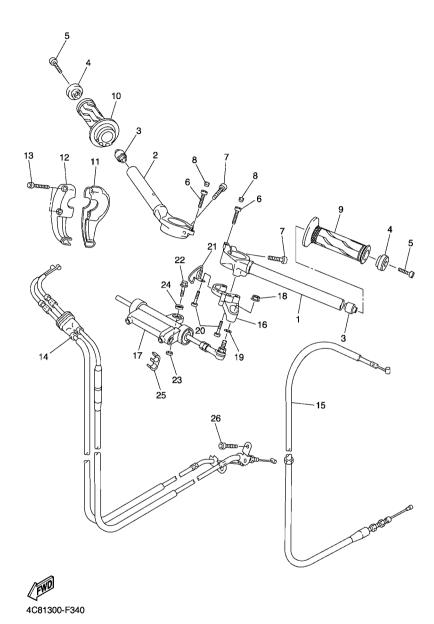


FIG. 34 STEERING HANDLE & CABLE

NO. 1	<b>PART NO.</b> 5VY-26121-00	DESCRIPTION  HANDLEBAR (LEFT)	4081			REMARK	(5)
	5VY-26121-00	HANDLEBAR (LEFT)	1				
2							
	5VY-26122-00	HANDLEBAR (RIGHT)	1				
3	4XV-23434-00	HOLDER, DAMPER	2				
4	5PW-26246-00	END, GRIP	2				
5	91317–06025	BOLT	2				
6	91312–06025	BOLT	2		-	-	
7	91312-08030	BOLT	2				
8	2H9-23469-00	CAP, BOLT	2				
9	2C0-26241-00	GRIP	1				
10	4C8-26240-00	GRIP ASSY	1				
11	5VY-26281-00	CAP, GRIP UPPER	1	-	-	<del> </del>	
12	3XW-26282-01	CAP, GRIP LOWER	1				
13	90110-05018	BOLT, HEXAGON SOCKET HEAD	2				
14	4C8-26302-00	THROTTLE CABLE ASSY	1				
15	4C8-26335-00	CABLE, CLUTCH	1				
16	5VY-23495-00	STAY, DAMPER	1	- -	-	<del> </del>	
17	5VY-23490-00	HANDLEBAR SHIMMY DAMPER ASSY	1				
18	95602-08200	NUT, SELF-LOCKING	1				
19	90201-08M09	WASHER, PLATE	1				
20	90110-06181	BOLT, HEXAGON SOCKET HEAD	3				
21	 5VY-23389-00	GUIDE, CABLE			-	<del> </del>	
22	95807-08030	BOLT, FLANGE	1				
23	90201–08676	WASHER, PLATE	1				
24	5VY-26398-00	WASHER	1				
25	90464-06214	CLAMP	'				
	90404-06214	BOLT, HEXAGON SOCKET HEAD	- '_2		-	<b>                                     </b>	

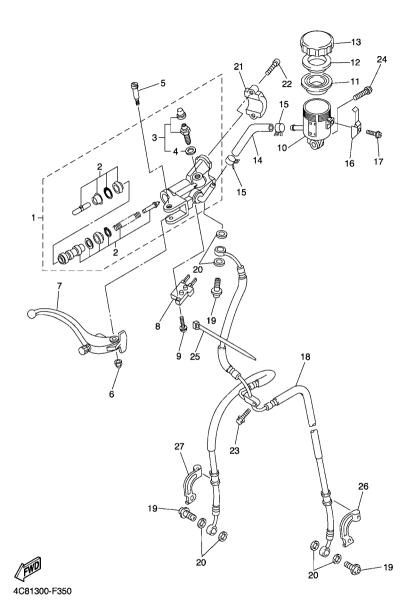


FIG. 35 FRONT MASTER CYLINDER

1 5SL-W2587-00 MASTER CYLINDER SUB ASSY 1 5SV-W0041-00 .CYLINDER KIT, MASTER 1 5VY-W0041-00 .BLEED SCREW KIT 1 5VY-25975-00 .SEAL 1 1 5VY-25975-00 .SEAL 1 1 5VY-25997-01 BOLT, LEVER 1 1 6 5VS-2596F-00 NUT, COVER 1 1 7 5SL-83992-10 LEVER 2 1 1 8 4HM-83980-00 FRONT STOP SWITCH ASSY 1 1 9 5VS-2585H-00 SCREW.SET 1 1 1 5VY-25854-00 DIAPHRAGM, RESERVOIR 1 1 5VY-25855-00 BUSH, DIAPHRAGM 1 1 5VY-25855-00 BUSH, DIAPHRAGM 1 1 5VY-25855-00 HOSE, RESERVOIR 1 1 5VY-2599-10 HOSE, RESERVOIR 1 1 5VY-2599-10 HOSE, RESERVOIR 1 1 5VY-2599-00 HOLDER 1 1 5VY-2599-00 HOSE, BRAKE 1 1 9 90407-120A3 CLIP 2 1 5VY-2599-00 HOSE, BRAKE 1 1 9 90401-10172 BOLT, UNION 3 90430-10005 GASKET 6 90430-10005 GASKET 6 90430-10005 GASKET 7 5VS-25867-00 BRACKET, MASTER CYLINDER 7 5VS-25867-00 BRACKET, MASTER CYLINDER 7 5VY-2599-00 HOLDER 8 4C8-25972-00 BOLT 2 90105-06041 BOLT, FLANGE 1 90111-05026 BOLT, FLANGE 1 1 5VY-25875-00 HOLDER, BRAKE HOSE 1 1 1 5VY-25876-00 HOLDER, BRAKE HOSE 2 1 5VY-25876-00 HOLDER, BRAKE HOSE 2 1 5VY-25876-00 HOLDER, BRAKE HOSE 2	REF.	PART NO.	DESCRIPTION	4C81				REMARKS
3 5VY-W0048-00 .BLEED SCREW KIT 1 4 5VY-25975-00SEAL 1 1 5 5VY-2589F-01 BOLT, LEVER 1 6 5VS-2586F-00 NUT, COVER 1 7 5SL-83922-10 LEVER 2 1 8 4HM-83980-00 FRONT STOP SWITCH ASSY 1 9 5VS-2585H-00 SCREW,SET 1 10 5SL-25894-20 TANK, RESERVOIR 1 11 5VY-25894-00 DIAPHRAGM, RESERVOIR 1 12 5VY-25855-00 BUSH, DIAPHRAGM 1 13 5VY-25855-00 GAP, RESERVOIR 1 14 5VY-25895-10 HOSE, RESERVOIR 1 15 90467-120A3 CLIP 2 16 5VY-2589G-00 HOLDER 1 17 5VY-2589H-00 SCREW 1 18 4C8-25872-00 HOSE, BRAKE 1 1 19 90401-10172 BOLT, UNION 3 19 90401-10172 BOLT, UNION 3 20 90430-10005 GASKET 6 21 5VS-25867-00 BRACKET, MASTER CYLINDER 1 22 5VS-26332-00 BOLT 2 23 90105-06041 BOLT, FLANGE 1 24 90111-05026 BOLT, HEX. SOCKET BUTTON 1 25 3MA-82591-00 BAND 2		L-W2587-00	MASTER CYLINDER SUB ASSY					
4 5VY-25975-00SEAL 1 1 1 1 5 5VY-2589F-01 BOLT, LEVER 1 1 1 1 1 1 1 1 1 1 1 1 1 1 1 1 1 1 1	2 5V	Y-W0041-00	.CYLINDER KIT, MASTER	1				
5 5VY-2589F-01 BOLT, LEVER 6 5VS-2586F-00 NUT, COVER 7 5SL-83922-10 LEVER 2 1 1 8 4HM-83980-00 FRONT STOP SWITCH ASSY 1 1 9 5VS-2585H-00 SCREW,SET 1 1 10 5SL-25894-20 TANK, RESERVOIR 11 5VY-25854-00 DIAPHRAGM, RESERVOIR 12 5VY-25855-00 BUSH,DIAPHRAGM 13 5VY-25855-00 BUSH,DIAPHRAGM 14 5VY-25895-10 HOSE, RESERVOIR 15 90467-120A3 CLIP 2 7 5VY-2589H-00 SCREW 16 5VY-2589F-00 HOLDER 17 5VY-2589H-00 SCREW 19 90401-10172 BOLT, UNION 3 4 4C8-25872-00 HOSE, BRAKE 1 19 90401-10172 BOLT, UNION 3 09430-10005 GASKET 6 5VS-25867-00 BRACKET, MASTER CYLINDER 17 5VS-25867-00 BOLT 22 5VS-26332-00 BOLT 23 90105-06041 BOLT, FLANGE 14 90111-05026 BOLT, HEX. SOCKET BUTTON 15 3MA-82591-00 BAND 26 5VY-25875-00 HOLDER, BRAKE HOSE 1 1	3 5V	Y-W0048-00	.BLEED SCREW KIT	1				
6 5VS-2586F-00 NUT, COVER 1 1 1 1 1 1 1 1 1 1 1 1 1 1 1 1 1 1 1	4 5V	Y-25975-00	SEAL 1	1				
7       5SL-83922-10       LEVER 2       1         8       4HM-83980-00       FRONT STOP SWITCH ASSY       1         9       5VS-2585H-00       SCREW,SET       1         10       5SL-25894-20       TANK, RESERVOIR       1         11       5VY-25855-00       DIAPHRAGM, RESERVOIR       1         12       5VY-25855-00       BUSH,DIAPHRAGM       1         13       5VY-25895-00       CAP, RESERVOIR       1         14       5VY-25895-10       HOSE, RESERVOIR       1         15       90467-120A3       CLIP       2         16       5VY-2589G-00       HOLDER       1         17       5VY-2589H-00       SCREW       1         18       4C8-25872-00       HOSE, BRAKE 1       1         19       90401-10172       BOLT, UNION       3         20       90430-10005       GASKET       6         21       5VS-26332-00       BOLT       2         23       90105-06041       BOLT, FLANGE       1         24       90111-05026       BOLT,HEX. SOCKET BUTTON       1         25       3MA-82591-00       BAND       2         26       5VY-25875-00       HOLDER, B	5 5V	Y-2589F-01	BOLT, LEVER	1				
8 4HM-83980-00 FRONT STOP SWITCH ASSY 9 5VS-2585H-00 SCREW,SET 1 10 5SL-25894-20 TANK, RESERVOIR 11 5VV-25854-00 DIAPHRAGM, RESERVOIR 12 5VY-25855-00 BUSH,DIAPHRAGM 1 1 13 5VY-25855-00 CAP, RESERVOIR 14 5VY-25895-10 HOSE, RESERVOIR 15 90467-120A3 CLIP 2 16 5VY-2589H-00 SCREW 17 5VY-2589H-00 SCREW 1 1 18 4C8-25872-00 HOSE, BRAKE 1 19 90401-10172 BOLT, UNION 3 1 20 90430-10005 GASKET 6 1 21 5VS-25867-00 BOLT 22 5VS-26332-00 BOLT 23 90105-06041 BOLT, FLANGE 24 90111-05026 BOLT, HOLDER, BRAKE HOSE 1 1 1 26 5VY-25875-00 BAND 2 2 26 5VY-25875-00 BAND 2 2 26 5VY-25875-00 HOLDER, BRAKE HOSE 1	6 5VS	S-2586F-00	NUT, COVER	- <sub>1</sub>	- -	-	+-	
9 5VS-2585H-00 SCREW,SET 1 10 5SL-25894-20 TANK, RESERVOIR 1 11 5VY-25854-00 DIAPHRAGM, RESERVOIR 1 12 5VY-25855-00 BUSH,DIAPHRAGM 1 13 5VY-25855-00 CAP, RESERVOIR 1 14 5VY-25895-10 HOSE, RESERVOIR 1 15 90467-120A3 CLIP 2 16 5VY-2589G-00 HOLDER 1 17 5VY-2589H-00 SCREW 1 18 4C8-25872-00 HOSE, BRAKE 1 1 19 90401-10172 BOLT, UNION 3 20 90430-10005 GASKET 6 21 5VS-25867-00 BRACKET, MASTER CYLINDER 1 22 5VS-26332-00 BOLT 2 23 90105-06041 BOLT, FLANGE 1 24 90111-05026 BOLT, HEX. SOCKET BUTTON 1 26 5VY-25875-00 BAND 2 26 5VY-25875-00 HOLDER, BRAKE HOSE 1	7 5SI	L-83922-10	LEVER 2	1				
10 5SL-25894-20 TANK, RESERVOIR 1 11 5VY-25854-00 DIAPHRAGM, RESERVOIR 1 12 5VY-25855-00 BUSH, DIAPHRAGM 1 13 5VY-25852-00 CAP, RESERVOIR 1 14 5VY-25895-10 HOSE, RESERVOIR 1 15 90467-120A3 CLIP 2 16 5VY-2589G-00 HOLDER 1 17 5VY-2589H-00 SCREW 1 18 4C8-25872-00 HOSE, BRAKE 1 1 19 90401-10172 BOLT, UNION 3 20 90430-10005 GASKET 6 21 5VS-25867-00 BRACKET, MASTER CYLINDER 1 22 5VS-26332-00 BOLT 2 23 90105-06041 BOLT, FLANGE 1 24 90111-05026 BOLT, HEX. SOCKET BUTTON 1 25 3MA-82591-00 BAND 2 26 5VY-25875-00 HOLDER, BRAKE HOSE 1	8 4HI	M-83980-00	FRONT STOP SWITCH ASSY	1				
11       5VY-25854-00       DIAPHRAGM, RESERVOIR       1         12       5VY-25855-00       BUSH,DIAPHRAGM       1         13       5VY-25852-00       CAP, RESERVOIR       1         14       5VY-25895-10       HOSE, RESERVOIR       1         15       90467-120A3       CLIP       2         16       5VY-2589G-00       HÖLDER       1         17       5VY-2589H-00       SCREW       1         18       4C8-25872-00       HOSE, BRAKE 1       1         19       90401-10172       BOLT, UNION       3         20       90430-10005       GASKET       6         21       5VS-25867-00       BRACKET, MASTER CYLINDER       1         22       5VS-26332-00       BOLT       2         23       90105-06041       BOLT, FLANGE       1         24       90111-05026       BOLT,HEX. SOCKET BUTTON       1         25       3MA-82591-00       BAND       2         26       5VY-25875-00       HÖLDER, BRAKE HÖSE 1       1	9 5V	S-2585H-00	SCREW,SET	1				
12 5VY-25855-00 BUSH,DIAPHRAGM 1 13 5VY-25852-00 CAP, RESERVOIR 1 14 5VY-25895-10 HOSE, RESERVOIR 1 15 90467-120A3 CLIP 2 16 5VY-2589G-00 HOLDER 1 17 5VY-2589H-00 SCREW 1 18 4C8-25872-00 HOSE, BRAKE 1 1 19 90401-10172 BOLT, UNION 3 20 90430-10005 GASKET 6 21 5VS-25867-00 BRACKET, MASTER CYLINDER 1 22 5VS-26332-00 BOLT 2 23 90105-06041 BOLT, FLANGE 1 24 90111-05026 BOLT,HEX. SOCKET BUTTON 1 25 3MA-82591-00 BAND 2 26 5VY-25875-00 HOLDER, BRAKE HOSE 1	10 5SI	L-25894-20	TANK, RESERVOIR	1				
13 5VY-25852-00 CAP, RESERVOIR 1 14 5VY-25895-10 HOSE, RESERVOIR 1 15 90467-120A3 CLIP 2 16 5VY-2589G-00 HOLDER 1 17 5VY-2589H-00 SCREW 1 18 4C8-25872-00 HOSE, BRAKE 1 1 19 90401-10172 BOLT, UNION 3 20 90430-10005 GASKET 6 21 5VS-25867-00 BRACKET, MASTER CYLINDER 1 22 5VS-26332-00 BOLT 2 23 90105-06041 BOLT, FLANGE 1 24 90111-05026 BOLT, HEX. SOCKET BUTTON 1 25 3MA-82591-00 BAND 2 26 5VY-25875-00 HOLDER, BRAKE HOSE 1	11 5V	Y-25854-00	DIAPHRAGM, RESERVOIR	- <sub>-</sub>	-	- -	+-	
14 5VY-25895-10 HOSE, RESERVOIR 1 15 90467-120A3 CLIP 2 16 5VY-2589G-00 HOLDER 1 17 5VY-2589H-00 SCREW 1 18 4C8-25872-00 HOSE, BRAKE 1 1 19 90401-10172 BOLT, UNION 3 20 90430-10005 GASKET 6 21 5VS-25867-00 BRACKET, MASTER CYLINDER 1 22 5VS-26332-00 BOLT 2 23 90105-06041 BOLT, FLANGE 1 24 90111-05026 BOLT, HEX. SOCKET BUTTON 1 25 3MA-82591-00 BAND 2 26 5VY-25875-00 HOLDER, BRAKE HOSE 1	12 5V	Y-25855-00	BUSH,DIAPHRAGM	1				
15 90467–120A3 CLIP  16 5VY–2589G–00 HOLDER  17 5VY–2589H–00 SCREW  18 4C8–25872–00 HOSE, BRAKE 1  19 90401–10172 BOLT, UNION  20 90430–10005 GASKET  6 21 5VS–25867–00 BRACKET, MASTER CYLINDER  22 5VS–26332–00 BOLT  23 90105–06041 BOLT, FLANGE  24 90111–05026 BOLT, HEX. SOCKET BUTTON  25 3MA–82591–00 BAND  26 5VY–25875–00 HOLDER, BRAKE HOSE 1  1	13 5V	Y-25852-00	CAP, RESERVOIR	1				
16 5VY-2589G-00 HOLDER 1 17 5VY-2589H-00 SCREW 1 18 4C8-25872-00 HOSE, BRAKE 1 1 19 90401-10172 BOLT, UNION 3 20 90430-10005 GASKET 6 21 5VS-25867-00 BRACKET, MASTER CYLINDER 1 22 5VS-26332-00 BOLT 2 23 90105-06041 BOLT, FLANGE 1 24 90111-05026 BOLT, HEX. SOCKET BUTTON 1 25 3MA-82591-00 BAND 2 26 5VY-25875-00 HOLDER, BRAKE HOSE 1	14 5V	Y-25895-10	HOSE, RESERVOIR	1				
17 5VY-2589H-00 SCREW 1 1 18 4C8-25872-00 HOSE, BRAKE 1 1 1 19 90401-10172 BOLT, UNION 20 90430-10005 GASKET 6 21 5VS-25867-00 BRACKET, MASTER CYLINDER 22 5VS-26332-00 BOLT 23 90105-06041 BOLT, FLANGE 24 90111-05026 BOLT,HEX. SOCKET BUTTON 1 25 3MA-82591-00 BAND 2 26 5VY-25875-00 HOLDER, BRAKE HOSE 1 1	15 904	467–120A3	CLIP	2				
18 4C8–25872–00 HOSE, BRAKE 1 1 19 90401–10172 BOLT, UNION 3 20 90430–10005 GASKET 6 21 5VS–25867–00 BRACKET, MASTER CYLINDER 1 22 5VS–26332–00 BOLT 2 23 90105–06041 BOLT, FLANGE 1 24 90111–05026 BOLT,HEX. SOCKET BUTTON 1 25 3MA–82591–00 BAND 2 26 5VY–25875–00 HOLDER, BRAKE HOSE 1 1	16 5V	Y-2589G-00	HOLDER	- <sub>1</sub>	-	- -	+-	
19 90401–10172 BOLT, UNION 20 90430–10005 GASKET 6 21 5VS–25867–00 BRACKET, MASTER CYLINDER 1 22 5VS–26332–00 BOLT 23 90105–06041 BOLT, FLANGE 1 24 90111–05026 BOLT,HEX. SOCKET BUTTON 1 25 3MA–82591–00 BAND 2 26 5VY–25875–00 HOLDER, BRAKE HOSE 1 1	17 5V	Y-2589H-00	SCREW	1				
20 90430–10005 GASKET 6 21 5VS–25867–00 BRACKET, MASTER CYLINDER 1 22 5VS–26332–00 BOLT 2 23 90105–06041 BOLT, FLANGE 1 24 90111–05026 BOLT,HEX. SOCKET BUTTON 1 25 3MA–82591–00 BAND 2 26 5VY–25875–00 HOLDER, BRAKE HOSE 1	18 4C	8–25872–00	HOSE, BRAKE 1	1				
21 5VS-25867-00 BRACKET, MASTER CYLINDER 1 22 5VS-26332-00 BOLT 2 23 90105-06041 BOLT, FLANGE 1 24 90111-05026 BOLT,HEX. SOCKET BUTTON 1 25 3MA-82591-00 BAND 2 26 5VY-25875-00 HOLDER, BRAKE HOSE 1	19 904	401–10172	BOLT, UNION	3				
22 5VS-26332-00 BOLT 2 23 90105-06041 BOLT, FLANGE 1 24 90111-05026 BOLT,HEX. SOCKET BUTTON 1 25 3MA-82591-00 BAND 2 26 5VY-25875-00 HOLDER, BRAKE HOSE 1 1	20 904	430–10005	GASKET	6				
23 90105-06041 BOLT, FLANGE 1 24 90111-05026 BOLT,HEX. SOCKET BUTTON 1 25 3MA-82591-00 BAND 2 26 5VY-25875-00 HOLDER, BRAKE HOSE 1 1	21 5V	S-25867-00	BRACKET, MASTER CYLINDER	- <sub>-</sub>	- -	-	+-	
24 90111-05026 BOLT,HEX. SOCKET BUTTON 1 2 2 2 26 5VY-25875-00 HOLDER, BRAKE HOSE 1 1	22 5VS	S-26332-00	BOLT	2				
25 3MA-82591-00 BAND 2 2 2 2 2 6 5VY-25875-00 HOLDER, BRAKE HOSE 1 1	23 901	105–06041	BOLT, FLANGE	1				
26 5VY-25875-00 HOLDER, BRAKE HOSE 1 1 1 1	24 901	111–05026	BOLT,HEX. SOCKET BUTTON	1				
	25 3M	A-82591-00	BAND	2				
27 5VY-25876-00 HOLDER, BRAKE HOSE 2	26 5V	Y-25875-00	HOLDER, BRAKE HOSE 1	1	- -	-	+-	
	27 5V	Y-25876-00	HOLDER, BRAKE HOSE 2	1				
	İ							

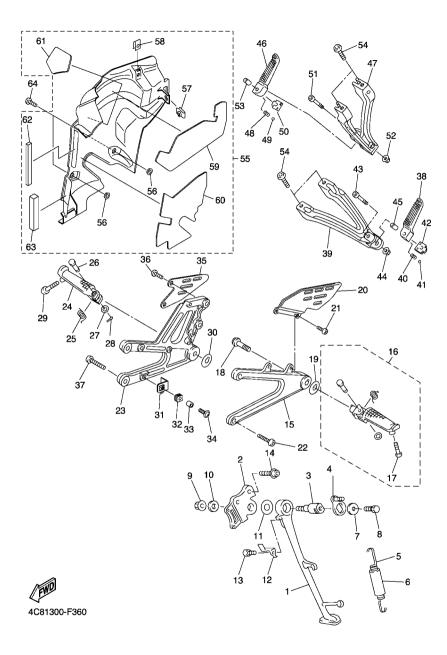


FIG. 36 STAND & FOOTREST

REF. NO. PART NO.	DESCRIPTION	4C81	REMARKS
1 5VY-27311-01	STAND, SIDE	1	
2 5JJ-27321-00	BRACKET, SIDE STAND	1	
3 4NX-27351-00	GUIDE, SIDE STAND	1	
4 5PW-27352-00	HOOK, SIDE STAND	1	
5 90506–18008	SPRING, TENSION	1	
6 90445–19002	HOSE (L60)		+-
7 90201–081R9	WASHER, PLATE	1	
8 90101–08662	BOLT	1	
9 95607–10200	NUT, U FLANGE	1	
10 90201–101J1	WASHER, PLATE	1	
11 90201–146F9	WASHER, PLATE		+-
12 5JJ-27315-00	LINK, SIDE STAND	1	
13 91317–06012	BOLT	1	
14 90109–10002	BOLT	2	
15 5VY-27442-01	BRACKET 2	1	
16 5VY-27410-00	FRONT FOOTREST ASSY (LEFT)		+-
17 90109-083E0	.BOLT	1	
18 90109–103A9	BOLT	1	
19 90214–10002	WASHER, CLAW	1	
20 4C8-27445-00	PLATE 1	1	
21 90111–06003	BOLT,HEX. SOCKET BUTTON		+-
22 90109-085G6	BOLT	2	
23 4C8-27443-00	BRACKET 3	1	
24 5JJ-27461-00	FOOTREST	1	
25 90508–18135	SPRING, TORSION	1	
26 90240–08084	PIN, CLEVIS		+-
27 90201–080E2	WASHER, PLATE	1	

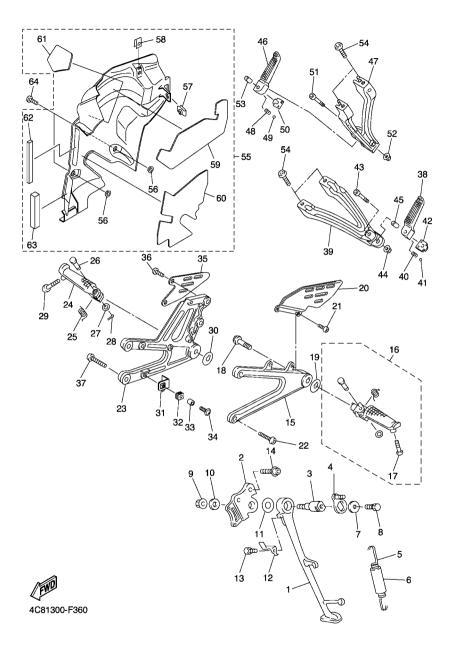


FIG. 36 STAND & FOOTREST

REFNON   PART NO.   DESCRIPTION   \$\frac{1}{5}\$   REMARKS     28    91401-25015		. 00 OTAND a	100111201		1 1			
28 91401-25015 PIN, COTTER 1 1 1 2 9 90109-083E0 BOLT 1 1 1 30 90201-08103 WASHER, PLATE 1 1 1 1 1 1 1 1 1 1 1 1 1 1 1 1 1 1 1		PART NO.	DESCRIPTION	4C81				REMARKS
30 90201-08103 WASHER, PLATE 1 31 4C8-2144G-00 STAY, STOP SWITCH 1 32 90480-12607 GROMMET 1 33 90387-06023 COLLĀR 1 34 90159-06150 SCREW, WITH WASHER 1 35 4C8-27446-00 PLATE 2 1 36 90111-06064 BOLT, HEX. SOCKET BUTTON 2 37 90109-085G6 BOLT 2 38 5JJ-27431-00 FOOTREST, REĀR 1 1 39 5VY-2741L-00 BRACKET 4 1 40 90501-12743 SPRING, COMPRESSION 1 41 93501-04011 BALL 1 42 5JJ-27437-01 WASHER, SPECIAL 1 43 97314-06035 BOLT 1 44 95604-06200 NUT, U FLANGE 1 45 90387-06697 COLLĀR 1 46 5JJ-27441-00 BRACKET 5 1 47 5VY-2742L-00 BRACKET 5 1 48 90501-12743 SPRING, COMPRESSION 1 49 93501-04011 BALL 1 50 5JJ-27437-01 WASHER, SPECIAL 1 51 91314-06035 BOLT 1 52 95604-06200 NUT, U FLANGE 1 53 90387-06697 COLLĀR 1 54 90501-12743 SPRING, COMPRESSION 1 55 90387-06697 VASHER, SPECIAL 1 56 5JJ-27437-01 WASHER, SPECIAL 1 57 91314-06035 BOLT 1 58 90501-12743 SPRING, COMPRESSION 1 59 93501-04011 BALL 1 50 5JJ-27437-01 WASHER, SPECIAL 1 51 91314-06035 BOLT 1	28	91401–25015	PIN, COTTER	_				
31 4C8-2144G-00 STAY, STOP SWITCH 1 32 90480-12607 GROMMET 1 33 90387-06023 COLLAR 1 34 90159-06150 SCREW, WITH WASHER 1 35 4C8-27446-00 PLATE 2 1 36 90111-06064 BOLT, HEX. SOCKET BUTTON 2 37 90109-085G6 BOLT 2 38 5JJ-27431-00 FOOTREST, REAR 1 1 39 5VY-2741L-00 BRACKET 4 1 40 90501-12743 SPRING, COMPRESSION 1 41 93501-04011 BALL 1 42 5JJ-27437-01 WASHER, SPECIAL 1 43 97374-06035 BÖLT 1 44 95604-06200 NUT, U FLANGE 1 45 90387-06697 COLLAR 1 46 5JJ-27441-00 BRACKET 5 1 47 5VY-2742L-00 BRACKET 5 1 48 90501-12743 SPRING, COMPRESSION 1 49 93501-04011 BALL 1 50 5JJ-27437-01 WASHER, SPECIAL 1 51 91314-06035 BOLT 1 52 95604-06200 NUT, U FLANGE 1 53 90387-06697 COLLAR 1 51 91314-06035 BOLT 1 51 91314-06035 BOLT 1 51 91314-06035 BOLT 1 51 91314-06035 BOLT 1 52 95604-06200 NUT, U FLANGE 1 53 90387-06697 COLLAR 1 54 90507-06697 TOUT WASHER, SPECIAL 1 55 95387-06697 TOUT WASHER, SPECIAL 1 56 5JJ-27437-01 WASHER, SPECIAL 1 57 90387-06697 TOUT U WASHER, SPECIAL 1 58 90507-06697 TOUT U WASHER, SPECIAL 1 59 90387-06697 TOUT, U FLANGE 1	29	90109-083E0	BOLT	1				
32 90480-12607 GROMMET 1  33 90387-06023 COLLAR  34 90159-06150 SCREW, WITH WASHER 1  35 4C8-27446-00 PLATE 2 1  36 90111-06064 BOLT, HEX. SOCKET BUTTON 2  37 90109-085G6 BOLT 2  38 5JJ-27431-00 FOOTREST, REAR 1 1  40 90501-12743 SPRING, COMPRESSION 1  41 93501-04011 BALL 1  42 5JJ-27437-01 WASHER, SPECIAL 1  43 91314-06035 BOLT 1  44 95604-06200 NUT, U FLANGE 1  45 90387-06697 COLLAR 1  47 5VY-2742L-00 BRACKET 5 1  48 90501-12743 SPRING, COMPRESSION 1  49 93501-04011 BALL 1  50 5JJ-27437-01 WASHER, SPECIAL 1  51 91314-06035 BOLT 1  52 95604-06200 NUT, U FLANGE 1  53 90387-06697 COLLAR 1  51 91314-06035 BOLT 1  52 95604-06200 NUT, U FLANGE 1  53 90387-06697 COLLAR 1  54 90501-12743 SPRING, COMPRESSION 1  55 90387-06697 COLLAR 1  56 5JJ-27437-01 WASHER, SPECIAL 1  57 91314-06035 BOLT 1  58 90387-06697 COLLAR 1  59 90387-06697 COLLAR 1  50 5JJ-27437-01 WASHER, SPECIAL 1  51 91314-06035 BOLT 1  53 90387-06697 COLLAR 1	30	90201-08103	WASHER, PLATE	1				
33   90387-06023   COLLAR	31	4C8-2144G-00	STAY, STOP SWITCH	1				
34 90159-06150 SCREW, WITH WASHER 1 1 1 1 1 1 1 1 1 1 1 1 1 1 1 1 1 1 1	32	90480-12607	GROMMET	1				
35 4C8-27446-00 PLATE 2 36 90111-06064 BOLT,HEX. SOCKET BUTTON 2 37 90109-085G6 BOLT 2 38 5JJ-27431-00 FOOTREST, REAR 1 39 5VY2741L-00 BRACKET 4 40 90501-12743 SPRING, COMPRESSION 1 1 41 93501-04011 BALL 1 1 42 5JJ-27437-01 WASHER, SPECIAL 1 1 43 91314-06035 BOLT 1 4 95604-06200 NUT, U FLANGE 1 5 JJ-27441-00 FOOTREST, REAR 2 1 7 5VY-2742L-00 BRACKET 5 1 93501-04011 BALL 1 1 4 93501-04011 BALL 1 1 5 5 JJ-27437-01 WASHER, SPECIAL 1 1 5 5 JJ-27437-01 FOOTREST, REAR 2 1 1 5 5 JJ-27441-00 FOOTREST, REAR 2 1 1 5 5 JJ-27437-01 WASHER, SPECIAL 1 1 5 5 J95604-06200 NUT, U FLANGE 1 1 5 5 J90387-06697 COLLAR	33	90387–06023	COLLAR	1	-	-	†-	
36 90111-06064 BOLT,HEX. SOCKET BUTTON 2 37 90109-085G6 BOLT 2 38 5JJ-27431-00 FOOTREST, REAR 1 1 39 5VY-2741L-00 BRACKET 4 1 40 90501-12743 SPRING, COMPRESSION 1 41 93501-04011 BALL 1 42 5JJ-27437-01 WASHER, SPECIAL 1 43 91314-06035 BOLT 1 44 95604-06200 NUT, U FLANGE 1 45 90387-06697 COLLAR 1 47 5VY-2742L-00 BRACKET 5 1 48 90501-12743 SPRING, COMPRESSION 1 49 93501-04011 BALL 1 50 5JJ-27437-01 WASHER, SPECIAL 1 51 91314-06035 BOLT 1 53 90387-06697 COLLAR 1	34	90159-06150	SCREW, WITH WASHER	1				
37 90109-085G6 BOLT 2 38 5JJ-27431-00 FOOTREST, REAR 1 39 5VY-2741L-00 BRACKET 4 40 90501-12743 SPRING, COMPRESSION 1 41 93501-04011 BALL 1 42 5JJ-27437-01 WASHER, SPECIAL 1 43 97314-06035 BOLT 1 44 95604-06200 NUT, U FLANGE 1 45 90387-06697 COLLAR 1 46 5JJ-27441-00 FOOTREST, REAR 2 1 47 5VY-2742L-00 BRACKET 5 1 48 90501-12743 SPRING, COMPRESSION 1 49 93501-04011 BALL 1 50 5JJ-27437-01 WASHER, SPECIAL 1 51 91314-06035 BOLT 1 51 91314-06035 BOLT 1 52 95604-06200 NUT, U FLANGE 1 53 90387-06697 COLLAR 1 50 5JJ-27437-01 WASHER, SPECIAL 1 51 91314-06035 BOLT 1 53 90387-06697 COLLAR 1	35	4C8-27446-00	PLATE 2	1				
SJJ-27431-00	36	90111-06064	BOLT,HEX. SOCKET BUTTON	2				
39 5VY-2741L-00 BRACKET 4 40 90501-12743 SPRING, COMPRESSION 11 41 93501-04011 BALL 11 42 5JJ-27437-01 WASHER, SPECIAL 11 43 91314-06035 BOLT 11 44 95604-06200 NUT, U FLANGE 11 45 90387-06697 COLLAR 17 5VY-2742L-00 BRACKET 5 11 48 90501-12743 SPRING, COMPRESSION 19 93501-04011 BALL 10 5 5JJ-27437-01 WASHER, SPECIAL 11 50 5JJ-27437-01 WASHER, SPECIAL 11 50 5JJ-27437-01 WASHER, SPECIAL 12 5 95604-06200 NUT, U FLANGE 13 90387-06697 COLLAR 14 9 93501-04011 BALL 15 95604-06200 NUT, U FLANGE 16 1 1 1 1 1 1 1 1 1 1 1 1 1 1 1 1 1 1	37	90109-085G6	BOLT	2				
40 90501–12743 SPRING, COMPRESSION 1 41 93501–04011 BALL 1 42 5JJ–27437–01 WASHER, SPECIAL 1 43 91314–06035 BOLT 1 44 95604–06200 NUT, U FLANGE 1 45 90387–06697 COLLAR 1 46 5JJ–27441–00 FOOTREST, REAR 2 1 47 5VY–2742L–00 BRACKET 5 1 48 90501–12743 SPRING, COMPRESSION 1 49 93501–04011 BALL 1 50 5JJ–27437–01 WASHER, SPECIAL 1 51 91314–06035 BOLT 1 52 95604–06200 NUT, U FLANGE 1 53 90387–06697 COLLAR 1	38	5JJ-27431-00	FOOTREST, REAR 1	1	-	-	<b>†</b> -	
41 93501-04011 BALL 1 42 5JJ-27437-01 WASHER, SPECIAL 1 43 91314-06035 BOLT 1 44 95604-06200 NUT, U FLANGE 1 45 90387-06697 COLLAR 1 46 5JJ-27441-00 FOOTREST, REAR 2 1 47 5VY-2742L-00 BRACKET 5 1 48 90501-12743 SPRING, COMPRESSION 1 49 93501-04011 BALL 1 50 5JJ-27437-01 WASHER, SPECIAL 1 51 91314-06035 BOLT 1 52 95604-06200 NUT, U FLANGE 1 53 90387-06697 COLLAR 1	39	5VY-2741L-00	BRACKET 4	1				
42 5JJ-27437-01 WASHER, SPECIAL 1  43 91314-06035 BÖLT 1  44 95604-06200 NUT, U FLANGE 1  45 90387-06697 COLLAR 1  46 5JJ-27441-00 FOOTREST, REAR 2 1  47 5VY-2742L-00 BRACKET 5 1  48 90501-12743 SPRING, COMPRESSION 1  50 5JJ-27437-01 WASHER, SPECIAL 1  51 91314-06035 BOLT 1  52 95604-06200 NUT, U FLANGE 1  53 90387-06697 COLLAR 1	40	90501-12743	SPRING, COMPRESSION	1				
## BOLT ## BOL	41	93501-04011	BALL	1				
44 95604-06200 NUT, U FLANGE 1 45 90387-06697 COLLAR 1 46 5JJ-27441-00 FOOTREST, REAR 2 1 47 5VY-2742L-00 BRACKET 5 1 48 90501-12743 SPRING, COMPRESSION 1 49 93501-04011 BALL 1 50 5JJ-27437-01 WASHER, SPECIAL 1 51 91314-06035 BOLT 1 52 95604-06200 NUT, U FLANGE 1 53 90387-06697 COLLAR 1	42	5JJ-27437-01	WASHER, SPECIAL	1				
45 90387-06697 COLLAR 1 46 5JJ-27441-00 FOOTREST, REAR 2 1 47 5VY-2742L-00 BRACKET 5 1  48 90501-12743 SPRING, COMPRESSION 1 49 93501-04011 BALL 1 50 5JJ-27437-01 WASHER, SPECIAL 1 51 91314-06035 BOLT 1 52 95604-06200 NUT, U FLANGE 1 53 90387-06697 COLLAR 1	43	91314-06035	BOLT	1		-	+-	
46 5JJ-27441-00 FOOTREST, REAR 2 1 1 4 5 VY-2742L-00 BRACKET 5 1 1 4 8 90501-12743 SPRING, COMPRESSION 1 1 50 5JJ-27437-01 WASHER, SPECIAL 1 1 52 95604-06200 NUT, U FLANGE 1 1 53 90387-06697 COLLAR 1 1	44	95604-06200	NUT, U FLANGE	1				
47 5VY-2742L-00 BRACKET 5 1  48 90501-12743 SPRING, COMPRESSION 1  49 93501-04011 BALL 1  50 5JJ-27437-01 WASHER, SPECIAL 1  51 91314-06035 BOLT 1  52 95604-06200 NUT, U FLANGE 1  53 90387-06697 COLLAR 1	45	90387-06697	COLLAR	1				
48 90501–12743 SPRING, COMPRESSION 1 49 93501–04011 BALL 1 50 5JJ–27437–01 WASHER, SPECIAL 1 51 91314–06035 BOLT 1 52 95604–06200 NUT, U FLANGE 1 53 90387–06697 COLLAR 1	46	5JJ-27441-00	FOOTREST, REAR 2	1				
49 93501-04011 BALL 1 50 5JJ-27437-01 WASHER, SPECIAL 1 51 91314-06035 BOLT 1 52 95604-06200 NUT, U FLANGE 1 53 90387-06697 COLLAR 1	47	5VY-2742L-00	BRACKET 5	1				
50 5JJ-27437-01 WASHER, SPECIAL 1 1 51 91314-06035 BOLT 1 1 52 95604-06200 NUT, U FLANGE 1 1 53 90387-06697 COLLAR 1	48	90501–12743	SPRING, COMPRESSION	1		-	+-	
51 91314-06035 BOLT 1	49	93501-04011	BALL	1				
52 95604-06200 NUT, U FLANGE 1 1 53 90387-06697 COLLAR 1	50	5JJ-27437-01	WASHER, SPECIAL	1				
53 90387-06697 COLLAR	51	91314-06035	BOLT	1				
	52	95604-06200	NUT, U FLANGE	1				
54 91312-08020 BOLT 4	- <u>-</u> 53	90387–06697	COLLAR	1	-	-	+-	
	54	91312-08020	BOLT	4				
	1							

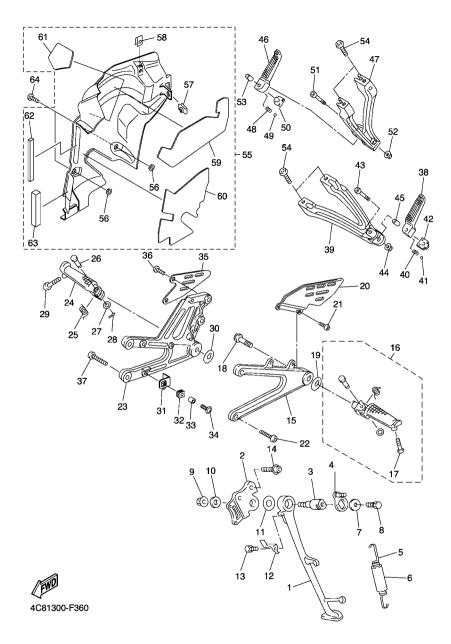
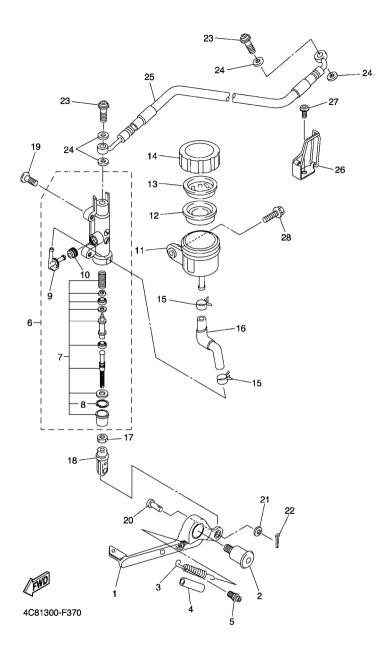


FIG. 36 STAND & FOOTREST

FIG. 36 STAND & FOOTREST								
REF.	PART NO.	DESCRIPTION		4C81			RI	EMARKS
55	4C8-27490-00	PROTECTOR ASSY		1				
56	90387-0603J	.COLLAR		2				
57	90183-05024	.NUT, SPRING		1				
58	90183-05076	.NUT, SPRING		1				
59	4C8-2749A-00	.SEAT 3		1				
60	4C8–2749B–00	.SEAT 4		1	-	-		
61	4C8-2749D-00	.SEAT 6		1				
62	4C8-21486-00	.DAMPER 2		1				
63	4C8-21488-00	.DAMPER		1				
64	92012-06012	BOLT, BUTTON HEAD		2				
					_   -	-	-	
					- -	-		
					-	-		
					-  -	-		
11								



## FIG. 37 REAR MASTER CYLINDER

FIG	I. 37 NEAN WA	STER CTLINDER					
REF NO.	PART NO.	DESCRIPTION	4C81				REMARKS
1	4C8-27211-00	PEDAL, BRAKE	1				
2	4C8-27434-00	BOLT	1				
3	90506–20193	SPRING, TENSION	1				
4	90446-15386	HOSE	1				
5	4C8-27813-00	PIN, PEDAL CRANK	1				
6	4C8-2583V-00	RR. MASTER CYLINDER ASSY.	1		-	+ -	
7	5VX-W0042-60	.CYLINDER KIT, MASTER	1				
8	3LN-2585G-00	CIRCLIP	1				
9	2D1-2582A-00	.JOINT	1				
10	4BP-2585F-00	.BUSH	1				
11	2D1-25894-00	TANK, RESERVOIR	1		-	- + -	
12	5SL-25854-00	DIAPHRAGM, RESERVOIR	1				
13	5SL-25855-00	BUSH,DIAPHRAGM	1				
14	5SL-25852-00	CAP, RESERVOIR	1				
15	90467-120A3	CLIP	2				
16	4C8-25895-00	HOSE, RESERVOIR	1			-	
17	95307-08700	NUT	1				
18	5SL-27222-00	JOINT	1				
19	90111-08038	BOLT,HEX. SOCKET BUTTON	2				
20	91702-06018	PIN, CLEVIS	1				
21	92902-06200	WASHER	1	-	-	+ -	
22	91402–16012	PIN, COTTER	1				
23	90401–10172	BOLT, UNION	2				
24	90430-10005	GASKET	4				
25	4C8-25874-00	HOSE, BRAKE	1				
26	4C8-2588F-00	HOLDER, BRAKE HOSE 5	1	-	-	+-	
27	90111-06038	BOLT,HEX. SOCKET BUTTON	1				
,							
1			<u> </u>				1

-4

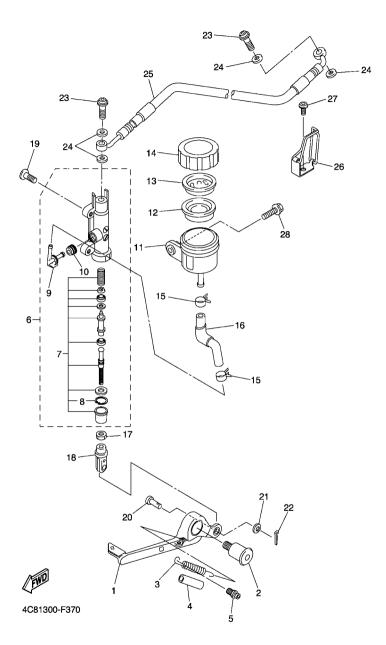


FIG. 37 REAR MASTER CYLINDER

REF. PART NO.	DESCRIPTION	4C81				REMARKS
0.	Γ, WITH WASHER	1				
10 90119-03019 BOL	, WITH WASHER	•				
			-  -	-		
			_	_		
			_			
			_ L			
			_ L		<u> </u>	
<b> </b>	<b></b>					· <b>-</b> ·

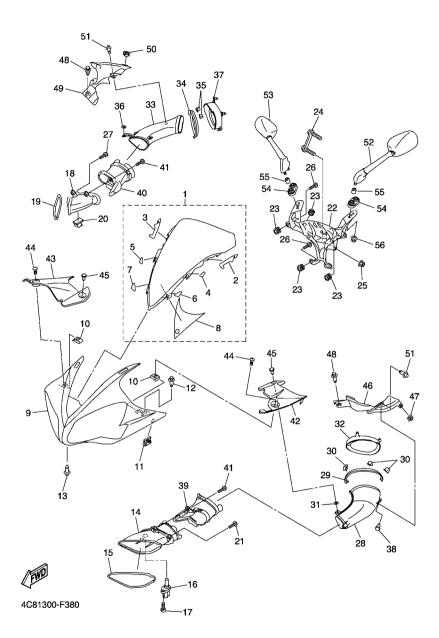


FIG. 38 COWLING 1

FIG	. 36 COWLING	<b>7</b> I			
REF NO.	PART NO.	DESCRIPTION	4C81		REMARKS
1	4C8-Y2881-00	WINDSHIELD	1		
2	4C8-28428-00	.SEAL 1	1		
3	4C8-28429-00	.SEAL 2	1		
4	4C8-2844E-00	.SEAL 3	1		
5	4C8-2846F-00	.SEAL 4	1		
6	4C8-2847F-00	.SEAL 5	-   - 1	- - -	
7	4C8-2848F-00	.SEAL 6	1		
8	4C8-2832P-00	.GRAPHIC 18	1		
9	4C8-2835G-00-P0	BODY, FRONT UPPER 1	1		UR FOR DPBMC
	4C8-2835G-00-P1	BODY, FRONT UPPER 1	1		UR FOR SMX
	4C8-2835G-00-P2	BODY, FRONT UPPER 1	1	1- - -	UR FOR BWC1
10	90183-05076	NUT, SPRING	2		
11	5PW-2177L-00	PLATE, SPRING	2		
12	90269-06008	RIVET	2		
13	90269-06008	RIVET	2		
14	4C8-2837N-00	GRILL, AIR INTAKE 1	1	<del> </del>	
15	4C8-28345-00	MOLE 1	1		
16	8FP-85886-00	SENSOR, AIR TEMPERATURE	1		
17	97707–50116	SCREW, TAPPING	1		
18	4C8-2837R-00	GRILL, AIR INTAKE 2	1		
19	4C8-28346-00	MOLE 2	1	<del> </del>	
20	90464-25160	CLAMP	1		
21	90160-05007	SCREW, ROUND TAPPING	2		
22	4C8-28356-00	STAY 1	1		
23	4XV-83513-00	DAMPER	9		
24	4C8-28336-00	PLATE	1	<del> </del>	
25	95607-08200	NUT, SELF-LOCKING	2		
1					
-					L




FIG. 38 COWLING 1

-10	. 36 COWLING	<b>1</b> I				1	
REF NO.	PART NO.	DESCRIPTION	4C81				REMARKS
26	90160-05006	SCREW, ROUND TAPPING	6	_			
27	90160-05007	SCREW, ROUND TAPPING	3	3			
28	4C8-2838N-00-P0	DUCT 1	1				UR FOR DPBMC
	4C8-2838N-00-P1	DUCT 1	1				UR FOR SMX
	4C8-2838N-00-P2	DUCT 1	1				UR FOR BWC1
29	4C8-2834E-00	DAMPER 3	-1	-		† -	
30	1FK-2171H-00	GUIDE	3	3			
31	5VY-2834V-00	PROTECTOR 1	1				
32	4C8-28371-00	DAMPER	1				
33	4C8-2838R-00-P0	DUCT 2	1				UR FOR DPBMC
	4C8-2838R-00-P1	DUCT 2	-	-		†-	UR FOR SMX
	4C8-2838R-00-P2	DUCT 2	1				UR FOR BWC1
34	4C8-2834F-00	DAMPER	1				
35	1FK-2171H-00	GUIDE	3	3			
36	5VY-2834V-00	PROTECTOR 1	1				
37	4C8-28372-00	DAMPER	-1	-		†-	
38	90269-07007	RIVET	2	2			
39	4C8-2838T-00	DUCT 3	1				
40	4C8-2838U-00	DUCT 4	1				
41	90160-05007	SCREW, ROUND TAPPING	2	2			
42	4C8-2837L-00	PANEL, CONSOLE 1	-1	-		† -	
43	4C8-2837M-00	PANEL, CONSOLE 2	1				
44	90154-05013	SCREW, BINDING	2	2			
45	90269-06008	RIVET	2	2			
46	4C8-2837V-00	GRILL, AIR OUTLET 1	1				
47	5PW-2177L-00	PLATE, SPRING	-1	-	-	†-	
48	90269-06001	RIVET	2	2			
1							
				1			l

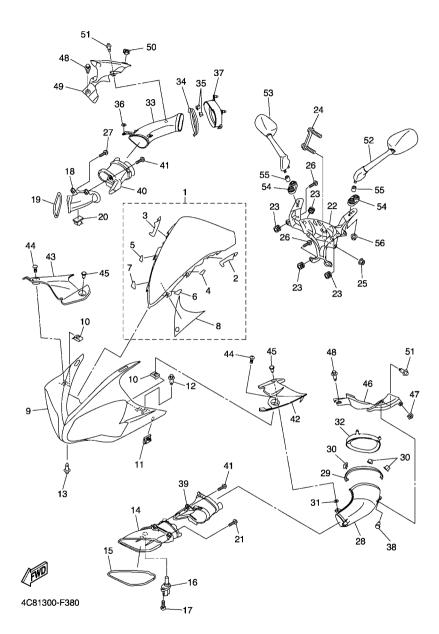


FIG. 38 COWLING 1

EF. O. PART NO.	DESCRIPTION	4C81	REMARKS
9 4C8–2837W–00	GRILL, AIR OUTLET 2	1	
60 5PW-2177L-00	PLATE, SPRING	1	
1 90269–06001	RIVET	2	
62 4C8–26280–00	REAR VIEW MIRROR ASSY (LEFT)	1	
3 4C8–26290–00	REAR VIEW MIRROR ASSY (RIGHT)	1	
4 4C8–26298–00	PLATE, MIRROR FITTING 1	2	+-
5 90387–064T3	COLLAR	4	
6 90176–06055	NUT, CROWN	4	
			+-
			+-
			.   -
		_	·

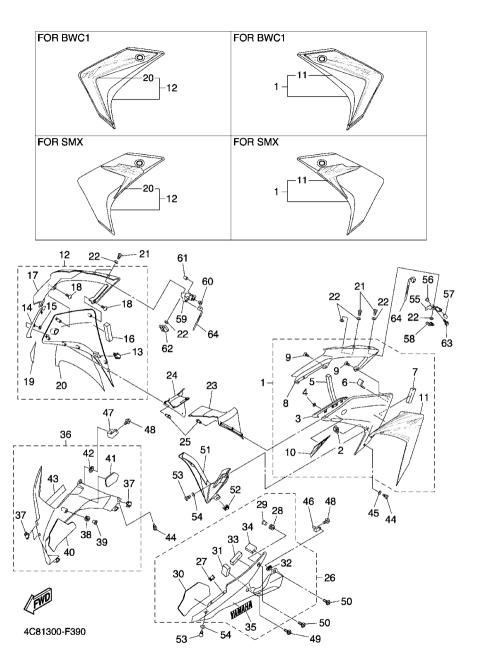


FIG. 39 COWLING 2

FIG	i. 39 COWLING	1 2					
REF NO.	PART NO.	DESCRIPTION	4C81				REMARKS
1	4C8-Y283U-00-P0	PANEL ASSEMBLY 1	1				UR FOR DPBMC
	4C8-Y283U-10-P1	PANEL ASSEMBLY 1	1				UR FOR SMX
	4C8-Y283U-20-P2	PANEL ASSEMBLY 1	1				UR FOR BWC1
2	5PW-2177L-00	.PLATE, SPRING	1				
3	4C8-28219-00	.COVER 1	1				
<del>-</del> <del>-</del> 4	90183–05M02	.NUT, SPRING	2	-	-	- + -	-
5	4C8-28425-00	.DAMPER 3	1				
6	4C8-28435-00	.DAMPER 4	1				
7	4C8-28217-00	.DAMPER 1	1				
8	4C8-2117V-00-P0	.COVER 7	1				UR FOR DPBMC
	4C8-2117V-00-P1	COVER 7	1	_		-	UR FOR SMX
	4C8-2117V-00-P2	.COVER 7	1				UR FOR BWC1
9	97702–50016	.SCREW, TAPPING	3				
10	4C8-283B3-00	.GRAPHIC 19	1				FOR DPBMC
11	4C8-28391-00	.GRAPHIC 1	1				UR FOR DPBMC
	4C8-28391-10	GRAPHIC 1	1	-		-	UR FOR SMX
	4C8-28391-20	.GRAPHIC 1	1				UR FOR BWC1
12	4C8-Y283V-00-P0	PANEL ASSEMBLY 2	1				UR FOR DPBMC
	4C8-Y283V-10-P1	PANEL ASSEMBLY 2	1				UR FOR SMX
	4C8-Y283V-20-P2	PANEL ASSEMBLY 2	1				UR FOR BWC1
13	5PW-2177L-00		1	-		-	
14	4C8-28229-00	.COVER 2	1				
15	90183-05M02	.NUT, SPRING	2				
16	4C8-2847N-00	.DAMPER 8	1				
17	4C8-2117W-00-P0	.COVER 8	1				UR FOR DPBMC
	4C8-2117W-00-P1	COVER 8	1	-	-	-	UR FOR SMX
	4C8-2117W-00-P2	.COVER 8	1				UR FOR BWC1
7							
<u> </u>			1			_1	1

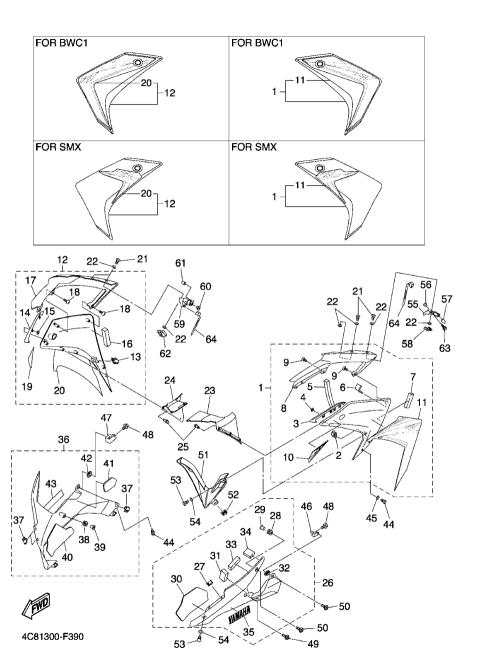


FIG. 39 COWLING 2

FIG	i. 39 COWLING	12					
REF NO.	PART NO.	DESCRIPTION	4C81				REMARKS
18	97702–50016	.SCREW, TAPPING	3				
19	4C8-283B4-00	.GRAPHIC 20	1				FOR DPBMC
20	4C8-28392-00	.GRAPHIC 2	1				UR FOR DPBMC
	4C8-28392-10	.GRAPHIC 2	1				UR FOR SMX
	4C8-28392-20	.GRAPHIC 2	1				UR FOR BWC1
21	5PW-28386-00	HEAD	4	-	 		
22	2TK-21757-00	WASHER, SPECIAL 1	8				
23	4C8-2836K-00	PANEL, INNER 1	1				
24	4C8-2836L-00	PANEL, INNER 2	1				
25	90269-06008	RIVET	6				
26	4C8-Y2808-00-P0	COVER ASSY, UNDER	1	-	 		DBNM8 FOR DPBMC
	4C8-Y2808-10-P1	COVER ASSY, UNDER	1				SMX
	4C8-Y2808-20-P2	COVER ASSY, UNDER	1				VRC1 FOR BWC1
27	5PW-2177L-00	.PLATE, SPRING	2				
28	90480-12596	.GROMMET	2				
29	90387–065J6	.COLLAR	2	-	 	-	
30	4C8-2848L-00	.SEAT 3	1				
31	4C8-2837J-00	.DAMPER 5	1				
32	5TA-21749-00	.COLLAR	1				
33	4C8-28415-00	.DAMPER 1	1				
34	4C8-28416-00	.DAMPER 2	1	-	 	-	
35	4C8-2153E-00	.EMBLEM, YAMAHA	1				UR FOR DPBMC
	4C8-2153E-10	.EMBLEM, YAMAHA	1				UR FOR SMX
	4C8-2153E-20	.EMBLEM, YAMAHA	1				UR FOR BWC1
36	4C8-Y2809-00-P0	COVER ASSY 2, UNDER	1				DBNM8 FOR DPBMC
	4C8-Y2809-10-P1	COVER ASSY 2, UNDER	1	-	 	-	
	4C8-Y2809-20-P2	COVER ASSY 2, UNDER	1				VRC1 FOR BWC1
1							

**F**10

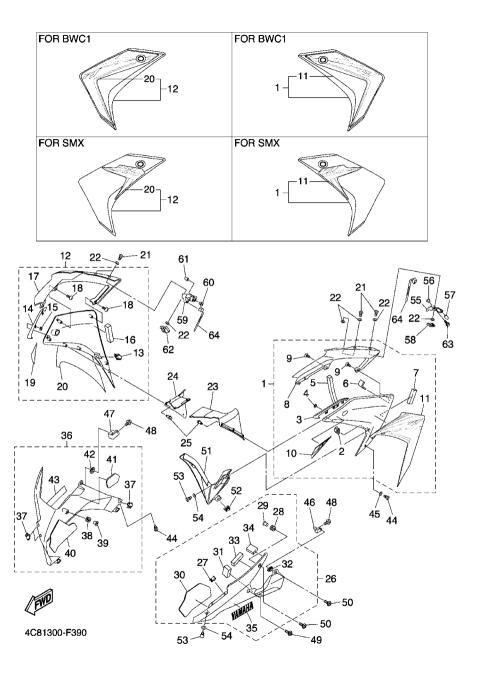


FIG. 39 COWLING 2

38 39 40 41	5PW-2177L-00 90480-12596 90387-065J6 4C8-2848M-00	.PLATE, SPRING .GROMMET	3 4C81	_	+		
39 40 41	90387–065J6		9				
40 41			-	2			
41	4C8-2848M-00	.COLLAR	2	2			
		.SEAT 4	1				
42	4C8-2848P-00	.SEAT 6	1				
	5TA-21749-00	.COLLAR		<del> </del>	-   -	<del> </del>	
43	4C8-2153E-00	.EMBLEM, YAMAHA	1				UR FOR DPBMC
	4C8-2153E-10	.EMBLEM, YAMAHA	1				UR FOR SMX
	4C8-2153E-20	.EMBLEM, YAMAHA	1				UR FOR BWC1
44	5PW-28386-00	HEAD	3	3			
45	2TK-21757-00	WASHER, SPECIAL 1		<del> </del>	-  -	† -	
46	4C8-2836A-00	BRACKET 1	1				
47	4C8-2836E-00	BRACKET 2	1				
48	90109–06056	BOLT	2	2			
49	90111–06030	BOLT,HEX. SOCKET BUTTON	3	3			
50	90149–06105	SCREW	-a	-		<del> </del>	
51	4C8-2836M-00	PANEL, INNER 3	1				
52	5PW-2177L-00	PLATE, SPRING	2	2			
53	5PW-28386-00	HEAD	8	3			
54	2TK-21757-00	WASHER, SPECIAL 1	12	2			
55	4C8-2836F-00	BRACKET 3		1-	-  -	† -	
56	90387–06681	COLLAR	1				
57	2MG-21639-00	DAMPER 2	1				
58	5PW-2177L-00	PLATE, SPRING	1				
59	4C8-2836G-00	BRACKET 4	1				
60	90387–06681	COLLAR		1-	-  -	† -	
61	2MG-21639-00	DAMPER 2	1				

F11

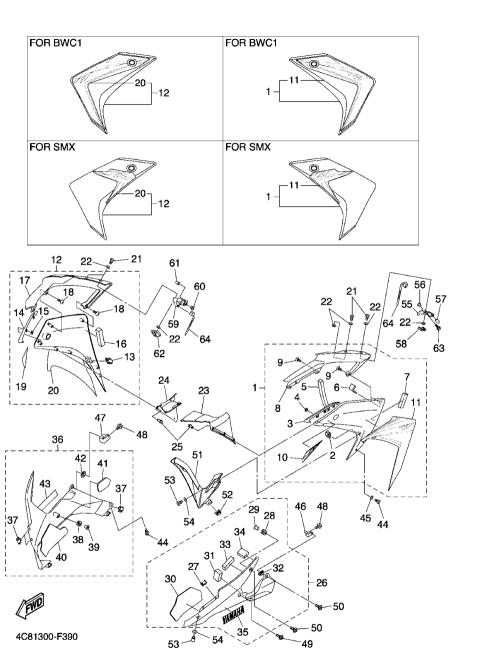
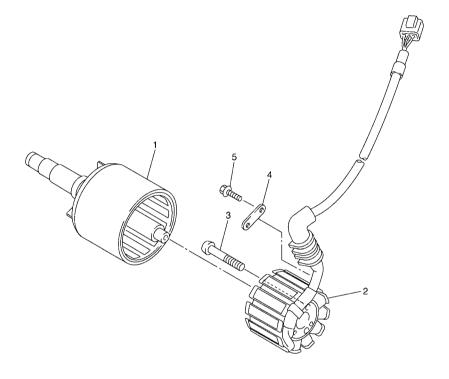


FIG. 39 COWLING 2

REF. NO.	PART NO.	DESCRIPTION		4C81			REMARKS
	5PW-2177L-00	PLATE, SPRING		1			
63	90119–06052	BOLT, WITH WASHER		2			
64	90464–13077	CLAMP		2			
				-		_ +	
						_	
						- +	-
				]			
					-   -	- +	

**F**12





## FIG. 40 GENERATOR

FIG	G. 40 GENERATOR									
REF NO.		DESCRIPTION	4C81			REMARKS				
1	5VY-81450-00	ROTOR ASSY	1							
2	2D1-81410-01	STATOR ASSY	1							
3	90149-06067	SCREW	3							
4	4C8-15191-00	PLATE	1							
5	90105-06078	BOLT, FLANGE	1							
					-+	-				
_				_   _	_					
_			_		1- †					
-				-  -	-+					
				_	_	_				

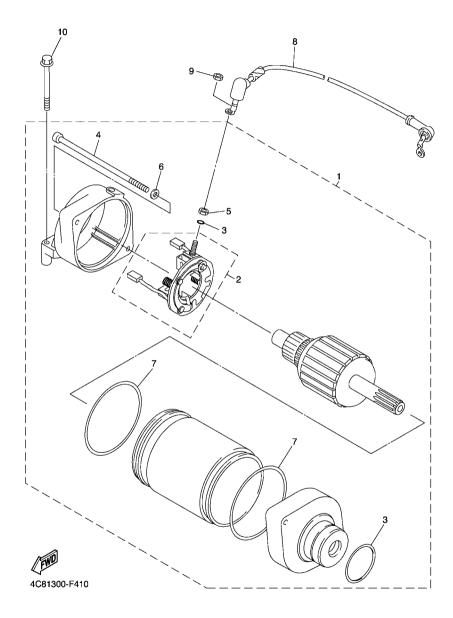


FIG. 41 STARTING MOTOR

FIG	FIG. 41 STARTING MOTOR								
REF NO.		DESCRIPTION		4C81				REMARKS	
1	4C8-81890-00	MOTOR ASSY		1					
2	4C8-81801-00	.BRUSH SET		1					
3	93210–25711	.O-RING		1					
4	4C8-81846-00	.SCREW		2					
5	95302-06700	.NUT		1					
6	90201-05021	.WASHER, PLATE		2	- -		-		
7	4C8-81861-00	.GASKET		2					
8	4C8-8183G-00	CORD COMP.		1					
9	95302-06700	NUT		1					
10	95022-06040	BOLT, FLANGE		2					
				- 1	-				
				_	_   -	_ +			
				_		- 1	-		
					-  -			. – – – – – – .	

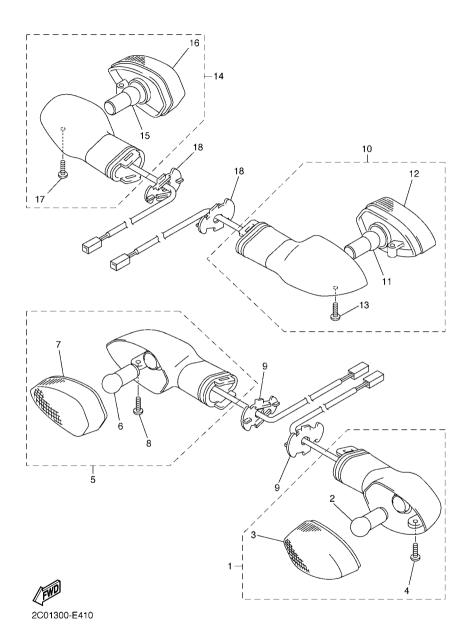


FIG. 42 FLASHER LIGHT

FIG	FIG. 42 FLASHER LIGHT									
REF NO.	PART NO.	DESCRIPTION	4C81				REMARKS			
1	2C0-83310-00	FRONT FLASHER LIGHT ASSY 1	1							
2	2C0-83311-00	.BULB, FLASHER (12V-10W)	1							
3	2C0-8333A-00	.LENS COMP	1							
4	97702-40010	.SCREW, TAPPING	1							
5	2C0-83320-00	FRONT FLASHER LIGHT ASSY 2	1							
6	2C0-83311-00		1	1 - 1	-	- † -				
7	2C0-8334A-00	.LENS COMP	1							
8	97702–40010	.SCREW, TAPPING	1							
9	2C0-83318-00	STAY, FLASHER 1	2							
10	2C0-83330-00	REAR FLASHER LIGHT ASSY 1	1							
11	2C0-83311-00	.BULB, FLASHER (12V-10W)	1	-		- † -				
12	2C0-8334A-00	.LENS COMP	1							
13	97702-40010	.SCREW, TAPPING	1							
14	2C0-83340-00	REAR FLASHER LIGHT ASSY 2	1							
15	2C0-83311-00	.BULB, FLASHER (12V-10W)	1							
16	2C0-8333A-00	LENS COMP	1			- † -				
17	97702-40010	.SCREW, TAPPING	1							
18	2C0-83318-00	STAY, FLASHER 1	2							
						- † -				
				-		- † -				
7										
							I			

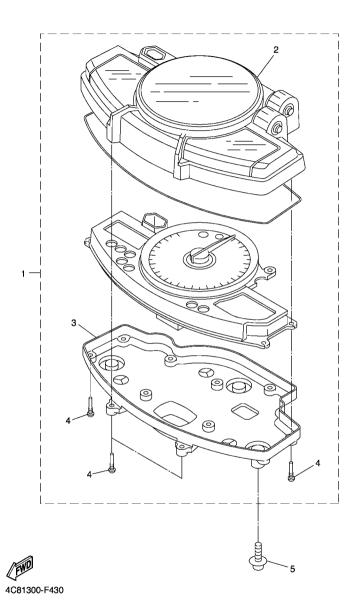


FIG. 43 METER

	. 43 WEIEN					
REF NO.	PART NO.	DESCRIPTION	4C81			REMARKS
	4C8-83500-00	SPEEDOMETER ASSY (KM/H)	,			
	4C8-83500-10	SPEEDOMETER ASSY (MPH)	1			FOR GBR
2	4C8-8353E-00	.CASE, METER UPPER	1			
3	5VY-83572-01	.CASE, SPEEDOMETER LOWER	1			
4	5PW-8352S-00	.SCREW, PANEL FTTING	11			
5	90160-05006	SCREW, ROUND TAPPING		3		
_				<del> </del>		
_				1-	-	
_				<del> </del>	-	-
_						

G<sub>2</sub>

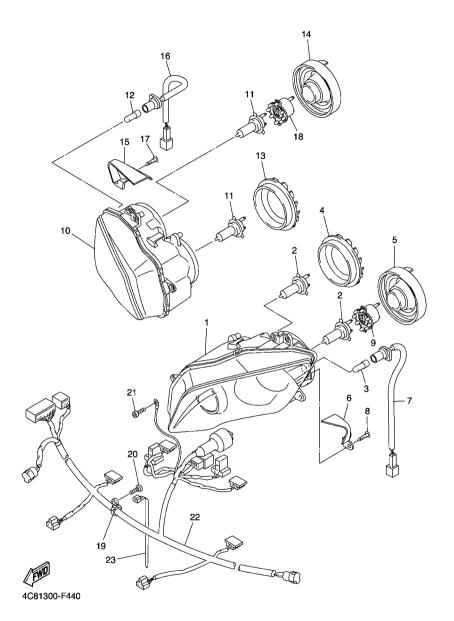


FIG. 44 HEADLIGHT

REF NO.	PART NO.	DESCRIPTION	4C81	REMARKS
1	4C8-84303-00	HEADLIGHT UNIT ASSY	1	
	4C8-84303-20	HEADLIGHT UNIT ASSY	1	FOR GBR,IRL,ZAF
2	4SV-84314-00	BULB (12V-55W)	2	(H7)HALOGEN
3	4SV-84347-00	BULB (12V-5W)	1	
4	5SL-84397-00	COVER, SOCKET	1	
5	5GJ-84397-00	COVER, SOCKET		-
6	4C8-84196-00	COVER, SOCKET	1	
7	4C8-84312-00	CORD ASSY	1	
8	90269-06008	RIVET	1	
9	4SV-84350-00	SOCKET CORD ASSY 2	1	
10	4C8-84303-10	HEADLIGHT UNIT ASSY	-   -   -	-
	4C8-84303-30	HEADLIGHT UNIT ASSY	1	FOR GBR,IRL,ZAF
11	4SV-84314-00	BULB (12V-55W)	2	(H7)HALOGEN
12	4SV-84347-00	BULB (12V-5W)	1	
13	5SL-84397-00	COVER, SOCKET	1	
1 <u>-</u>	5GJ-84397-00	COVER, SOCKET		- -
15	4C8-84396-00	COVER	1	
16	4C8-84312-00	CORD ASSY	1	
17	90269-06008	RIVET	1	
18	4SV-84350-00	SOCKET CORD ASSY 2	1	
1 <u>9</u>	90464–47002	CLAMP	2	- -
20	97702–50016	SCREW, TAPPING	2	
21	91312-05012	BOLT	1	
22	4C8-84359-00	CORD, HEADLIGHT	1	
	90464–15195	CLAMP	1	

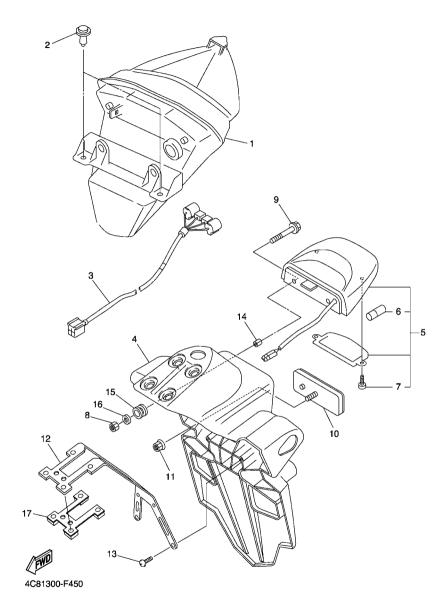


FIG. 45 TAILLIGHT

FIG	. 45 TAILLIGH	П					
REF NO.	PART NO.	DESCRIPTION	3	4C81			REMARKS
1	4C8-84710-00	TAILLIGHT UNIT ASSY		1			
2	90269-06081	RIVET		2			
3	5PW-84717-00	CORD, TAILLIGHT		1			
4	4C8-21629-00	GUARD, MUD		1			
5	5VX-84745-01	LICENCE LIGHT UNIT ASSY		1			
6	4HC-84744-00	.BULB (12V-5W)		1 -		-	
7	97706-04012	.SCREW, TAPPING		2			
8	95602-05100	NUT, U		2			
9	90159-05011	SCREW, WITH WASHER		2			
10	3Y6-85130-02	REAR REFLECTOR ASSY		1			
11	95607–05200	NUT, U FLANGE		1 -	-	-	
12	4C8-2161G-00	BRACKET 6		1			
13	97707–50016	SCREW, TRUSS HEAD TAPPING		4			
14	90387-05003	COLLAR		2			
15	90480-11009	GROMMET		2			
16	92907–05200	WASHER		2 -	-	-	
17	5VY-2161G-00	BRACKET 6		1			
				-		-	
				-		-	

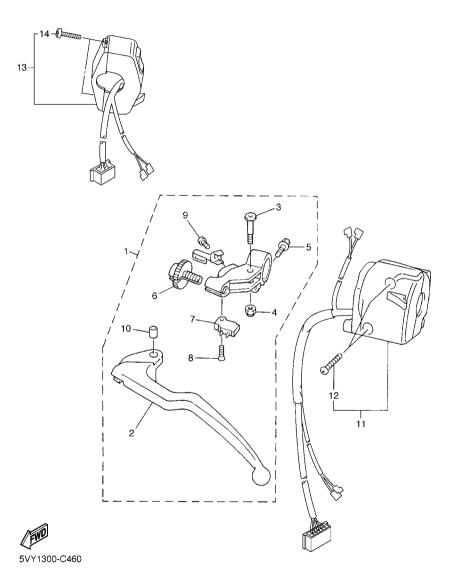


FIG. 46 HANDLE SWITCH & LEVER

FIG	FIG. 46 HANDLE SWITCH & LEVER								
REF NO.	PART NO.	DESCRIPTION	4C81	REMARKS					
1	4XV-82910-15	LEVER HOLDER ASSY (LEFT)	1						
2	4XV-83912-11	.LEVER 1	1						
3	2C0-83945-00	.BOLT, LEVER	1						
4	95607-06200	.NUT, SELF U-FLANGE	1						
5	95027–06020	.BOLT, FLANGE	1						
6	5LV-83951-00	.BOLT, CABLE ADJUSTING		-					
7	4XV-82917-01	.SWITCH	1						
8	98707–03016	.SCREW, FLAT HEAD	1						
9	98507–04010	.SCREW, PAN HEAD	1						
10	5JJ-83913-00	.COLLAR, LEVER 1	1						
11	4C8-83969-00	SWITCH, HANDLE 5		-					
12	98507-05025	.SCREW, PAN HEAD	2						
13	4C8-83975-00	SWITCH, HANDLE 2	1						
14	98507-05022	.SCREW, PAN HEAD	2						
				-					
				-					
				_					
1									

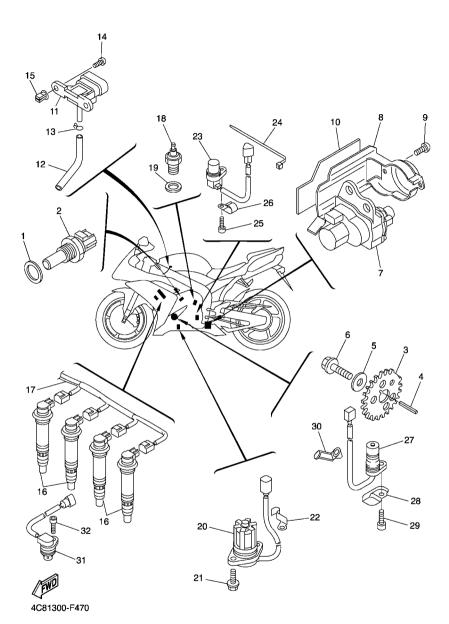
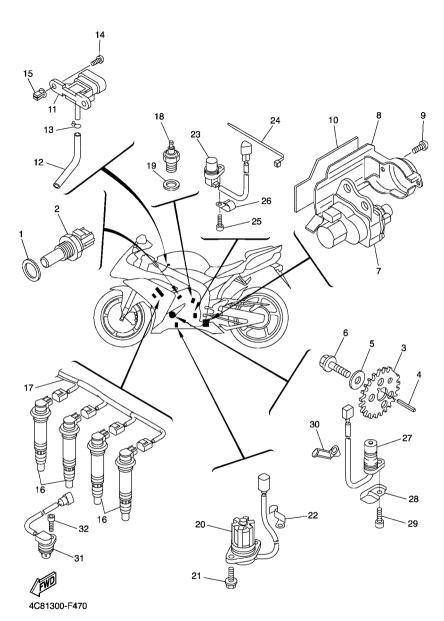


FIG. 47 ELECTRICAL 1

		<del></del>	Т	1		1		
REF NO.	PART NO.	DESCRIPTION		4C81				REMARKS
1	90201–12790	WASHER, PLATE		1				
2	8CC-85790-01	THERMOSENSOR ASSY		1				
3	2D1-81673-00	ROTOR		1				
4	90282-03001	KEY, STRAIGHT		1				
5	90201-10039	WASHER, PLATE		1				
6	90105–10290	BOLT, FLANGE		1	-	-	† -	
7	5VY-85820-10	SERVO MOTOR ASSY		1				
8	4C8-85829-00	COVER, SERVO MOTOR		1				
9	97702–50514	SCREW, TAPPING		2				
10	4C8-1479P-00	SEAT 5		1				
11	1C7-82380-00	SENSOR, PRESSURE		1	-	1-	† -l	
12	90445-08028	HOSE		1				
13	90467-08021	CLIP		1				
14	97702–60520	SCREW, TAPPING		2				
15	90338-08226	PLUG		2				
16	4C8-82310-00	IGNITION COIL ASSY		4	-	-	<del> </del>	
17	4C8-82309-00	WIRE, SUB LEAD		1				
18	3GB-82540-01	NEUTRAL SWITCH ASSY		1				
19	90430-10148	GASKET		1				
20	5VY-85720-00	OIL LEVEL GAUGE ASSY		1				
21	95022-06016	BOLT, FLANGE		2	-	-	<del> </del>	
22	90465-08053	CLAMP		1				
23	4XV-83755-02	SENSOR, SPEED		1				
24	90464–51001	CLAMP		1				
25	90110-06161	BOLT, HEXAGON SOCKET HEAD		1				
26	90462–08057	CLAMP		1	-  -	-	<del> </del>	
27	5VY-81670-01	PICK-UP ASSY		1				
-								



# FIG. 47 ELECTRICAL 1

FIC	I. 4/ ELECINI	CALI		
REF NO.		DESCRIPTION	4C81	REMARKS
28	4C8-15589-00	PLATE, CLUTCH COVER	1	
29	90110-06161	BOLT, HEXAGON SOCKET HEAD	1	
30	90465-08054	CLAMP	1	
31	5VY-85896-00	SENSOR, CAM POSITION	1	
32	90110-06175	BOLT, HEXAGON SOCKET HEAD	1	
				-
				<del> </del>
			L ] _ L ]	L _
				-
			_   _   _   _	

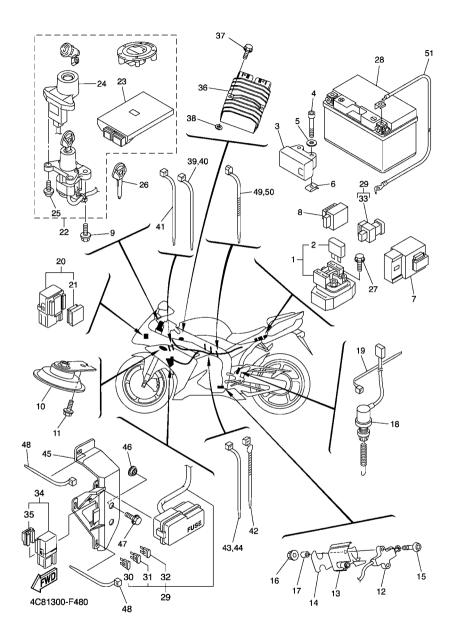


FIG. 48 ELECTRICAL 2

REF	PART NO.	DESCRIPTION	120	REMARKS
NO.	1D0-81940-02	STARTER RELAY ASSY	1 1	TIEMATING
2	36Y-82151-00	.FUSE (15A-BL)	2	
3	5PS-82576-01	LEAN ANGLE SENSOR	1	
4	91312–04025	BOLT	2	
	90201-047A2	WASHER, PLATE	2	
	90183-04039	NUT, SPRING		<del> </del>
7	5VK-81950-30	RELAY ASSY		
	4C8-83350-00	FLASHER RELAY ASSY		
8				
9	90109-080G5	BOLT	2	
10	4TH-83371-00	HORN		<del>                                     </del>
11	95807–06012	BOLT, FLANGE	1	
12	5PX-82566-51	SWITCH, SIDE STAND	1	
13	4C8-27463-00	COVER 2	1	
14	4C8-2175P-00	SEAT 4	1	
15	92017-05035	BOLT, BUTTON HEAD	2	
16	95607–05200	NUT, U FLANGE		<u> </u>
17	90387-05025	COLLAR	2	
18	4C8-82530-00	STOP SWITCH ASSY	1	
19	90465-10098	CLAMP	1	
20	5JJ-81950-20	RELAY ASSY	2	
21	5JJ-81952-00	.HOLDER, RELAY		+ -
22	4C8-W8250-00	MAIN SW. IMMOBILIZER KIT	1	
23	4C8-8591A-00	ENGINE CONTROL UNIT ASSY	1	
24	4C8-8255P-00	.IMMOBILIZER. UNIT COMP.	1	
25	5SL-82113-00	.SCREW	2	
26	5SL-82511-08	BLANK KEY		+ -   - <u>-</u>
27	95027-06008	BOLT, FLANGE	2	
_				

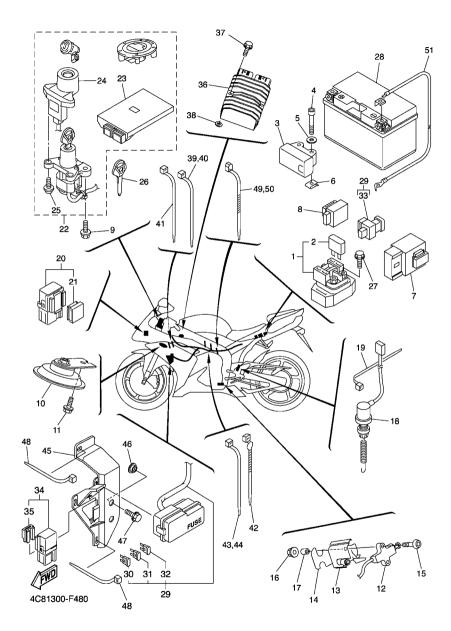


FIG. 48 ELECTRICAL 2

riu	. 40 ELECTRI	CAL 2						
REF NO.	PART NO.	DESCRIPTION		4C81				REMARKS
28	5VY-82100-00	BATTERY ASSY (YUASA YTZ10S)		1				
29	4C8-82590-00	WIRE HARNESS ASSY		1				
30	5JJ-82151-70	.FUSE (25A-BL)		2				
31	5JJ-82151-10	.FUSE (15A-BL)		4				
32	5JJ-82151-00	.FUSE (7.5A-BL)		5				
33	5JW-82151-10	.FUSE (50A)		1	-  -	-	+ -	
34	5EA-81950-20	RELAY ASSY		1				
35	5EA-81952-00	.HOLDER, RELAY		1				
36	1D7-81960-00	RECTIFIER & REGULATOR ASSY		1				
37	95802-06025	BOLT, FLANGE		2				
38	90202–05187	WASHER, PLATE		2	-  -	-	+ -	
39	90464–15195	CLAMP		1				
40	90464–15195	CLAMP		1				
41	90464-13077	CLAMP		1				
42	90465-10098	CLAMP		1				
4 <del>3</del>	1UA-82591-00	BAND		1	-  -	-	+ - -	
44	1UA-82591-00	BAND		1				
45	4C8-82171-00	STAY, FUSE BOX		1				
46	90387-06040	COLLAR		2				
47	90119-06228	BOLT, WITH WASHER		2				
<u>-</u> 48	90464–13077	CLAMP		4	-  -	-	+ - -	
49	90464-13073	CLAMP		1				
50	90464-13073	CLAMP		1				
51	4C8-82116-00	WIRE, MINUS LEAD		1				
-				-	-  -	1-	+ - -	

PART NO.	GRID NO.	PART NO.	GRID NO.	PART NO.	GRID NO.	PART NO.	GRID NO.	PART NO.	GRID NO.	PART NO.	GRID NO.
4C8-11101-00	B - 2	3LD-12168-R1	B - 6	4C8-12577-00	B – 11	5JW-14396-00	C - 3	4C8-14883-00	C - 4	5VY-16331-00	C - 13
5VY-1111G-00	B - 2	3LD-12168-U1	B - 6	4C8-12579-00	B - 11	4C8-1440B-00	B - 15	5SL-14890-10	B - 2	4C8-16340-00	C - 14
4C8-11133-10	B - 2	3LD-12168-W1	B - 6	5VY-12588-00	B - 10	4C8-14411-00	B - 15	5VY-14899-00	B - 2	132-16346-00	D - 4
4C8-11134-10	B - 2	3LD-12168-Y1	B - 6	4C8-12589-00	B - 12	4C8-14421-00	B - 15	5JW-14987-00	C - 3	4C8-16351-00	C - 13
5VY-11165-00	C - 10	3LD-12169-11	B - 6	5VY-12637-00	B - 9	4C8-14451-00	B - 15	4C8-15100-00	C - 8	4XV-16356-01	C - 14
4C8-11181-00	B - 2	3LD-12169-31	B - 6	4C8-12659-00	B - 12	4C8-14452-00	B - 15	4B1-15113-00	C - 10	4C8-16360-00	C - 13
4C8-11191-00	B - 2	3LD-12169-50	B - 6	4C8-12668-00	B - 12	4C8-14457-00	B - 15	5EB-15155-00	C - 8	4C8-16370-00	C - 13
4C8-11193-00	B - 2	3LD-12169-70	B - 6	5GJ-12675-00	B - 11	4C8-14462-00	B - 15	5VY-15163-00	C - 15	4C8-16377-00	C - 14
214-11198-01	B - 14	3LD-12169-90	B - 6	4C8-12682-00	B - 15	4C8-14467-00	B - 15	5VY-15164-00	C - 9	2D1-16382-00	C - 13
5VY-11311-10	B - 4	3LD-12169-E0	B - 6	5EB-12822-00	B - 14	4C8-14490-00	B - 15	36Y-15189-00	C - 10	4B1-16383-00	C - 13
4C8-1133E-00	C - 7	3LD-12169-G0	B - 6	5VY-13117-10	B - 13	4C8-14498-00	B - 15	4H7-15189-00	C - 10	4B1-16384-00	C - 13
4C8-1133F-00	C - 7	3LD-12169-J0	B - 6	5VY-13161-00	B - 14	4C8-14602-00	C - 5	5PX-15189-00	C - 9	5VY-16384-00	C - 13
5VY-11351-00	B - 4	3LD-12169-L0	B - 6	5VY-1316E-00	B - 13	4C8-14610-00	C - 5	4C8-15191-00	F - 13	2C0-16539-00	C - 13
4C8-11411-00	B - 5	3LD-12169-N0	B - 6	5VY-13310-10	B - 9	4FM-14613-00	C - 5	4C8-15199-00	C - 10	2D1-17121-10	C - 15
5VY-11416-00	B - 5	3LD-12169-T0	B - 7	5VY-13336-00	B - 9	4C8-14615-00	C - 5	5VY-15316-00	C - 8	2D1-17131-00	C - 15
5VY-11416-10	B - 5	4C8-12170-00	B - 8	5VY-13354-00	C - 14	5VY-14623-00	C - 5	5PW-15361-00	C - 8	4C8-17151-00	C - 15
5VY-11416-20	B - 5	4C8-12176-00	B - 8	5VY-13355-00	B - 9	5VY-14638-00	C - 5	3F9-15362-00	C - 9	4C8-17161-00	C - 15
5VY-11416-30	B - 5	4C8-12180-00	B - 8	4C8-13410-00	B - 13	5VY-14643-00	C - 5	4C8-15393-00	B - 15	5VY-17211-00	D - 2
5VY-11416-A0	B - 5	4C8-12210-00	B - 8	4C8-13414-00	B - 14	5VY-14648-00	C - 5	5VY-15411-00	C - 9	4C8-17221-00	C - 15
5VY-11445-00	C - 12	2D1-12213-00	B - 8	5VY-13416-00	B - 13	5VY-14674-00	C - 5	5VY-15413-00	C - 10	5VY-17231-00	D - 2
5VY-11478-00	C - 12	5BE-12241-00	B - 2	4C8-13417-00	B - 14	4C8-14710-00	C - 6	5VY-15416-00	C - 9	5VY-17241-00	C - 15
2D1-11537-00	C - 12	4C8-12251-00	B - 8	5VY-13418-10	C - 8	5VY-14714-00	C - 6	4C8-15418-00	C - 9	4C8-17251-00	D - 2
5VY-11549-00	B - 5	4C8-12252-00	B - 8	5GH-13440-20	B - 14	3D8-14715-00	C - 6	4C8-15421-00	C - 9	4C8-17261-00	C - 15
4C8-11603-00	B - 5	5VY-12277-00	E - 2	5VY-13470-00	B - 14	4C8-14715-00	C - 5	4C8-15431-00	C - 10	4C8-17402-00	C - 15
4C8-11631-00	B - 5	4C8-12405-00	B - 11	5JW-13473-00	B - 14	5VY-14715-00	C - 6	4C8-15441-00	C - 10	4C8-17411-00	C - 15
4C8-11633-00	B - 5	4C8-12405-10	B - 11	5EB-13475-00	B - 14	4C8-14718-00-P0	C - 7	2D1-15451-10	C - 9	5VY-17442-00	C - 15
4C8-11650-00	B - 5	5VY-12410-10	B - 11	5VY-13490-00	B - 14	4C8-14720-00	C - 6	4C8-15456-00	C - 10	5VY-17446-00	C - 15
5VY-11654-01	B - 5	5LP-12411-00	B – 11	8FP-13556-00	C - 3	4C8-14728-00-P0	C - 7	4C8-15461-00	C - 9	4C8-17460-00	D - 2
4C8-11656-00	B - 5	4C8-12420-00	B - 9	4C8-13595-00	B - 15	4C8-14738-00	C - 5	4C8-15462-00	C - 10	4C8-18101-00	D - 4
4C8-11656-10	B - 5	5VY-12422-00	B - 9	4C8-13596-00	B - 15	4C8-14740-00	C - 5	5VY-15499-00	C - 9	5VY-18110-00	D - 4
4C8-11656-20	B - 5	4C8-12438-00	B - 9	4C8-13598-00	B - 15	5VY-14747-00	C - 6	5VY-15515-00	C - 12	5VY-18112-00	D - 4
4C8-11656-30	B - 5	4XV-12439-00	B - 9	4C8-13750-00	C - 3	4C8-14755-00	C - 5	5VY-15517-00	C - 12	5EB-18113-00	D - 4
4C8-12111-00	B - 6	4C8-1243A-00	B – 11	4C8-13761-00	C - 3	4C8-14757-00	C - 7	5VY-15521-00	C - 12	5VY-18115-00	D – 4
4C8-12113-00	B - 6	4C8-1243F-00	B – 12	2C0-13881-00	B – 15	5VY-14757-00	D - 9	5VY-15542-00	C - 9	5LV-18116-00	D – 4
4C8-12114-00	B - 6	4C8-12443-00	C - 10	5VY-13898-00	B - 13	4C8-1475P-00	C - 7	4C8-15544-00	C - 9	5VY-18127-10	D – 4
4C8-12116-00	B - 6	5VY-12450-10	B - 9	4C8-13907-00	E – 4	4C8-1476P-00	C - 7	5VY-15570-00	C - 12	5VY-18140-00	D – 4
4C8-12117-00	B - 6	5VY-12456-10	B - 9	4C8-13930-00	C - 3	4C8-1479P-00	G – 6	5VY-15586-00	C - 12	5VY-18144-00	D – 4
1AA-12118-00	B - 6	4C8-12461-00	B – 11	4C8-13971-00	C - 3	5VY-14811-00	C - 5	4C8-15589-00	G – 7	4XV-18154-00	D - 4
1WG-12118-00	B - 6	5SL-12462-00	B – 12	2C0-14105-00	C - 3	5VY-14816-00	C – 5	4C8-16150-00	C - 13	5VY-18511-01	D - 3
4SV-12119-00	B - 6	5VY-12469-00	B - 9	4KM-14137-00	C - 3	5VY-14821-00	C - 5	4C8-16154-00	C - 13	2D1-18512-00	D - 3
4C8-12121-00	B - 6	5GV-1246A-00	B – 11	8A7-14139-00	C - 3	5VY-14826-00	C - 5	5VY-16155-00	C - 12	5VY-18513-01	D – 3
4C8-12127-00	B - 6	5VY-12481-10	B - 10	5PS-14147-00	C - 3	5VY-1482K-00	B - 2	5VY-16164-00	C - 14	5VY-18531-00	D - 3
3P6-12129-00	B - 6	4C8-12484-00	B - 10	895-14169-00	C - 3	4C8-14840-00	C - 4	5VY-16181-00	C - 14	5VY-18535-00	D - 3
4C8-12153-09	B - 7	4C8-12485-00	B – 11	2C0-14216-00	C - 3	5VY-14856-00	C - 5	5VY-16321-00	C - 13	5VY-18536-00	D - 3
4C8-12153-20	B - 7	4XV-12485-00	B - 9	5FL-14216-00	C - 3	5VY-14865-10	C - 5	4B1-16324-00	C - 13	5VY-18540-00	D - 3
4C8-12153-30	B - 7	4C8-12551-00	B – 11	8CC-14216-10	C - 3	5VY-14867-00	C - 5	4B1-16325-00	C - 13	136-18542-00	D - 3
3LD-12168-K1	B - 6	4C8-12552-00	B - 11	3XV-14251-00	C - 3	4C8-14881-00	C - 4	5VY-16325-00	C - 13	5VY-18562-00	D - 3
3LD-12168-M1	B – 6	5VY-12576-00	B - 9	5FL-14349-10	C - 3	4C8-14882-00	C – 4	5VY-16330-00	C - 13	4C8-2110L-00	D - 6

PART NO.	GRID NO.	PART NO.	GRID NO.	PART NO.	GRID NO.	PART NO.	GRID NO.	PART NO.	GRID NO.	PART NO.	GRID NO.
4C8-2110M-10	D - 6	4C8-2163A-00	D - 9	4C8-2217M-00	D - 12	4C8-2414H-00	E - 5	2C0-25364-00	E - 10	5VY-25895-10	E - 14
4C8-2110N-00	D - 6	4C8-2163E-00	D - 9	4C8-22184-00	D - 12	4C8-2414J-00	E - 5	5SL-25366-00	E - 10	5VY-2589F-01	E - 14
4C8-2110P-00	D - 6	4C8-21649-00	D – 8	4C8-22210-00	D - 14	4C8-2414K-00	E - 6	5PW-25367-00	E - 10	5VY-2589G-00	E - 14
4C8-21110-00	D - 5	4C8-2164F-00	D - 9	4C8-22219-00	D - 14	4C8-2414N-00	E - 5	5SL-25367-00	E - 10	5VY-2589H-00	E - 14
4C8-2111D-00	D - 5	4C8-2164K-00	D - 9	4C8-22252-00	D - 13	5VY-2414N-00	E - 5	5SL-25376-00	E - 10	5SL-25914-00	E - 12
4C8-2112B-00	D - 6	4C8-2164L-00	D - 9	5VY-22311-01	D - 12	4C8-2414P-00	E - 6	5PW-25377-00	E - 10	5DH-25916-00	E - 12
5VY-21131-00	D - 6	4C8-21650-00	D - 13	4C8-23102-00	E - 2	5VY-2414P-00	E - 5	4C8-25381-00	E - 11	3JD-25917-00	E - 12
4C8-2113B-00	D - 6	4C8-21652-00	D - 9	4C8-23102-10	E - 2	5VY-2414R-00	E - 6	4XV-25383-00	E - 10	5SL-25917-00	E - 12
4C8-2113C-00	D - 6	5VY-21668-00	D - 13	4C8-23103-00	E - 2	4FM-24181-00	C - 6	4C8-25388-00	E - 10	4C8-25919-00	E - 9
4C8-2113D-00	D - 7	5VY-21669-00	D - 9	4C8-23103-10	E - 2	5VY-24181-00	E - 4	5VY-25389-00	E - 11	5SL-25919-00	E - 12
4C8-2116J-00	D - 5	4C8-21710-00-P0	D - 11	4C8-23110-00	E - 2	2C0-24182-00	D - 5	5MT-25398-00	E - 8	4C8-25919-10	E - 9
5VY-2117K-01	E - 7	4C8-21710-00-P1	D - 11	4C8-23111-00	E - 2	4C8-24182-00	E - 5		E - 10	5VY-25921-00	E - 12
4C8-2117M-00	D - 6	4C8-2171A-00-P0	E - 5	5VY-23118-00	E - 2	4C8-24183-00	E - 6	5MT-25398-10	E - 8	4SV-25924-00	E - 9
4C8-2117T-00	D - 8	4C8-2171A-00-P2	E - 5	4C8-23120-00	E - 3	5SL-24183-00	E - 4		E - 10	8CR-25924-00	E - 12
4C8-2117V-00-P0	F - 9	4C8-2171A-00-P5	E - 5	4C8-23136-00	E - 2	5VY-24183-00	E - 4	5MT-25398-20	E - 8	3GM-25925-00	E - 9
4C8-2117V-00-P1	F - 9	1FK-2171H-00	F - 7	4C8-23136-10	E - 2	5VY-24191-00	E - 4		E - 10	5SL-25926-00	E - 12
4C8-2117V-00-P2	F - 9	4C8-2172P-00	D - 11	4C8-23141-00	E - 2	5VY-24192-00	E - 4	5VY-25445-20	E - 10	5VY-25975-00	E - 14
4C8-2117W-00-P0	F - 9	5PW-21732-00	D - 9	4PU-23144-00	E - 2	4C8-24244-00	E - 6	4C8-2580T-00	E - 9	5VY-26121-00	E - 13
4C8-2117W-00-P1	F - 9	5VY-21732-00	D - 9	4PU-23145-01	E - 2	4C8-24245-00	E - 4	4C8-2580U-00	E - 9	5VY-26122-00	E - 13
4C8-2117W-00-P2	F - 9	4C8-21735-00	D - 9	5PW-23146-00	E - 2	5VY-24312-00	E - 5	5VY-2580W-11	E - 12	4C8-26240-00	E - 13
4C8-21183-00	D - 6	4C8-2173E-00	D - 11	3XJ-23147-L0	E - 2	4C8-24316-00	E - 5	4C8-2581T-00	E - 9	2C0-26241-00	E - 13
4C8-21190-00	D - 5	4C8-2173F-00	D - 11	4C8-23149-00	E - 2	68V-24376-00	C - 3	5SL-25827-00	E - 12	5PW-26246-00	E - 13
5VY-21268-00	D - 5	4C8-2173P-00	D - 11	4V4-23153-L0	E - 2	5JW-24486-00	E - 5	5SL-25827-10	E - 12	4C8-26280-00	F - 8
5VY-21269-00	D - 5	4C8-21746-00	D - 6	509-23158-L0	E - 2	4C8-24491-00	E - 4	5SL-25828-01	E - 12	5VY-26281-00	E - 13
4XV-21376-00	D - 8	4C8-21747-00	D - 11	4C8-23170-00	E - 2	5JJ-24602-00	E - 4	2D1-2582A-00	F - 4	3XW-26282-01	E - 13
4C8-2139X-00	D - 6	5TA-21749-00	F - 10	5UX-23181-00	E - 2	4C8-24710-00	E - 7	5SL-2582W-00	E - 12	4C8-26290-00	F - 8
4B1-21414-00	D - 5	4C8-2174X-00	D - 6	4C8-23340-00	E - 3	4C8-24710-10	E - 7	5SL-25838-00	E - 12	5VY-26292-11	D - 15
4B1-21424-00	D - 5	5PW-2174X-00	D - 11	3SP-23357-L0	E - 2	4C8-24711-00	E - 7	5VY-2583B-00	E - 9	4C8-26298-00	F - 8
4C8-2144G-00	F - 2	4C8-2174Y-00	D - 6	4C8-23377-00	D - 15	4C8-24711-10	E - 7	4C8-2583V-00	F – 4	4C8-26302-00	E - 13
4C8-21486-00	F - 3	2TK-21757-00	F - 10	5VY-23389-00	E - 13	5SL-24723-00	E - 7	5SL-25852-00	F – 4	5VS-26332-00	E - 14
4C8-21488-00	F - 3	4C8-2175P-00	G – 8	4XV-23415-01	D - 15	5VY-24729-00	E - 7	5VY-25852-00	E - 14	4C8-26335-00	E - 13
4C8-21495-00	D - 5	5VY-2176V-00	E - 7	4XV-23418-00	D - 15	4C8-24750-00	E - 7	5SL-25854-00	F – 4	5VY-26398-00	E - 13
5PW-21511-00-P1	D - 8	4C8-21773-00	D - 5	4XV-2341B-00	D - 15	4C8-24750-10	E - 7	5VY-25854-00	E - 14	4C8-27211-00	F – 4
5PW-21511-00-P6	D - 8	5PW-2177L-00	F - 6	4XV-23434-00	E - 13	4C8-24751-00	E - 7	5SL-25855-00	F – 4	5SL-27222-00	F - 4
5PW-21511-00-PB	D - 8		F - 9	4C8-23435-00	D - 15	4C8-24751-10	E - 7	5VY-25855-00	E - 14	5VY-27311-01	E - 15
4C8-2153E-00	F - 10	4C8-21816-00	B - 12	3FV-23462-00	D - 15	5VY-24780-01	E - 7	4BP-2585F-00	F – 4	5JJ-27315-00	E - 15
4C8-2153E-10	F - 10	26H-21828-00	B - 12	2H9-23469-00	E - 13	5VY-2478E-00	E - 7	3LN-2585G-00	F – 4	5JJ-27321-00	E - 15
4C8-2153E-20	F - 10	4C8-21871-00	B - 12	5PW-23472-00	E - 3	5VY-24792-00	E - 7	5VS-2585H-00	E - 14	4NX-27351-00	E - 15
2C0-21566-00	D - 13	2C0-21875-00	B - 12	5VY-23490-00	E - 13	4XV-25117-00	E - 8	5VS-25867-00	E - 14	5PW-27352-00	E - 15
4C8-21568-00	E - 6	4C8-21880-00	C - 6	5VY-23495-00	E - 13	4XV-25118-00	E - 8	5VS-2586F-00	E - 14	4C8-27406-00	D - 9
4C8-21611-00-P0	D - 8	4C8-21890-00	C - 6	4C8-23808-00	D - 15	5VY-25168-00-0X	E - 8	4C8-25872-00	E - 14	5VY-27410-00	E - 15
4C8-21611-00-P1	D - 8	4C8-22110-00	D - 12	5PW-2411J-01	E - 5	5VY-25168-00-98	E - 8	4C8-25874-00	F - 4	5VY-2741L-00	F - 2
4C8-21611-00-P2	D - 8	4C8-22127-00	D - 14	4C8-24121-00	D - 7	2C0-25181-00	E - 8	5VY-25875-00	E - 14	5VY-27424-00	C - 6
4C8-2161G-00	G – 4	4C8-22128-00	D - 12	4C8-24122-00	D - 7	4XV-25186-00	E - 8	5VY-25876-00	E - 14	5VY-2742L-00	F - 2
5VY-2161G-00	G – 4	5VY-22128-00	D - 12	4C8-24129-00	E - 5	5PW-25188-00	E - 8	4C8-2588F-00	F - 4	5JJ-27431-00	F - 2
4C8-21629-00	G – 4	4C8-22141-00	D - 13	4C8-24139-00	E - 5	5PW-25317-00	E - 10	2D1-25894-00	F - 4	4C8-27434-00	F - 4
2MG-21639-00	F - 11	4C8-22151-00	D - 12	5SL-2413B-00	E - 6	5VY-25338-00-0X	E - 10	5SL-25894-20	E - 14	5JJ-27437-01	F - 2
4C8-21639-00	D - 9	4C8-2217A-00	D - 12	4C8-2413Y-00	E - 4	5VY-25338-00-98	E - 10	4C8-25895-00	F - 4	5JJ-27441-00	F - 2

PART NO.	GRID NO.	PART NO.	GRID NO.	PART NO.	GRID NO.	PART NO.	GRID NO.	PART NO.	GRID NO.	PART NO.	GRID NO.
5VY-27442-01	E - 15	4C8-2838N-00-P1	F - 7	4C8-82122-00	D - 8	5LV-83951-00	G – 5	4C8-Y2410-00-01	E - 4	90110-05018	E - 13
4C8-27443-00	E - 15	4C8-2838N-00-P2	F - 7	4C8-8212B-00	D - 8	4C8-83969-00	G – 5	4C8-Y2808-00-P0	F - 10	90110-05030	E - 11
4C8-27445-00	E - 15	4C8-2838R-00-P0	F - 7	4C8-8212C-00	D – 8	4C8-83975-00	G – 5	4C8-Y2808-10-P1	F - 10	90110-05032	E - 13
4C8-27446-00	F - 2	4C8-2838R-00-P1	F - 7	133-82131-00	D - 8	4HM-83980-00	E - 14	4C8-Y2808-20-P2	F - 10	90110-05112	E - 4
5JJ-27461-00	E - 15	4C8-2838R-00-P2	F - 7	36Y-82151-00	G – 8	4C8-84196-00	G – 3	4C8-Y2809-00-P0	F - 10	90110-06106	B - 8
4C8-27463-00	G – 8	4C8-2838T-00	F - 7	5JJ-82151-00	G - 9	4C8-84303-00	G – 3	4C8-Y2809-10-P1	F - 10	90110-06110	C - 5
4C8-27490-00	F - 3	4C8-2838U-00	F - 7	5JJ-82151-10	G - 9	4C8-84303-10	G - 3	4C8-Y2809-20-P2	F - 10	90110-06112	C - 9
4C8-27498-00	D - 10	4C8-28391-00	F - 9	5JW-82151-10	G - 9	4C8-84303-20	G - 3	4C8-Y283U-00-P0	F - 9	90110-06161	B - 10
4C8-27499-00	D - 10	4C8-28391-10	F - 9	5JJ-82151-70	G - 9	4C8-84303-30	G - 3	4C8-Y283U-10-P1	F - 9		B - 13
4C8-2749A-00	F - 3	4C8-28391-20	F - 9	4C8-82171-00	G - 9	4C8-84312-00	G – 3	4C8-Y283U-20-P2	F - 9		C - 8
4C8-2749B-00	F - 3	4C8-28392-00	F - 10	4C8-82309-00	G - 6	4SV-84314-00	G - 3	4C8-Y283V-00-P0	F - 9		G - 6
4C8-2749D-00	F - 3	4C8-28392-10	F - 10	4C8-82310-00	G - 6	4SV-84347-00	G - 3	4C8-Y283V-10-P1	F - 9	90110-06164	C - 15
4C8-27813-00	F - 4	4C8-28392-20	F - 10	1C7-82380-00	G - 6	4SV-84350-00	G – 3	4C8-Y283V-20-P2	F - 9	90110-06167	B - 9
4C8-28100-00	D - 10	4C8-283B3-00	F - 9	2C0-82380-00	C - 3	4C8-84359-00	G - 3	4C8-Y2881-00	F - 6	90110-06168	B - 11
4C8-28217-00	F - 9	4C8-283B4-00	F - 10	4C8-82386-00	C - 3	4C8-84396-00	G – 3	4C8-YK241-00-P0	E - 4	90110-06173	B - 13
4C8-28219-00	F - 9	4C8-28415-00	F - 10	5SL-82511-08	G – 8	5GJ-84397-00	G - 3	4C8-YK241-00-P1	E - 4	90110-06174	B - 10
4C8-28229-00	F - 9	4C8-28416-00	F - 10	4C8-82530-00	G – 8	5SL-84397-00	G – 3	90101-08013	D - 12	90110-06175	B - 2
4C8-2832P-00	F - 6	4C8-28425-00	F - 9	3GB-82540-01	G - 6	4C8-84710-00	G – 4	90101-08662	E - 15		G - 7
4C8-28336-00	F - 6	4C8-28428-00	F - 6	4C8-8255P-00	G – 8	5PW-84717-00	G – 4	90105-05002	E - 5	90110-06176	C - 12
4C8-28345-00	F - 6	4C8-28429-00	F - 6	5PX-82566-51	G – 8	4HC-84744-00	G – 4	90105-06027	B - 2	90110-06181	E - 13
4C8-28346-00	F - 6	4C8-28435-00	F - 9	5PS-82576-01	G – 8	5VX-84745-01	G – 4	90105-06041	E - 14	90110-06182	B - 13
4C8-2834E-00	F - 7	4C8-2844E-00	F - 6	2C0-8258J-00	D - 6	5SL-84753-00	D - 7	90105-06065	B - 9		B - 14
4C8-2834F-00	F - 7	4C8-2846F-00	F - 6	4C8-82590-00	G - 9	3Y6-85130-02	G – 4	90105-06066	B - 9		C - 10
5VY-2834V-00	F - 7	4C8-2847F-00	F - 6	1UA-82591-00	G - 9	5VY-85720-00	G - 6	90105-06078	F - 13		D - 3
4C8-28356-00	F - 6	4C8-2847N-00	F - 9	3MA-82591-00	E - 14	8CC-85790-01	G - 6	90105-07006	B - 8	90110-06212	B - 2
4C8-2835G-00-P0	F - 6	4C8-2848F-00	F - 6	4XV-82910-15	G – 5	5VY-85820-10	G – 6	90105-08063	C - 6	90110-06233	E - 5
4C8-2835G-00-P1	F - 6	4C8-2848L-00	F - 10	4XV-82917-01	G – 5	4C8-85829-00	G - 6	90105-08101	C - 8	90110-06255	C - 9
4C8-2835G-00-P2	F - 6	4C8-2848M-00	F - 11	2C0-83310-00	F - 15	4C8-85850-00	B - 15	90105-10017	D - 13	90110-06258	E - 7
4C8-2836A-00	F - 11	4C8-2848P-00	F - 11	2C0-83311-00	F - 15	2C0-85885-00	C - 3	90105-10018	D - 14	90110-06276	C - 10
4KN-2836B-00	D - 11	2D1-81410-01	F - 13	2C0-83318-00	F - 15	8FP-85886-00	F - 6	90105-10021	D - 13	90110-06277	C - 10
4C8-2836E-00	F - 11	5VY-81450-00	F - 13	2C0-83320-00	F - 15	5VY-85896-00	G - 7	90105-10290	G – 6	90110-08068	C - 9
4C8-2836F-00	F - 11	5VY-81670-01	G - 6	2C0-83330-00	F - 15	4C8-8591A-00	G – 8	90105-14002	E - 8	90110-10005	D - 5
4C8-2836G-00	F - 11	2D1-81673-00	G - 6	2C0-8333A-00	F - 15	4C8-8592A-00	C - 6	90109-06014	C - 10	90110-10011	D - 13
4C8-2836K-00	F - 10	4C8-81801-00	F - 14	2C0-83340-00	F - 15	5VY-W0041-00	E - 14	90109-06015	C - 10	90111-05002	D - 7
4C8-2836L-00	F - 10	4C8-8183G-00	F - 14	2C0-8334A-00	F - 15	5VX-W0042-60	F – 4	90109-06016	C - 9		D - 13
4C8-2836M-00	F - 11	4C8-81846-00	F - 14	4C8-83350-00	G – 8	4C8-W0045-00	E - 9	90109-06031	C - 9	90111-05007	D - 11
4C8-28371-00	F - 7	4C8-81861-00	F - 14	4TH-83371-00	G – 8	5VX-W0046-00	E - 12	90109-06043	D - 7	90111-05011	D - 10
4C8-28372-00	F - 7	4C8-81890-00	F - 14	4C8-83500-00	G – 2	4C8-W0047-00	E - 9		D – 8	90111-05026	E - 14
5GM-28379-00	D - 9	1D0-81940-02	G – 8	4C8-83500-10	G – 2	5SL-W0047-00	E - 12	90109-06056	F - 11	90111-06003	E - 15
4C8-2837J-00	F - 10	5EA-81950-20	G - 9	4XV-83513-00	F - 6	1J3-W0048-00	E - 9	90109-06100	C - 8	90111-06019	D - 4
4C8-2837L-00	F - 7	5JJ-81950-20	G – 8	5PW-8352S-00	G – 2	1UY-W0048-00	E - 12	90109-065G4	D - 15		D - 12
4C8-2837M-00	F - 7	5VK-81950-30	G – 8	4C8-8353E-00	G – 2	5VY-W0048-00	E - 14	90109-066F0	B - 2	90111-06030	D - 8
4C8-2837N-00	F - 6	5EA-81952-00	G - 9	5VY-83572-01	G – 2	4C8-W0057-00	E - 9	90109-080G5	G – 8		F – 11
4C8-2837R-00	F - 6	5JJ-81952-00	G – 8	4XV-83755-02	G - 6	5VY-W0057-00	E - 12	90109-083E0	E - 15	90111-06038	C - 7
4C8-2837V-00	F - 7	1D7-81960-00	G - 9	4XV-83912-11	G – 5	5VY-W2470-00	E - 7	90109-085G6	E - 15		F - 4
4C8-2837W-00	F - 8	5VY-82100-00	G - 9	5JJ-83913-00	G – 5	5SL-W2587-00	E - 14	90109-10002	E - 15	90111-06041	D - 15
5PW-28386-00	F - 10	5SL-82113-00	G – 8	5SL-83922-10	E - 14	4C8-W8250-00	G – 8	90109-103A9	E - 15	90111-06043	D - 8
4C8-2838N-00-P0	F – 7	4C8-82116-00	G – 9	2C0-83945-00	G – 5	4C8-Y2171-00-P2	D – 11	90110-05014	E - 5	90111-06052	D - 9

PART NO.	GRID NO.	PART NO.	GRID NO.	PART NO.	GRID NO.	PART NO.	GRID NO.	PART NO.	GRID NO.	PART NO.	GRID NO.
90111-06064	F - 2	90183-05074	E - 5	90201–30016	D - 13	90387–06055	E - 4	90450-32001	B - 10	90480-11009	G - 4
90111-08021	C - 6	90183-05076	D - 8	90202-05187	G - 9	90387-06057	D - 13		B - 11	90480-12005	D - 13
90111-08038	F - 4		D - 11	90202-30235	D - 15		D - 15	90450-35001	B - 11	90480-12010	B - 10
90111-08058	C - 6		D - 12	90208-25002	C - 13	90387-06066	D - 12	90450-38040	B - 9	90480-12021	C - 6
90116-10023	C - 8		F - 3	90209-25011	C - 15	90387-06071	D - 9		B - 11	90480-12072	D - 8
90116-10032	C - 8		F - 6	90209-28008	C - 15	90387-06112	B - 10	90450-62002	B - 15	90480-12314	E - 5
90116-10485	E - 10	90183-050A0	D - 15	90214-10002	E - 15	90387-06188	C - 6	90461-08002	C - 9	90480-12596	F - 10
90119-05019	F - 5	90183-05M02	F - 9	90214-25003	C - 15	90387-06194	E - 5	90461-08003	E - 5	90480-12607	F - 2
90119-05193	D - 9	90183-06069	D - 6	90214-25004	C - 15	90387-061U9	E - 4	90462-08057	G - 6	90480-13010	B - 13
90119-05239	D - 9	90183-060A2	C - 6	90214-28002	D – 2	90387-062L2	C - 7	90464-06214	E - 13	90480-13014	C - 10
90119-06052	F - 12	90185-10009	E - 10	90214-29002	C - 15	90387-062X0	D - 12	90464-10008	D - 6	90480-14005	D - 5
90119-06228	G – 9	90185-20008	D - 13	90240-08084	E - 15	90387-063E6	D - 5	90464-11M24	B - 12	90480-15363	B – 11
90119-09003	C - 8	90185-24007	E – 11	90269-06001	F - 7	90387-064T3	F – 8	90464-13073	D - 9	90501-064L1	D - 3
90149-06043	E - 9	90201-047A2	G - 8	90269-06008	F - 6	90387-065J6	D - 8		G - 9	90501-12743	F - 2
90149-06064	C - 9	90201-05021	F - 14		F - 10		F - 10	90464–13077	F – 12	90501-240A0	C - 13
90149-06067	F - 13	90201-06071	B – 12		G – 3	90387–06681	B - 12		G – 9	90506-18008	E - 15
90149-06105	F – 11	90201-06074	B - 12	90269-06011	D - 11		F - 11	90464–15195	G - 3	90506–20193	F - 4
90149-06298	D - 12	90201-06079	B - 10	90269-06012	D - 7	90387-06697	F - 2		G - 9	90508-16041	C - 14
90149-06302	D - 13	00004 00005	C - 6	90269-06081	D - 6	90387-066Y6	E - 4	90464-16005	C - 3	90508-18135	E - 15
90149-08009	E – 12 D – 5	90201-06095	E - 4 C - 9		D - 9	90387-0700G	B - 11	90464-16006	D – 6 F – 6	90508-32020	D – 4 D – 9
90149-10039		90201-06431		00000 07007	G – 4 F – 7	90387-07717	D – 12 C – 7	90464-25160		90560-05N33	D – 9 D – 12
90149–10043 90153–06002	D – 5 B – 10	90201-06589 90201-06M31	C – 12 D – 5	90269–07007 90269–07076	F – 7 D – 8	90387–08020 90387–08021	C - 7 C - 6	90464–28003 90464–34002	C - 4 D - 8	90560-06244	D – 12 D – 15
90154-05012	E - 5	90201-08034	C - 7	90209-07070	D – 8 D – 11	90387-0804S	D - 4	90464-47002	G - 3	91312-04025	G – 8
90154-05012	E - 5 F - 7	90201-08057	D - 12	90269-07077	D = 11 D = 8	90387-0004S 90387-1012A	D = 4 D = 13	90464-51001	G – 6	91312-05012	G – 8 G – 3
90159-05011	G - 4	90201-080E2	E – 15	90282-03001	G - 6	90387-1012A 90387-1012B	D - 13 D - 12	90465-04020	D - 9	91312-06016	G - 3 C - 2
90159-05015	E - 6	90201-08103	F - 2	90338-06007	C - 6	90387-1013U	D - 13	90465-08053	G - 6	31012 00010	E – 4
90159-05035	B – 15	90201-081R9	E – 15	90338-06018	D – 8	90387-1211D	D - 4	90465-08054	G – 7	91312-06025	B – 14
90159-06026	C - 13	90201-08676	E - 13		D - 11	90387–25007	C - 15	90465-10098	G – 8	*****	E - 13
90159-06150	F - 2	90201-087G2	C - 6	90338-08008	D - 6	90387–25008	D - 2	90467-08003	B - 12	91312-06040	B - 9
90160-05006	F - 7	90201-08M09	E - 13	90338-08226	G - 6	90387-28003	C - 15	90467-08021	G - 6	91312-06090	E - 4
	G – 2	90201-10021	E - 10	90338-08236	D - 11	90387-28004	C - 15	90467-08075	B - 12	91312-08020	F - 2
90160-05007	F - 6	90201-10029	C - 14	90338-14007	D - 6	90387-31003	C - 15	90467-09006	E - 5	91312-08030	E - 13
90167-05080	D - 6	90201-10039	G - 6	90338-15004	D - 5	90401-10012	E - 9	90467-10M04	B - 12	91314-06014	C - 10
90170-06228	D - 4	90201-10050	B – 2	90338-17004	D - 6	90401-10172	E - 14	90467-11044	B – 11	91314-06035	F – 2
90170-28419	D - 15	90201-10054	C - 6	90338-23004	D – 5		F – 4	90467-11090	B – 11	91314-08030	D – 15
90176-06014	B – 11	90201-101J1	E - 15	90340-12003	C - 10	90401–20145	B - 14	90467-120A3	E - 14		E - 3
90176-06055	F - 8	90201-12575	D - 4	90340-14132	B – 14	90430-06014	B - 2		F – 4	91314-08040	E - 2
90176-10075	B - 2	90201–12790	G - 6	90340-18002	B – 2		B - 10	90467–14015	B - 15	91317–05010	E - 4
90179-05523	E - 5	90201-146F9	E - 15	90340-32004	C - 10	90430-06166	C - 8	90467-140A5	B - 15	91317–06012	E - 15
90179-06M28	C - 5	90201–20016	C - 12	90387-05003	G - 4	90430-08143	C - 10	90467–17128	C - 4	91317–06025	E - 13
90179-08410	C - 5	90201-20017	C - 12	90387-05017	D - 9	90430-10005	E - 14	90467-180A0	C - 4	91317-06030	B - 12
90179-10414	B – 2	90201-20026	D - 13	90387-05021	D – 8 G – 8	00400 10140	F – 4	90467–18172	C - 4	91380-06014	C – 11 F – 2
90179-10696	D – 5 D – 2	90201–22015	D – 2 D – 12	90387-05025	G – 8 D – 6	90430-10148	G – 6 G – 6	90467–200A0	B – 10 B – 11	91401–25015	F – 2 F – 4
90179-22019	D – 2 D – 15	90201–22019	D – 12 E – 11	90387–053Y7 90387–06023	D - 6 F - 2	90445-08028	G – 6 E – 15	90480-01333	B – 11 D – 6	91402–16012	F – 4 F – 4
90179–30691 90183–04039	D – 15 G – 8	90201-25020 90201-257H0	E – 11 D – 2	90387-06023 90387-0603J	F – 2 F – 3	90445–19002 90446–15386	E – 15 F – 4	90480-01333	D – 6 B – 15	91702–06018 91808–16023	F – 4 B – 2
90183-05024	G – 8 F – 3	90201–257H0 90201–281U8	D = 2 D = 15	90387-06040	F – 3 G – 9	90450-22017	F = 4 B = 12	90480-08264	E – 4	91808-30031	B – 2 B – 9
30100-03024	1 - 3	30201-20100	D = 15	50001=000 <del>1</del> 0	<u>u – 9</u>	50 <del>1</del> 50-22017	D - 12	50400-10042	L - 4	J 1000-00001	D = 3

PART NO.	GRID NO.	PART NO.	GRID NO.	PART NO.	GRID NO.	PART NO.	GRID NO.	PART NO.	GRID NO.	PART NO.	GRID NO.
92012-06012	F - 3	93306–20124	C - 9	95302-06700	F - 14	98907-05014	E - 5				
92012-06014	B - 12	93306-20230	C - 12	95302-08600	D - 12	99001-07600	C - 13				
92012-06016	D - 12	93306-20531	E - 10	95304-06700	D - 4	99002-10600	D - 4				
92014-06012	C - 5	93306-205A2	D - 2	95307-08700	F - 4	99009-10400	C - 14				
92014-06014	C - 9	93306-20652	C - 15	95602-05100	G – 4	99480-10018	C - 9				
92014-08016	C - 10	93306-27208	C - 15	95602-08200	E - 13	99530-08012	B - 14				
92017-05012	D - 10	93310-232R9	C - 14	95602-10200	D - 13	99530-10014	C - 8				
92017-05035	G – 8	93315-21570	C - 13		D - 14	99530-10114	B - 3				
92017-06025	E - 7	93315-31758	D - 12	95602-14200	D - 14		B - 4				
92902-05600	B - 15		D - 14	95604-06200	F - 2						
92902-06200	F - 4	93317-11096	C - 13	95604-08200	C - 7						
92907-05200	G – 4	93317-11295	D - 4	95607-05200	G - 4						
92907-08600	C - 13	93317-428U8	D - 12		G – 8						
92990-06200	C - 5	93317-43580	E - 10	95607-06200	B - 12						
93102-12106	D - 4	93317-52865	D - 12		G – 5						
93102-12372	B - 9	93399-99932	D - 15	95607-08200	F - 6						
93102-15212	C - 13	93399-99957	D - 15	95607-10200	E - 15						
93102-40330	D - 2	93420-61M07	E - 10	95612-08625	B - 2						
93106-28043	E - 8	93440-28184	C - 15	95707-06500	D - 8						
93106-40013	E - 10	93440-31187	C - 15	95802-06025	G - 9						
93109-17071	D - 12	93440-52009	D - 2	95807-06012	G – 8						
	D - 14	93440-62032	D - 2	95807-08030	E - 13						
93210-04092	C - 8	93450-18157	B - 5	95812-06050	C - 8						
93210-06667	B - 9	93501-04011	F - 2	95812-06060	C - 8						
	B - 13	93603-12007	B - 9	95812-06070	C - 8						
93210-09165	B - 13	93603-17070	B - 9	95812-08040	C - 6						
93210-14003	B - 13	93605-10108	C - 9	95812-08050	C - 8						
	C - 8	93607-44002	B - 8	95812-08060	C - 8						
93210-15566	B - 14	93610-20189	C - 9	95814-08030	C - 5						
93210-16325	C - 10	93900-00030	E - 8	95814-08045	C - 7						
93210-18397	C - 12		E - 10	95822-06016	D - 6						
93210-22298	B - 13	94580-25078	B - 13	95827-06030	B - 12						
93210-22382	C - 9	94582-10118	E - 11	97702-40010	F - 15						
93210-235A1	B - 10	94591-60124	B - 8	97702-50014	D - 9						
	B - 11	94682-05031	E - 11	97702-50016	F - 9						
93210-25711	F - 14	94701-00403	B - 2		G - 3						
93210-27194	C - 9	95022-06016	G - 6	97702-50514	G - 6						
93210-27370	B - 10	95022-06020	D - 4	97702-60520	G - 6						
93210-32172	C - 10		D - 5	97706-04012	G – 4						
93210-357A2	B - 9		E - 4	97707-50016	G – 4						
93210-47675	B - 9	95022-06030	E - 4	97707-50116	F - 6						
93210-49046	B - 11	95022-06040	F - 14	98502-05035	B - 15						
93210-57003	C - 10	95024-06012	B - 2	98502-06012	C - 3						
93305-20605	C - 15		D - 5	98507-04010	G - 5						
93306-00106	B - 9	95024-06025	B - 9	98507-05022	G - 5						
	D - 3	95024-10050	D - 5	98507-05025	G - 5						
93306-00304	C - 13	95027-06008	G – 8	98707-03016	G - 5						
93306-07208	E - 8	95027-06020	G – 5	98902-05020	B - 15						